# BISHOP MUSEUM OCCASIONAL PAPERS

RECORDS OF THE HAWAII BIOLOGICAL SURVEY FOR 2021

Neal L. Evenhuis, Editor





Cover: *Thaumastocoris peregrinus* Carpintero & Dellape (Heteroptera: Thaumastocoridae) - first record of the family in the Hawaiian Islands (see p. 21).

# RESEARCH PUBLICATIONS OF BISHOP MUSEUM

ISSN 0893-1348 (print) ISSN 2376-3191 (online) Copyright © by Bishop Museum Bishop Museum Press has been publishing scholarly books on the natural and cultural history of Hawai'i and the Pacific since 1892. The *Bishop Museum Occasional Papers* (eISSN 2376-3191) is a series of short papers describing original research in the natural and cultural sciences.

The Bishop Museum Press also publishes the *Bishop Museum Bulletin* series. It was begun in 1922 as a series of monographs presenting the results of research throughout the Pacific in many scientific fields. In 1987, the *Bulletin* series was separated into the Museum's five current monographic series, issued irregularly and, since 2017, electronically:

Bishop Museum Bulletins in Anthropology	(eISSN 2376-3132)
Bishop Museum Bulletins in Botany	(eISSN 2376-3078)
Bishop Museum Bulletins in Entomology	(eISSN 2376-3124)
Bishop Museum Bulletins in Zoology	(eISSN 2376-3213)
Bishop Museum Bulletins in Cultural and	
Environmental Studies	(eISSN 2376-3159)

To subscribe to any of the above series, or to purchase individual publications, please write to: Bishop Museum Press, 1525 Bernice Street, Honolulu, Hawai'i 96817-2704, USA. Phone: (808) 848-4135. Email: press@bishopmuseum.org.

All articles herrein are © the Author(s) and are open access distributed under the terms of the Creative Commons Attribution License 4.0 (CC-BY-NC-SA 4.0), which permits the copying, distribution and transmission of the work as long as the original source is cited.



# BERNICE PAUAHI BISHOP MUSEUM

The State Museum of Natural and Cultural History 1525 Bernice Street Honolulu, Hawai'i 96817-2704, USA

# RECORDS OF THE HAWAII BIOLOGICAL SURVEY FOR 2021

#### **Editor's Preface**

I am pleased to present the annual compilation of *Records of the Hawaii Biological Survey*; this year for the year 2021. The Hawaii Biological Survey, established by the Hawaii State Legislature in 1992 as a program of Bishop Museum, is an ongoing natural history inventory of the Hawaiian Archipelago. It was created to locate, identify, and evaluate all native and nonnative species of flora and fauna within the state; and by State Law to maintain the reference collections of that flora and fauna for a wide range of uses. In coordination with related activities in other federal, state, and private agencies, the Hawaii Biological Survey gathers, analyzes, and disseminates biological information necessary for the wise stewardship of Hawai'i's biological resources.

An intensive and coordinated effort has been made by the Hawaii Biological Survey to make our products, including many of the databases supporting the papers published here, available to the widest user-community possible through our web server. Products currently available include taxonomic authority files (species checklists for terrestrial arthropods, flowering plants, nonmarine snails, marine invertebrates, fossil taxa, and vertebrates), bibliographic databases (vascular plants, nonmarine snails, and insects), specimen databases (fungi, fish, invertebrates, portions of the insect collection) and type specimens (entomology; botany—including algae and fungi; and vertebrates), collections data (lists of holdings for select groups of flies as well as Cicadellidae and Pentatomidae), detailed information and/or images on endangered, threatened, and extinct plants and animals; as well as our staff publication lists. Additional reference databases include: the list of insect and spider collections of the world (based on Arnett, Samuelson & Nishida, 1993, 'Insect and spider collections of the world') with links to institutional web sites; and an authority file with full names and vital dates of more than 6,700 authors who have described new taxa of flies (Diptera).

The Records for 2021 includes descriptions of four endemic new species, 12 new state records of alien species, 39 new island records of alien species; and. most significantly, three rediscoveries of plant species thought to be extinct in he wild.

Our Primary Web Products: Hawaii Biological Survey Home Page http://hbs.bishopmuseum.org/

Natural Sciences Databases http://nsdb.bishopmuseum.org/

Hawaii Endangered and Threatened Species Web Site http://hbs.bishopmuseum.org/endangered/

Insect and Spider Collections of the World Web Site http://hbs.bishopmuseum.org/codens/

Hawaii Biological Survey's "Good Guys/Bad Guys" website http://hbs.bishopmuseum.org/good-bad/

World Diptera taxonomist list http://hbs.bishopmuseum.org/dipterists/

Many of the new records reported here resulted from curatorial projects and field surveys funded by the National Science Foundation, the U.S. Navy, the U.S. Geological Survey, the U.S. Fish & Wildlife Service, the Hawaii Department of Transportation, and the Hawaii Department of Land and Natural Resources; they are thanked for their support and partnership of the Hawaii Biological Survey over the years.

We encourage authors with new information concerning flora or fauna occurring in the Hawaiian Islands to submit their data to the editor for consideration for publication in the Records. Submission and format of papers must follow format of recent papers. Information on submission of manuscripts and guidelines for contributors may be obtained at: http://hbs.bishopmuseum.org/guidelines.pdf ——*N.L. Evenhuis, editor* 

Records of the Hawaii Biological Survey for 2021. Edited by Neal L. Evenhuis. *Bishop Museum Occasional Papers* 142: 3–9 (2021)

lsid: zoobank.org:pub:0B761ABD-F800-4140-930C-5ED1CB493425

# Two new species of the endemic Hawaiian predaceous fungus gnats *Tylparua* Edwards from the Wai'anae Mountains, O'ahu, Hawai'i (Diptera: Keroplatidae)<sup>1</sup>

NEAL L. EVENHUIS

Hawaii Biological Survey, Bernice Pauahi Bishop Museum, 1525 Bernice Street, Honolulu, Hawai'i 96817, USA; email: neale@bishopmuseum.org

Abstract. Two new species of *Tylparua* Edwards from the Wai'anae Mountains of O'ahu: *Tylparua kolekole*, **n**. **sp**., and *T. vulgaris*, **n**. **sp**. are described and illustrated.

#### INTRODUCTION

Keroplatids in Hawai'i have been little studied but studies by me underway appear to show they possess a high diversity. Hardy (1960) was the last to revise the family in Hawai'i (in Mycetophilidae). Evenhuis (2006) described a second species of *Trigemma* Hardy, and Evenhuis (2019) recorded the first introduced species, *Apyrtula sastrei* Matile.

Two new species from O'ahu are described here to allow their analysis in a more detailed review of the genus *Tylparua* in the Hawaiian Islands.

#### MATERIAL AND METHODS

Specimens studied derive from and/or are deposited in the the following (abbreviations follow Evenhuis 2021): Bernice P. Bishop Museum, Honolulu, Hawai'i, USA (BPBM); Canadian National Collection of Arthropods, Ottawa, Ontario, Canada (CNCI); Hawaii State Department of Agriculture, Honolulu, Hawai'i, USA (HDOA); Hawaii Sugar Planters' Association (HSPA; now at HDOA); and the University of Hawai'i Insect Collection, University of Hawai'i at Manoa, Honolulu, Hawai'i, USA (UHIM).


Morphological terminology follows Cumming & Wood (2017), and Blagoderov & Ševčik (2017) for wing venation terminology. Confocal photographic images were accomplished by obtaining a series of stacked images using a Leica M165C stereo dissecting scope via the Leica Microsystems LASX 3.04 Multifocus software and using Zerene Stacker<sup>®</sup> stacked focusing software (v. 1.04) (Zerene Systems, LLC, Richmond, Washington, USA) to align and stack-focus each final image.

#### TAXONOMY

*Tylparua kolekole* Evenhuis, **new species** (Figs. 1, 3, 5, 7, 9, 11) lsid:zoobank.org:act:2DCD024F-3C9C-4A0A-B5F6-A3F888BAF2F2

**Diagnosis**. Most similar to *Tylparua fuscocostata* (Grimshaw) in having infuscation along the costa and males with antennal flagellomeres II–XIII as long as wide; but it can be separated from it by yellow and black-patterned mesonotum (almost all black in *T. fuscocostata*); the scutellum with yellow along the posterior margin (scutellum all black in *T. fus*-

<sup>1.</sup> Contribution 2021-007 to the Hawaii Biological Survey.



Figs. 1-2. Tylparua, male lateral habituses. 1. Tylparua kolekole, n. sp. 2. T. vulgaris, n. sp.

*cocostata*); the yellow hind coxae (black in *T. fuscocostata*), distinctly patterned abdomen with yellow on posterior half of each tergite I–V (black in *T. fuscocostata*), and the mediotergite extensively yellow laterally (brown to black in *T. fuscocostata*).

**Description**. Male (Fig. 1). Lengths: Body: 5.8–6.2 mm; wing; 4.0–4.2 mm. *Head*. Occiput brown. Two ocelli. Ocellar callus black. Frons brown. Antennae (Fig. 3): scape and pedicel yellow. Flagellum: segment 1 longer than wide; segments 2–14 squarish, each successive segment reduced in width apically as antennae slightly tapers to segment 14 ellipsoid with rounded apex. Flagellomeres brown except flagellomere 1 yellow at basal 1/3. Face and palpi yellow.

*Thorax.* Mesonotum and scutellum subshining yellow with dark brown on posterior and lateral margins of mesonotum making a U-shaped pattern when viewed dorsally (Fig. 5), with scattered black setulae dorsally, longest laterally. Pleurae predominantly yellowish white, laterotergite contrastingly brown. Mediotergite (cf. Fig. 5) yellowish white with brownish medial stripe, without minute apical setae. Halter stem yellow, knob black with minute black setae dorsally.


*Legs.* Coxae and fore femur yellow, mid and hind femora with pale brownish color on basoventral 1/4; tibiae yellow, yellowish brown only at extreme apex; tibial setae in rows; tibial spurs 1:2:2; hind tibia with spurs of unequal length (Fig. 7); tarsi all black. Claws minute.

*Wing* (Fig. 9). Grayish hyaline with infuscation along most of costa to tip of wing and in cell r1; apical 1/5 slightly infuscated; vein CuP darkly sclerotized, extending to level of  $M_4$  base.

*Abdomen.* Generally patterned yellow and black with tergites I–VI black basally and yellow posteriorly. Sternites with same pattern as tergites.

*Hypopygium*. Genitalia not dissected. Epandrium (Fig. 11) dark brown, yellow basally, with distinctly cleft apical margin.

Female. Unknown.



Figs 3-4. Tylparua, heads and thoraces, lateral view. 3. T. kolekole, n. sp. 4. T. vulgaris, n. sp.

**Material Examined**. *Holotype* ♂ from HAWAIIAN ISLANDS: **O'ahu**: Kolekole Pass, 1,725 ft [ca. 525 m], 5 Jun 1967, J.R. Vockeroth (CNCI). *Paratype*: 1♂, same data as holotype except, 8 May 1967 (CNCI). Holotype in CNCI; paratype in BPBM.

**Remarks**. Although the genitalia were not dissected, they will be as part of a larger study when more material is available. The fact that somal colors and patterns and epandrial shape and coloration has shown to be consistent within species in the genus allows for this species to be confidentally separated from the congeners.

**Etymology**. The specific name refers to the type locality of Kolekole Pass on O'ahu. The specific name is treated as a noun in apposition.

*Tylparua vulgaris* Evenhuis, **new species** (Figs. 2, 4, 6, 8, 10, 12, 13) lsid:zoobank.org.act:BA9216B9-E588-49D4-876C-2635690C59A8

**Diagnosis**. Separated from other species in the genus by having the combination of infuscation in the apical one-fourth of the wing and vein  $M_4$  effaced basally (Fig. 10) (no other species with an apically infuscated wing are known with an effaced base of  $M_4$ ). Using Hardy's (1960) key, *T. vulgaris* runs to *T. insularis* (Grimshaw). It can be separated from it by the effaced  $M_4$  basally (not effaced in *T. insularis*), and male genitalic characters (cf. Figs. 13–14): the densely setose gonocoxa apically (gonocoxa uniformly setose in *T. insularis*) and the single subapical setae on the gonostylus (multiple subapical setae in *T. insularis*).

**Description**. Male (Fig. 2). Lengths: Body: 2.5–2.8 mm; wing; 2.8–3.0 mm. *Head*. Occiput dark brown to black. Two ocelli. Ocellar callus black. Frons brown. Antennae:




Fig. 5-6. Tylparua, thoraces, dorsal view. 5. T. kolekole, n. sp. 6. T. vulgaris, n. sp.

scape and pedicel yellowish brown. Flagellum: segments 2 times longer than wide; segments 2–13 squarish, each successive segment reduced in width apically as antennae slightly tapers to segment 14 ellipsoid with rounded apex. Flagellomeres brownish black except flagellomere 1 yellow at extreme base. Face brown, palpi brown.

*Thorax*. Mesonotum (Fig. 6) and scutellum subshining brown, humeri yellowish brown, with scattered black setulae dorsally, longest laterally. Pleurae (Fig. 4) brown, propleuron with patch of small fine black hairs, otherwise pleura bare. Mediotergite brown, with minute setulae apically (Fig. 4). Halter stem white, knob white with tan dorsal margin.

*Legs.* Coxae whitish yellow, yellowish brown apically on hind coxa; femora and tibiae yellow; tibial setae in rows; tibial spurs 1:2:2; hind tibia with spurs of subequal length (Fig. 8), hind basitarsus subequal in length to hind tibia; tarsi black. Claws minute.

*Wing* (Fig. 10). Grayish hyaline with densely distributed microtrichiae, infuscated slightly darker grayish on apical one-fourth; Tip of vein Sc effaced, ending in C before origin of Rs. C ending halfway between  $R_{4+5}$  and  $M_1$ ; vein bm-m weak to effaced;  $M_4$  effaced basally; CuP rudimentary; CuA not reaching wing margin.

*Abdomen.* Tergite I all black; tergites II–IV black basally, yellowish white apically; Tergite V with a thin yellow band posteriorly; Tergite VI all black; tergites with scattered black hairs; sternites II–V predominantly yellow with dark brown basally; sternite VI predominantly black with yellow apically.

*Hypopygium* (Figs. 12–13). Pale yellowish brown. Epandrium (Fig. 12) longer than gonocoxites, subconical. Gonocoxites (Fig. 13) broad, subrectangular, tapering toward apex, densely long setose apicolaterally. Gonostyle (Fig. 13) hook-shaped, tapered to a point and sclerotized apically, with single subapical seta, short haired laterally.

Female. As in male except female tibial spurs shorter than in male.



Figs. 7-8. Tylparua, hind tibiae showing tibial spurs. 7. T. kolekole, n. sp. 8. T. vulgaris, n. sp.

**Material Examined**. *Holotype*  $\Im$  (BPBMENT000016665) and 5 $\Im$ , 1 $\wp$  paratypes from HAWAIIAN ISLANDS: **O'ahu**: Lualualei Naval Magazine, Halona Valley, 1,280 ft [390 m], 21.42611°N, 158.10304°W, 10–13 Sep 2019, N.L. Evenhuis, yellow pan traps. *Other paratypes*: **O'ahu**: 15 $\Im$ , topotypic, 10–12 Jul 2019, 23 $\Im$ , 6 $\wp$ , same data, 23–26 Jul 2019, yellow pan traps (BPBM); 1 $\Im$ , 2 $\wp$ , Lualualei Naval Magazine, Halona Valley, Pohakea Spring, 21°26.0'N, 158°05.8'W, 1475ft. [ca. 450 m], 24 Apr–16 May 1996, D.J. Preston, F.G. Howarth, Malaise trap (BPBM); 1 $\Im$ , Round Top, 1,100 ft. [335 m], 17–20 Nov 2020, black pan trap, W.D. Perreira, D.A. Yee (BPBM); 1 $\Im$ , Round Top, 1,100 ft. [335 m], 17–20 Nov 2020, black pan trap, W.D. Perreira, D.A. Yee (BPBM); 1 $\Im$ , 1 $\wp$ , Mt. Tantalus, 1,800 ft. [ca. 549 m], 17, 27 Nov 1966, J.R. Vockeroth (CNCI). Holotype in BPBM. Paratypes in BPBM, CNCI, HDOA, and UHIM. Non-types. HAWAIIAN ISLANDS. **Lāna'i**: 1 $\Im$ , 1 $\wp$ , Lanaihale, 914 m, W.C. Gagné (BPBM); 1 $\Im$ , Lāna'i Mountains, 17 Feb 1965, N.L.H. Krauss (BPBM).

**Remarks**. The specimens collected at the type locality and environs over the years had been misidentified in reports as *Tyl. hawaiiensis* based on the apical infuscation of the wing (true *hawaiiensis* does not have vein  $M_4$  effaced basally). Specimens of Hawaiian keroplatids are rarely collected and usually only as singletons or a few at a time, so it is highly unusual that dozens of specimens would be collected from one locality over a period of a few months (and only three collecting events). The only other species of keroplatid with such large numbers from one locality is *Tyl. cratericola* (Hardy) from Paliku in Haleakalā Crater on Maui. It could be that the use of pan traps allowed more specimens to be collected, but collecting with pan traps in previous years at the same locality did not produce any results; and it is noteworthy that no specimens were collected in the Malaise trap that was set up a few meters away from the pan traps. As can be seen, the vast major-



Figs. 9-10. Tylparua, wings. 9. T. kolekole, n. sp. 10. T. vulgaris, n. sp.

ity of those collected using yellow pans were males, which may indicate that males were swarming. The same male-predominant collecting results is seen in the material of *Tyl. cratericola*. Searching at the type locality was conducted to determine where the immatures might be (but without luck) including creating a dark moist area under a rock in hopes it would be seen as a possible site for females to oviposit and immatures to breed. It became inhabited instead by a spider.

Since all the other specimens from this species are known only from O'ahu, the specimens from Lāna'i that key to this species are not considered part of the type series as they differ slightly in coloration of the pleura and epandrium. Dissection of male genitalia of the Lāna'i specimen was not conducted due to the paucity of material. Further study of additional specimens is needed to better ascertain their position.

**Etymology**. The specific name derives from the Latin *vulgaris* [= common, commonplace]; referring to the relative commonness of adults on the island of O'ahu.

#### ACKNOWLEDGMENTS

Thanks to Dan Rubinoff (UHIM) for providing access to the UHIM material; Owen Lonsdale kindly loaned specimens from CNCI for study. Janis Matsunaga graciously



Figs. 11–14. *Tylparua*, male genitalia. 11. *T. kolekole*, epandrium. 12. *T. vulgaris*, epandrium. 13. *T. vulgaris*, gonocoxa and gonostylus, ventral view. 14. *T. insularis* gonocoxa and gonostylus, ventral view.

allowed examination of specimens from HSPA currently housed in HDOA and transfer of type material to BPBM. William Perreira kindly donated specimens he collected. Scott Fitzgerald reviewed the manuscript and his suggestions helped improve it.

#### REFERENCES

- Blagoderov, V. & Ševčik, J. 2017. Keroplatidae (predaceous fungus gnats), pp. 505–525.
   *In*: Kirk-Spriggs, A.H. & Sinclair, B.J. (eds.), *Manual of Afrotropical Diptera*. Vol.
   1. Introductory chapters and keys to Diptera. Suricata 4. South African National Biodiversity Institute, Pretoria.
- Cumming, J.M. & Wood, D.M. 2017. Adult morphology and terminology, pp. 89–133.
   *In:* Kirk-Spriggs, A.H. & Sinclair, B.J. (eds.), *Manual of Afrotropical Diptera*. Vol.
   1. Introductory chapters and keys to Diptera. Suricata 4. South African National Biodiversity Institute, Pretoria.
- Evenhuis, N.L. 2006. A new species of the Hawaiian endemic predaceous fungus gnat genus *Trigemma* Hardy (Diptera: Keroplatidae). *Bishop Museum Occasional Papers* 87: 63–66.
- Evenhuis, N.L. 2019. New records of Sciaroidea (Diptera: Mycetophilidae, Keroplatidae) from the Hawaiian Islands. *In:* Evenhuis, N.L. (ed.), Records of the Hawaii Biological Survey for 2019. *Bishop Museum Occasional Papers* 129: 33–36.
- **Evenhuis**, N.L. 2021. Insect and spider collections of the world website. Available at: http://hbs.bishopmuseum.org/codens/ (Last accessed 14 October 2021).
- Hardy, D.E. 1960. Diptera: Nematocera-Brachycera. Insects of Hawaii 10, ix + 368 pp.

Records of the Hawaii Biological Survey for 2021. Edited by Neal L. Evenhuis. *Bishop Museum Occasional Papers* 142: 11-19 (2021)

lsid: zoobank.org:pub:25263046-E13F-4B4F-B3A4-9B63B5F3B4A8

## New species of *Bemlos* Shoemaker (Amphipoda, Senticaudata, Aoridae) from the Hawaiian Islands and Madagascar<sup>1</sup>

KEN LONGENECKER

Hawaii Biological Survey, Bishop Museum 1525 Bernice Street, Honolulu, Hawai'i 96817, USA; email: klongenecker@bishopmuseum.org

ALAN MYERS

School of Biological, Earth and Environmental Sciences, University College Cork, Cork Enterprise Centre, Distillery Fields, North Mall, Cork, Ireland; email: bavayia@gmail.com

Abstract. A new species of aorid amphipod *Bemlos kaholaloa* sp. nov. is described from Hawai'i. It was collected from an autonomous reef monitoring structure deployed near Honolulu Harbor, O'ahu. The new species is compared with two sibling species, one from Micronesia and the other, also given new species status, from the Indian Ocean.

#### **INTRODUCTION**

During a study in 2018 of aquatic invasive species, by the State of Hawai'i's Division of Aquatic Resources, a previously undescribed species of aorid amphipod was discovered at Māmala Bay in Oahu. It appeared to be closely allied to *Bemlos tridens* (Schellenberg) from Micronesia but differed from it in several important character states. Furthermore, material described from Madagascar by Ledoyer (1983) and attributed to *B. tridens* (Schellenberg) is found here to represent a third species in the *B. tridens* complex of species. The two new species, *Bemlos kaholaloa* **sp. nov**. (Hawai'i) and *B. ledoyeri* **sp. nov**. (Madagascar) are formally described and figured and compared with *B. tridens* (Schellenberg).

#### MATERIALS AND METHODS

Autonomous reef monitoring structures (ARMS) were used to monitor waters near state harbors for aquatic invasive species. ARMS are standardized structures designed to sample understudied marine cryptofauna passively (Global ARMS Program, 2017).

A modified ARMS, consisting of four plates rather than the standard nine, was deployed 10 July 2018 on a coral reef outside (southwest of the mouth of) Honolulu Harbor on the island of O'ahu, Hawai'i and retrieved approximately 34 months later. All crustaceans retained on a 2-mm sieve were fixed in formalin and preserved in alcohol. These were received on 10 September 2021. Unrecognized specimens were dissected following the procedure outlined in Barnard (1971). Body parts were mounted on glass slides, either temporarily in water or permanently with Permount mounting medium and observed on a Richter Optica UXID compound microscope outfitted with a 5 mega pixel camera. Type material is deposited at Bernice P. Bishop Museum, Honolulu (BPBM) and the Muséum National d'Histoire Naturelle, Paris (MNHN).

Abbreviations used in figures: G1, 2 = gnathopod 1, 2; Hd = head; L = labium; Md = mandible; Mx 2 = maxilla 2; U1, 2, 3 = uropods 1, 2, 3; SP = sternal processes; T = telson.

<sup>1.</sup> Contribution 2021-008 to the Hawaii Biological Survey.




Fig. 1. Bemlos kaholaloa sp. nov. male, 4.5 mm, Māmala Bay, O'ahu, Hawai'i.

#### SYSTEMATICS

Order AMPHIPODA Latreille, 1816 Suborder SENTICAUDATA Lowry & Myers, 2013 Infraorder COROPHIIDA Leach, 1814 Superfamily AOROIDEA Stebbing, 1899 Family AORIDAE Stebbing, 1899

> *Bemlos kaholaloa* sp. nov. (Figs. 1–2) lsid:zoobank.org:act:F7378097-3F99-4186-A859-9518F8D521AE

**Type materia**l. Holotype ♂, 4.5 mm, Māmala Bay, Oʻahu (21.29575°N, 157.873097°W), 4.27 m, 13 May 2021, BPBM S18774.

Type locality. Māmala Bay, Oʻahu .

**Etymology**. From the Hawaiian place name of the reef from which the species was collected.

**Description** (based on male 4.5 mm).

**Head**. Lateral cephalic lobes obtuse, eye of medium size. *Antenna 1* about two thirds body length; peduncular articles in the ratio (basi-distal) 14:18:5; flagellum subequal to peduncle; accessory flagellum with 4 articles. *Antenna 2* about 80% the length of antenna 1; peduncular articles 4 and 5 equal in length; flagellum slightly longer than peduncular article 5, with 7 articles. *Maxilla 2* outer and inner plates subequal; inner plate with oblique setal row; *Mandible* palp article ratios (basi-distal) approximately 3:6:9; *Labium* mandibular projections acute.

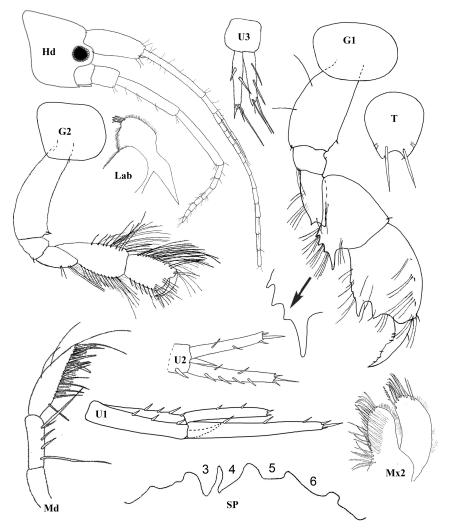


Fig. 2. Bemlos kaholaloa sp. nov. male, 4.5 mm, Māmala Bay, O'ahu, Hawai'i.

**Pereon**. *Color* (in alcohol): eyes dark; dark bands extend laterally on the dorsum of pereonites 2, 3, 5, 6, 7 and pleonites 1, 2; those on pereonites 2 and 5 widest. *Segments* with sternal spines, on segment 3 long, weakly acute and straight, on segment 4 very acute, produced forward, on segment 5 blunt. *Gnathopod 1* basis very stout, about twice as long as broad, anterior margin straight; merus with small posterodistal spine; carpus as broad as long, posterior margin produced into 4 spines, the most anterior one the longest, very acute, the second-most anterior blunt, the posterior third and fourth small, acute; pro-

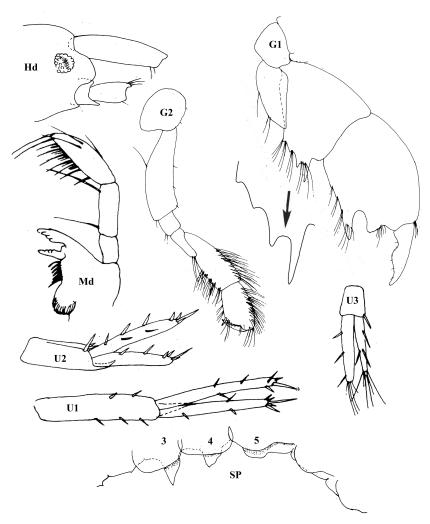


Fig. 3. Bemlos ledoyeri sp. nov. male, 5.0 mm, Grand Réciif de Tuléar, Madagascar (after Ledoyer, 1983 as Bemlos tridens).

podus longer than carpus, palm with deep distal excavation resulting in long slender defining spine; dactylus elongate, almost straight, posterior margin with shallow excavation, overlapping palm. *Gnathopod 2* coxa subround; basis elongate slender, anterior margin weakly concave, posterior margin convex; carpus elongate, twice as long as broad, anterodistal margin clothed in dense, long setae, posterodistal margin with long setae; propodus about two-thirds length of carpus, palm evenly convex, defined by a small robust seta; dactylus curved, slightly overlapping palm. *Pereopods* unknown.

**Pleon**. Uropod 1 peduncle subequal with rami, with stout interramal spine about one third length of peduncle; endopodite much shorter than exopodite (perhaps regenerated). Uropod 2 peduncle about three-quarters length of rami, with stout interramal spine almost half length of peduncle; endopodite longer than exopodite. Uropod 3 peduncle scarcely longer than broad; rami moderately long, less than two times length of peduncle; endopodite shorter than exopodite; both rami with long slender apical setae and marginal robust setae. Telson with a single seta on each dorsolateral crest.

Habitat. Natural habitat unknown.

Distribution. Hawaiian endemic.

**Remarks**. *Bemlos kaholaloa* **sp**. **nov**. differs from *B. tridens* in the structure of the male sternal processes, of the male gnathopod 1 and of the uropods. In the male segment 3 of *Bemlos kaholaloa* **sp**. **nov**, there is a stout triangular sternal process. In *B. tridens* this process is slender, curved forwards and acute. Segment 4 of *Bemlos kaholaloa* **sp**. **nov**. bears a forward directed acute sternal process, but this process is broad and truncated in *B. tridens*. Segment 5 bears a low flat-topped hump in *Bemlos kaholaloa* **sp**. **nov**., but a tall, truncated plate in *B. tridens*. In the male gnathopod 1 the propodus is longer than the carpus in *Bemlos kaholaloa* **sp**. **nov**., but carpus and propodus are subequal in *B. tridens*. The posterior margin of the carpus of *Bemlos kaholaloa* **sp**. **nov**. bears a long, slender posterodistal spine followed by 3 much shorter marginal spines. *B. tridens* has 3 identical shaped spines in disto-proximal graded sizes. In gnathopod 2, the basis and carpus are much less elongate and slender in *B. kaholaloa* **sp**. **nov**. than they are in either *B. tridens* or *B. ledoyeri*. The rami of uropod 3 in *Bemlos kaholaloa* **sp**. **nov**. are less than twice the length of the peduncle and very long and slender in both *B. tridens* and *B. ledoyeri* **sp. nov**.

*Bemlos kaholaloa* **sp. nov.** differs from *B. ledoyeri* in the long and acutely terminating article 3 of the mandibular palp (short and obtuse in *B. ledoyeri*), in the presence of a spine on the posterodistal margin of the merus (absent in *B. ledoyeri*), in the long acute process on sternite 4 of the male (short and triangular in *B. ledoyeri*) and in the shorter rami of uropod 3 (long in *B. ledoyeri*).

Bemlos ledoyeri sp. nov. (Fig. 3) lsid:zoobank.org:pub:25263046-E13F-4B4F-B3A4-9B63B5F3B4A8

Microdeutopus tridens: Ledoyer, 1978: 255. Ledoyer 1979: 43, fig. 22; 1983: 302, fig. 112. (misidentification).

**Type materia**l. Holotype ♂, 4.5 mm, pente externe du Grand Réciif de Tuléar, 15 m depth. 3 slides. MNHN-IU-2008-22898 (= MNHN-Am3491) 1 M St 6-11-2 M. Peyrot-Clausade coll; MNHN-IU-2008-22898 (= MNHN-Am3491) 1 juv ? Cn 1-2 St 6-11-10 M. Peyrot-Clausade coll; MNHN-IU-2008-22898 (= MNHN-Am3491) 1 M Gn1 scu it St 6-11-4 M. Peyrot-Clausade coll.

Type locality. Tuléar Madagascar.

**Etymology**. Named for Michel Ledoyer in acknowledgement of his epic work on the amphipods of Madagascar.

**Description** (based on male 5.0 mm).

**Head**. Lateral cephalic lobes obtuse, eye of medium size. *Antenna* unknown. *Mandible* palp article ratios (basi-distal) approximately 3:6:10 *Labium* mandibular projections acute.

**Percon**. Segments with sternal spines, on segment 3 long, acute and straight on segment 4 acute and irregular, on segment 5 weak. Gnathopod 1 coxa unproduced, subquadrangular; basis very stout, about twice as long as broad, anterior margin straight; merus lacking a posterodistal spine; carpus as broad as long, posterior margin produced into 4 spines, the most anterior one slender and the longest, the second most anterior of similar shape but shorter, the posterior 2 spines very small; propodus longer than carpus, palm with deep distal excavation resulting in long slender defining spine; dactylus stout and relatively straight, the posterior margin sinuous, medially swollen, fitting palm. Gnathopod 2 coxa subround; basis elongate slender, anterior margin strongly concave, posterior margin strongly convex; carpus elongate, three times as long as broad, anterodistal and posterodistal margins clothed in dense setae; propodus about two-thirds length of carpus, palm evenly convex, defined by a small robust seta; dactylus curved, slightly overlapping palm. *Percopods* unknown.

**Pleon**. *Epimera* rounded. *Uropod 1* peduncle and rami subequal in length, with stout interramal spine about one third length of peduncle; rami subequal in length. *Uropod 2* peduncle equal in length to exopodite and with stout interramal spine almost half length of peduncle; endopodite longer than exopodite. Uropod 3 peduncle a little longer than broad; rami more than two times length of peduncle, very long and slender, endopodite shorter than exopodite; both rami with very long slender apical setae, endopodite and exopodite with marginal robust setae. *Telson* with a single long seta on each dorsolateral crest.

**Habitat**. Found to a depth of 15 meters on reef slopes in "very degraded" *Acropora* and *Acropora* with concretions.

**Distribution**. Indian Ocean: Toliara (Tuléar), Republic of Madagascar (Ledoyer 1979, 1983) and Republic of Mauritius (Ledoyer 1978).

**Remarks**. *Bemlos ledoyeri* differs from *B. tridens* in the structure of the sternal spines in the male. In *B. ledoyeri*, the spine on segment 3 is anteriorly straight whereas in *B. tridens* it is weakly concave, in *B. ledoyeri* the spine on segment 4 is short, and triangular whereas in *B. tridens* it is long and truncated and the spine on segment 5 in *B. ledoyeri* is a weak hump but a strong rectangular plate in *B. tridens*. The male gnathopod 1 of *B. ledoyeri* lacks a spine on the merus (present in both *B. tridens* and *B. kaholaloa*) has very different shaped spines on the posterior margin of the carpus (variable in shape in *B. ledoyeri* but uniform in shape although not in size in *B. tridens*), a propodus longer than the carpus (subequal in *B. tridens*) and a short dactylus with a sinuous posterior margin in *B. ledoyeri*, but a a long dactylus with an even posterior margin in *B. tridens*.

For differences between this species and *B. kaholaloa* **sp**. **nov**. see remarks under that species.

# Bemlos tridens (Schellenberg)

(Fig. 4)

*Microdeutopus tridens* Schellenberg, 1938: 74–75, fig. 38. Barnard 1965: 531, fig. 28f. *Lembos tridens* Ren, 2006: 386–388, fig. 165. *Bemlos tridens* Myers, 2012: 16, figs. 11, 12.

**Description** (based on male 4.0 mm)

**Head**. Lateral cephalic lobes obtuse, eye of medium size. *Antenna* unknown. *Mandible* palp article ratios (basi-distal) approximately 4:6:8 (Schellenberg) 4:7:11 (Myers); *Labium* mandibular projections acute.

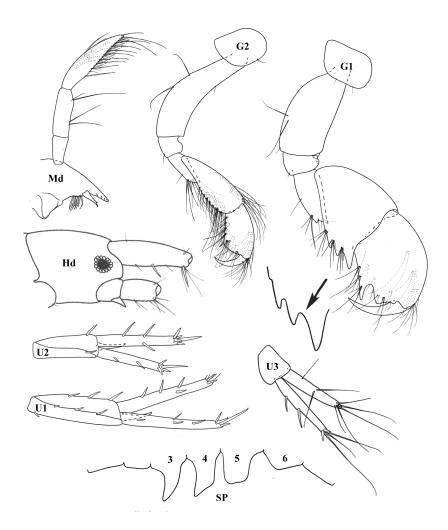


Fig. 4. Bemlos tridens (Schellenberg), male, 4.0 mm, Palau, Federated States of Micronesia (after Myers, 2012).

**Percon**. Segments with sternal spines, on segment 3 long, acute and curved forwards, on segment 4 truncated, acute anterodistally, on segment 5 blunt, on segment 6 weak, triangular. Gnathopod 1 coxa unproduced, rounded; basis very stout, about twice as long as broad, anterior margin straight; merus with small posterodistal spine; carpus as broad as long, posterior margin produced into 3 spines of identical shape, the most anterior one the longest, the most posterior one the shortest; propodus subequal in length with carpus, palm with deep distal excavation resulting in long slender defining spine; dactylus elongate, strongly curved, narrowing uniformly distally, overlapping palm. *Gnathopod 2* coxa subround; basis elongate slender, anterior margin strongly concave, posterior margin strongly convex; carpus elongate, twice as long as broad, anterodistal margin clothed in dense, long setae, posterodistal margin with long setae; propodus about two-thirds length of carpus, palm evenly convex, defined by a small robust setae; dactylus curved, slightly overlapping palm. *Pereopods 3–4* similar; dactylus shorter than propodus. *Pereopods 5–6* basis slender. *Pereopod 7* unknown.

**Pleon**. *Epimera* rounded. *Uropod 1* peduncle a little shorter than rami, with stout interramal spine about one third length of peduncle; rami subequal in length. *Uropod 2* peduncle about three-quarters length of rami, with stout interramal spine almost half length of peduncle; endopodite longer than exopodite. Uropod 3 peduncle scarcely longer than broad; rami more than two times length of peduncle, very long and slender, endopodite shorter than exopodite; both rami with very long slender apical setae, endopodite with three long, slender marginal setae; exopodite with 2 marginal robust setae. *Telson* with a pair of unequal setae on each dorsolateral crest.

**Habitat**. *Bemlos tridens* occurs intertidally and on reef flats and in a harbor channel, among live and dead coral heads, sponges, algae, and the seagrass *Enhalus*.

**Distribution. Micronesia and South China Sea**. Described from Abemama (Apamama) Atoll, Gilbert Islands, Republic of Kiribati (Schellenberg 1938), Ifalik Atoll, Yap State, Federated States of Micronesia and Enewetak Atoll, Republic of the Marshall Islands (Barnard 1965), Spratly (Nansha) Islands, South China Sea (Ren 2006) and Republic of Palau (Myers 2012).

**Remarks**. This species differs from both *B. ledoyeri* and *B. kaholaloa* **sp. nov**. in the structure of the male gnathopod 1. The carpus and propodus of that podomere are subequal in length (propodus longer than the carpus in both the other two species) and the spines on the posterior margin of the carpus are of identical shape, whereas in the other two species the spines are variable in shape. For other differences see the remarks sections under the other species.

#### REFERENCES

- Barnard, J.L. 1965. Marine Amphipoda of atolls in Micronesia. Proceedings of the United States National Museum 117: 459–552.
- Barnard, J.L. 1971. Keys to the Hawaiian marine Gammaridea, 0–30 meters. Smithsonian Contributions to Zoology 58: 1–135.
- **Global ARMS Program**. 2017. Front Page | Autonomous Reef Monitoring Structures. Available at: https://www.oceanarms.org/ [Accessed 9 Dec 2020].
- Latreille, P.A. 1816. Amphipoda, pp. 467–469. In: Nouveau dictionnaire d'histoire naturelle, appliquée aux arts, à l'agriculture, à l'économie rurale et domestique, à la médecine, etc. Par une société de naturalistes et d'agriculteurs. Nouvelle edition. Tome 1. Déterville, Paris.
- Leach, W.E. 1814. Crustaceology. The Edinburgh Encyclopaedia 7: 383-434.
- Ledoyer, M. 1978. Amphipodes gammariens (Crustacea) des biotypes cavitaires organogènes récifaux de l'Ile Maurice (Océan Indien). *The Mauritius Institute Bulletin* 8: 197–332.

- Ledoyer, M. 1979. Les Gammariens de la Pente Externe du Grand Recif de Tulear (Madagascar). Memorie del Museo Civico di Storia Naturale di Verona (IIa Serie) Sezione Scienze Della Vita 2: 1–150.
- Ledoyer, M. 1983. Crustacés Amphipodes Gammariens. Familles des Acanthonotozornatidae à Gammaridae. Faune de Madagascar 59: 1–598.
- Lowry, J.K. & Myers, A.A. 2013. A phylogeny and classification of the Senticaudata subord. nov. (Crustacea: Amphipoda) *Zootaxa* 3610(1): 1–80. https://doi.org/10.11646/zootaxa.3610.1.1
- Myers, A.A. 2012. Amphipoda (Crustacea) from Palau, Micronesia: Families Ampeliscidae, Ampithoidae, Aoridae, Colomastigidae and Cyproideidae. ZooKeys 193: 1– 25.
- Ren, X.Q. 2006. Fauna Sinica. Invertebrata. Vol. 41. Crustacea, Amphipoda, Gammaridea (I). Science Press, Beijing. 573 pp.
- Schellenberg, A. 1938. Litorale Amphipoden des tropischen Pazifiks. *Kungliga Svenska Vetenskapsacademiens Handlingar* 16: 1–105.
- Stebbing, T.R.R. 1899a. Revision of Amphipoda (continued). Annals and Magazine of Natural History (4) 7: 205–211. http://dx.doi.org/10.1080/00222939908678185

Records of the Hawaii Biological Survey for 2021. Edited by Neal L. Evenhuis. *Bishop Museum Occasional Papers* 142: 21–26 (2021)

## The First Record of the Family Thaumastocoridae (Heteroptera) from the Hawaiian Islands<sup>1</sup>

DAN A. POLHEMUS<sup>2</sup>

Bernice Pauahi Bishop Museum, 1525 Bernice St., Honolulu, Hawai'i 96817-2704 USA; e-mail: bugman@bishopmuseum.org

KARL N. MAGNACCA<sup>2</sup>

Bernice Pauahi Bishop Museum, 1525 Bernice St., Honolulu, Hawai'i 96817-2704 USA; e-mail: magnacca@hawaii.edu

JANIS N. MATSUNAGA

Plant Pest Control Branch, Hawaii Department of Agriculture, 1428 South King St. Honolulu, Hawai'i 96814 USA; e-mail: Janis.N.Matsunaga@hawaii.gov

The heteropteran family Thaumastocoridae is a widespread but infrequently collected group. On 5 May 2020, entomologist Karl Magnacca contacted the first author (DP) to inquire as to the identity of an odd bug he had collected in a remote tract of predominantly native forest on Pu'u Hāpapa, in the Wai'anae Mountains of O'ahu, Hawai'i. He noted that the insects were abundant but moved rapidly and were difficult to capture. He suspected on first evaluation that this taxon might be an infrequently encountered member of the family Lygaeidae. However, upon closer microscopic examination by the first author (DP) it became clear that based on the highly elongated lateral mandibular plates (Fig. 1), which exceed the length of the clypeus (the pointed central portion of the head that forms the anterior apex in most families of Heteroptera), that the specimen in question was in fact a thaumastocorid.

The single specimen provided was a female, which presented difficulties in determining the proper genus and species, since confident identification of thaumasticorid species requires male specimens. Therefore, it was fortuitous that on a field excursion several weeks later to Mt. Ka'ala, the highest peak in the Wai'anae Mountains of western O'ahu, with a Bishop Museum crew sampling native tardigrades, the first author was able to collect a male specimen of the same species. This was taken while sampling from *Coprosma ochracea*, a native species of Rubiaceae, near the summit of the mountain. Based on this collection, it was then possible to definitively identify the insect in question.

#### Thaumastocoridae

*Thaumastocoris peregrinus* Carpintero New State Record & Dellape, 2006 (Figs. 1–3)

The thaumastocorid taken on O'ahu proved to be *Thaumastocoris peregrinus* Carpintero & Dellape, also known as the bronze bug. This species was described from specimens

<sup>1.</sup> Contribution No. 2021-009 to the Hawaii Biological Survey.

Research Affiliate, Hawaii Biological Survey, Bernice Pauahi Bishop Museum, 1525 Bernice St., Honolulu, Hawai'i 96817-2704 USA.



Fig. 1. *Thaumastocoris peregrinus* Carpintero & Dellape, female, specimen from Pu'u Hāpapa, Wai'anae Mountains, O'ahu.

taken in Argentina (Carpintero & Dellapé 2006), but appears to be originally native to Australia, where it feeds on *Eucalyptus* (Noack *et al.* 2011). It has been subsequently spread by human agency to New Zealand (Sopow & George 2012), South Africa (Jacobs & Nesser 2005), Reunion (Streito *et al.* 2016), Italy (Laudonia & Sasso 2012), Portugal (Garcia *et al.* 2013), Malta (Mifsud & Carapezza 2020), Israel (Novoselsky & Freidberg 2016), South America (Martinez & Bianchi 2010; Ide *et al.* 2011), Mexico (Jiménez-



Figs. 2, 3. *Thaumastocoris peregrinus* photographed on various host plants on O'ahu. 2. Adult male at Mauna Kapu, Wai'anae Mountains, feeding on *Cordyline fruticosa.* 3. Adults and immatures at Schofield Barracks, feeding on *Eucalyptus robusta*. Photos: K. Magnacca.

Quiroz *et al.* 2011), and southern California (Hodel *et al.* 2016). In these areas it can be a pest of ornamental *Eucalyptus* and *Corymbia* plantings, causing leaf silvering and loss, canopy thinning, and in some cases branch dieback (Soliman *et al.* 2012). Because this species seems to attack a range of host plants across several genera in the family Myrtaceae, it is plausible that it could also feed on *Metrosideros*, known to Native Hawaiians as ' $\delta hi$ 'a, the dominant species of canopy-forming tree in Hawaiian forests across a variety of elevations and precipitation regimes. Given that both recent captures came from areas where there are no *Eucalyptus* trees present, but where *Metrosideros* is abundant, the first author considered it possible that this species could be established on O'ahu, probably breeding on *Eucalyptus*, but potentially also feeding on ' $\delta hi$ 'a. The discovery of this species, and the associated concerns, were subsequently communicated to staff at the Hawaii Department of Agriculture.

Based on this report, additional field survey work was undertaken by the second and third authors (KM and JM) at the Mt. Ka'ala capture site. They found the species to be common there on many species of native plants, but with no obvious signs of feeding damage, and no immature specimens detected. In addition to the area around the summit shelter, specimens were also observed in even higher abundance at the far western end of the summit boardwalk, on the opposite side of the summit plateau, but again with no feeding damage or immature specimens seen.

The species was later found at the Palikea summit area, further south along the Wai'anae Mountains crest, in this case present on introduced *Eucalyptus* and other nearby plants (Fig. 2). Another, larger population was then located on the grounds of the Schofield Barracks military base in July 2021, breeding on *Eucalyptus robusta*. The survey team observed hundreds of individuals on a few branches, including adults, immatures, and eggs (Fig. 3). This to date is the only host on which this level of infestation and reproduction has been seen. Subsequent visits to the same area in September and October found only a few sporadic adults and no nymphs.

Thaumastocorids, although oddly rare in world collections, are capable of attaining high local population densities. As noted by Schuh & Weirauch (2020): "The now classic work of Drake & Slater (1957) might allow one to conclude that thaumastocorids are uncommon in nature because those authors examined relatively few specimens, and in most museum collections specimens of the group are unknown or few in number. This would be an erroneous conclusion, however, because thaumastocorids can occur in tremendous numbers on their host." Therefore, it is possible that the specimens seen in native upland forest systems on O'ahu may have been wafted upward into such habitats from higher density populations breeding on *Eucalyptus* in the lowlands.

It is concluded that *T. peregrinus* is now established on O'ahu and breeding on *Eucalyptus robusta*, with individuals possibly being carried uphill into native forest habitats. Hawaii Department of Agriculture's records indicated in June 2021 that this species had not yet been officially reported from Hawai'i (JM). Clearly, it has now viably invaded the archipelago, where it most likely initially established itself on *Eucalyptus* in lowland settings before moving into the upland native forest habitats where it was first detected. The covid pandemic that reduced many field survey activities in 2020 and 2021 may have delayed its detection and reporting in urban and suburban settings.

It also remains to be seen what impact the introduction of this species will have on the wide array of both introduced and native Myrtaceae present on O'ahu. In the near term, it is likely that this species will spread to the remainder of the main Hawaiian Islands in short order, given that it has already hopped across multiple ocean basins and continents. It is also likely to be a permanent pest of ornamental *Eucalyptus* in the islands in the future.

*Material examined*: HAWAIIAN ISLANDS, **O'ahu**: 1 female, Wai'anae Mountains, Pu'u Hāpapa shelter, 2670 ft [810 m], 21°28'00"N, 158°06'10"W, 7 Dec 2020, on self, K. Magnacca (BPBM); 1 male, Wai'anae Mountains, Mt. Ka'ala, near shelter on east side of summit area, 3980 ft [1215 m], 21°30'29"N, 158°08'38"W, 15 May 2021, on *Coprosma ochracea*, CL 8065, D.A. Polhemus (BPBM); 1 female, Wai'anae Mountains, Mt. Ka'ala, east side of summit plateau near parking area, 3970 ft [1210 m], 21°30'29"N, 158°08'38"W, 1 Jun 2021, sweeping low vegetation, K. Magnacca (BPBM); 1 female, same data as preceding but on *Metrosideros polymorpha*, K. Magnacca (BPBM); 1 male, Wai'anae Mountains, Peacock Flat, 1500 ft [455 m], 21°32'52"N, 158°11'09"W, 4 Jul 2021, on *Eucalyptus* cf. *robusta*, K. Magnacca (BPBM); 3 males, 8 immatures, Schofield Barracks, 1000 ft [305 m], 21°29'39"N, 158°04'56"W, 15 Jul 2021, on *Eucalyptus robusta*, K. Magnacca (BPBM); 1 male, 2 females, Wai'anae Mountains, Mauna Kapu, 2750 ft [840 m], 21°24'16"N, 158°05'52"W, 15 Jul 2021, on *Cordyline fruticosa* and *Hibiscus arnotitanus*, K. Magnacca (BPBM); 1 female, Wai'anae Mountains, Mauna Kapu, 2675 ft [955 m], 21°24'12"N, 158°05'52"W, 23 Sep 2021, on *Eucalyptus robusta*, K. Magnacca (BPBM);

#### ACKNOWLEDGMENTS

All specimens treated in this paper are vouchered in the collections of the Bernice P. Bishop Museum, Honolulu, Hawai'i, USA (BPBM). The authors thank this institution for access to collections, microscopy and imaging facilities that made completion of this report possible. The authors also thank Jenna Masters and Alexa Portillo (Department of Land and Natural Resources, Division of Forestry and Wildlife) for access and field survey assistance.

#### REFERENCES

- Carpintero, D.L. & Dellapé, P.M. 2006. A new species of *Thaumastocoris* Kirkaldy from Argentina (Heteroptera: Thaumastocoridae: Thaumastocorinae). *Zootaxa* 1228: 61–68.
- Drake, C.J. & Slater, J.A. 1957. The phylogeny and systematics of the family Thaumastocoridae (Hemiptera: Heteroptera). Annals of the Entomological Society of America 50: 353–370.
- Garcia, A., Figueiredo, E., Valente, C., Monserrat, V.J., & Branco, M. 2013. First record of *Thaumastocoris peregrinus* in Portugal and of the Neotropical predator *Hemerobius bolivari* in Europe. *Bulletin of Insectology* 66: 251–256. http://www.bulletinofinsectology.org/
- Hodel, D.R., Arakelian, G. & Ohara, L.M. 2016. The bronze bug, another new threat to eucalypts in California. *PalmArbor* 2016-5: 1–11.
- Ide, M.S., Ruiz, G.C., Sandoval, C.A., & Valenzuela, E.J. 2011. Detection of *Thaumastocoris peregrinus* (Hemiptera: Thaumastocoridae) associated to *Eucalyptus* spp. in Chile. *Bosque* 32: 309–313. http://www.biblioteca.uach.cl

- Jacobs, D. H. & Neser, S. 2005. *Thaumastocoris australicus* Kirkaldy (Heteroptera: Thaumastocoridae): a new insect arrival in South Africa, damaging to *Eucalyptus* trees. *South African Journal of Science* 101: 233–236.
- Jiménez-Quiroz, E., Vanegas-Rico, J. M., Morales-Martínez, O., Lomeli-Flores, J.R., Rodríguez-Leyva, E. 2016. First record of the bronze bug, *Thaumastocoris peregrinus* Carpintero & Dellapé 2006 (Hemiptera: Thaumastocoridae), in Mexico. *Journal* of Agricultural and Urban Entomology 32: 35–39. https://dx.doi.org/10.3954/1523-5475-32.1.35
- Laudonia, S. & Sasso, R. 2012. The bronze bug *Thaumastocoris peregrinus*: a new insect recorded in Italy, damaging to *Eucalyptus* trees. *Bulletin of Insectology* 65: 89–93. http://www.bulletinofinsectology.org/
- Martínez, G. & Bianchi, M. 2010. First record in Uruguay of the bronze bug, *Thaumastocoris peregrinus* Carpintero and Dellappé, 2006 (Heteroptera: Thaumastocoridae). Agrociencia (Montevideo) 14: 15–18.
- Mifsud, D. & Carapezza, A. 2020. A new *Eucalyptus* pest in Malta: *Thaumastocoris* peregrinus Carpintero & Dellapé, 2006 (Hemiptera: Heteroptera: Thaumastocoridae). Bulletin of the Entomological Society of Malta 11: 129–132. https://www.um.edu.mt/library/oar/handle/123456789/68254
- Noack, A.E., Cassis, G., Rose, H.A. 2011. Systematic revision of *Thaumastocoris* Kirkaldy (Hemiptera: Heteroptera: Thaumastocoridae). *Zootaxa* 3121: 1–60. http://www.mapress.com/zootaxa/2011/f/z03121p060f.pdf
- Novoselsky, T. & Freidberg, A. 2016. First record of *Thaumastocoris peregrinus* (Hemiptera: Thaumastocoridae) in the Middle East, with biological notes on its relations with eucalyptus trees. *Israel Journal of Entomology* **46**: 43–55.
- Soliman, E.P., Wilcken, C.F., Pereira, J.M., Dias, T.K.R., Zaché, B., Pogetto, M.H.F.A. dal, & Barbosa, L.R. 2012. Biology of *Thaumastocoris peregrinus* in different eucalyptus species and hybrids. *Phytoparasitica* 40(3): 223–230. http://www.springerlink.com/content/1h88617821411450/
- Schuh, R.T. & Weirauch, C. 2020. True bugs of the world (Hemiptera: Heteroptera), classification and natural history. *Siri Scientific Press, Monograph Series* 8: 1–768, 32 pls.
- Sopow, S. & George, S. 2012. Bronze bug, *Thaumastocoris peregrinus*: a new *Eucalyptus* pest in New Zealand. *Surveillance (Wellington)* 39: 43–46. http://www.biosecurity.govt.nz/publications/surveillance/index.htm
- Streito, J.C., Matocq, A., Legros, V., Genson, G., Pierre, É., Pluot-Sigwalt, D. 2016. Report of the invasive species *Thaumastocoris peregrinus* Carpintero & Dellapé, 2006, on Reunion Island (Hemiptera, Heteroptera, Thaumastocoridae). *Bulletin de la Société Entomologique de France* 121: 65–72.

Records of the Hawaii Biological Survey for 2021. Edited by Neal L. Evenhuis. *Bishop Museum Occasional Papers* 142: 27–34 (2022)

# Notes on the Hawaiian Flora: Kaua'i Rediscoveries and Range Extensions

KENNETH R. WOOD<sup>1</sup> & SEANA K. WALSH National Tropical Botanical Garden, 3530 Papalina Road, Kalāheo, Kaua'i, Hawai'i 96741, USA; email: kwood@ntbg.org

We report the rediscovery of two Kaua'i single-island endemic flowering plant taxa previously thought to be extinct, *Euphorbia remyi* var. *hanaleiensis* (Euphorbiaceae) and *Melicope nealae* (Rutaceae); and two new Kaua'i island records for endemic pteridophyte taxa, *Hymenophyllum obtusum* (Hymenophyllaceae) and *Athyrium haleakalae* (Athyriaceae). The rediscoveries and new island records offer hope that other individuals or populations of these species may exist and advances the potential to protect rare Kaua'i taxa and secure *ex situ* conservation collections.

#### Athyriaceae

Athyrium haleakalae K.R. Wood & W.L. Wagner New island record

Athyrium haleakalae, a recently discovered and described fern species that was considered to be a single-mountain endemic restricted to Haleakalā, East Maui (Wood & Wagner 2017), has now been documented in a remote interior canyon drainage of northwestern Kaua'i (Fig. 1). True to its description as being an obligate rheophyte, preferring sites of fast-moving water along steep-walled drainages, two close groupings of ca. 80 individuals total were documented along the walls of a small side drainage of Wai'alae Stream. Observed late in the day while rushing to make a helicopter rendezvous, it is likely that with additional regional surveys in the general area more individuals will be located. Maui's Athyrium haleakalae is currently being cultivated by the Hawai'i State Division of Forestry and Wildlife at their Olinda Rare Plant Facility on East Maui. Naturally occurring plants on Maui are estimated to total around 700 individuals (Wood & Wagner 2017; H. Oppenheimer, pers. comm., Jan 2022). It is recommended that conservation efforts be made to collect spores and grow representatives of the Kaua'i population, and that molecular phylogenetic research be conducted to gain a clearer understanding of the relationship between the Kaua'i and East Maui populations of A. haleakalae, in addition to other athyrioid fern taxa, especially its Hawaiian endemic relative, Athyrium microphyllum.

*Material examined.* **KAUA'I**: side streamlet of Wai'alae, *Metrosideros-Cheirodendron* montane wet forest with matting ferns of *Dicranopteris-Diplopterygium-Sticherus*, trees and shrubs of *Clermontia fauriei, Cyanea hirtella, C. leptostegia, Dubautia paleata, D. raillardioides, Elaeocarpus bifidus, Hydrangea arguta, Kadua affinis, Leptecophylla tameiameiae, Melicope clusiifolia, M. kauaiensis, Vaccinium calycinum, and V. dentatum, herbs and vines of Peperomia hesperomannii, Smilax melastomifolia, Stenogyne purpurea*, ferns and lycophytes of *Asplenium insiticium, Huperzia serrata*, and sedges of *Gahnia vitiensis* subsp. *kauaiensis* and *G. beecheyi*. Fern, rheophyte, terrestrial and lithophytic on stream banks, rhizome erect, up to 9 cm tall × 1.25 cm wide, scales pale-brown on rhizome tips and lower stipes, stipes delicate, up to 40 mm long × 0.3 mm wide, up to 12 fronds, fertile

Research Affiliate, Hawaii Biological Survey, Bernice Pauahi Bishop Museum, 1525 Bernice St., Honolulu, Hawai<sup>c</sup>i 96817-2704 USA.




Figure 1. Athyrium haleakalae, fertile along headwater drainage of Wai'alae, Kaua'i, 7 Aug 2019, Wood, Walsh & Perlman 18272 (BISH, NY, PTBG, UC, US).

blade 3.5–9.0 cm long × 1.5–3.0 cm wide, lanceolate, single colony of ca. 40 plants, sympatric with *Athyrium microphyllum*, 1,170 m elev., 7 Aug 2019, *K.R. Wood, S. Walsh & S. Perlman 18272* (BISH, NY, PTBG, UC, US); *loc. cit.*, additional small colony, 1,170 m elev., 7 Aug 2019, *K.R. Wood, S. Walsh & S. Perlman 18274* (PTBG).



Figure 2. *Euphorbia remyi* var. *hanaleiensis*, herbarium specimen, showing branching inflorescence and cyathia with insert showing close-up of diagnostic tomentose capsule, Wainiha, Kaua'i, 23 Apr 2014, *Wood, Perlman & Query 15925* (BISH, CAS, PTBG).

#### Euphorbiaceae

#### Euphorbia remyi A. Gray ex Boiss.

#### Rediscovery

var. *hanaleiensis* (Sherff) Degener & I. Degener viously known only from the type collection made by l

Previously known only from the type collection made by Mann & Brigham between 1864 and 1865 on Kaua'i and described by Earl Edward Sherff (1936: 588), this variety of *Euphorbia remyi* is unique for its densely tomentose capsules (Fig. 2). A significant colony of ca. 100 trees fitting Sherff's description was documented around the upper northeastern fork of Wainiha Valley, Kaua'i in April 2014. The authors have since observed this colony to be somewhat stable but the region is seriously threatened by invasive weedy plant species such as *Buddleja asiatica, Hedychium gardnerianum, Miconia crenata* (= *Clidemia hirta*), and *Psidium guajava*.

In the *Manual of the Flowering Plants of Hawai'i* (Wagner *et al.* 1999: 614), Koutnik mistakenly describes the presumed extinct *Euphorbia remyi* var. *hanaleiensis* as having solitary cyathia. This was an error that delayed us from reporting this discovery. Subsequently, the authors have examined the holotype specimen from CU (Cornell University), which conforms to Sherff's description of *E. r.* var. *hanaleiensis* having a branched inflorescence (*i.e.*, "inflorescence open, branched, 3–7-cephalous and capsules with broad lengthwise bands of dense tomentum") (Sherff 1936: 588; 1938: 15, 23). It should also be noted that previous to his contribution to Wagner *et al.* (1999), Koutnik had



Figure 3. *Euphorbia remyi* var. *kauaiensis.* A. Erect tree habit, headwaters of Wailua River, Kaua'i, 29 Sep 2021, *Wood, Heintzman & Deans 18814* (PTBG). B. Cyathia with glabrous capsules, *loc. cit.*, 21 Feb 2017, *Wood, Walsh & Perlman 17259* (BISH, CAS, PTBG, US).



Figure 4. Euphorbia remyi var. remyi A. Low shrubby habit. B. Cyathia with glabrous capsules, head-waters of Lumaha'i River, Kaua'i, 18 May 2017, Wood et al. 17413 (BISH, PTBG, US).

correctly described the inflorescence as having open-branched cymes (Koutnik 1987: 377). The following emended key should now be used in Wagner *et al.* 1999, page 614, to divide the 3 varieties: var. *hanaleiensis*, a tree with many-branched inflorescences and tomentose capsules (Fig. 2); var. *kauaiensis*, a tree with many-branched inflorescences and glabrous capsules (Fig. 3); and var. *remyi*, a scandent shrub with solitary cyathia (or occasionally few-branched) and glabrous capsules (Fig. 4). Further molecular research is suggested to investigate whether the highly distinctive scandent shrub, *E. r.* var. *remyi*, may be recognized at the species level, as its habit differs strikingly from the two tree varieties of *E. remyi*, and whether the unusual narrow-leafed variety described as *E. remyi* var. *molesta* Sherff (1938: 19–20) from Wahiawa, Kaua'i, *i.e., Forbes 224-K* (F); *Lorence et al.* 6758 (BISH, DAV, PTBG, US); *Wood 0722* (DAV, PTBG, US), should remain a synonym of *Euphorbia halemanui* Sherff, be considered an aberrant form of *E. r.* var. *remyi*, or be recognized as a unique taxon (pers. comm. T. Flynn, PTBG Curator).

Material examined. KAUA'I: Hanalei, 1864–1865, Mann & Brigham s.n. (CU, holotype; GH, isotype); Wainiha, upper northeastern fork, closed Metrosideros lowland wet forest, 8–12 m canopy, surrounded by steep valley walls with Dicranopteris and mixed shrubs, understory dominated by Antidesma with associated trees and shrubs of Cheirodendron spp., Coprosma waimeae, Cyrtandra spp., Dubautia spp., Geniostoma spp., Hydrangea arguta, Perrottetia sandwicensis, Polyscias kavaiensis, P. oahuensis, Psychotria spp., Syzygium sandwicense, and a rich fern and bryophyte understory. Tree, 3 m tall, capsules purple-red with dense white villousness, cyathia purple-red, ca. 100 trees around gulch banks and surrounding slopes, 671 m elev., 23 Apr 2014, K.R. Wood, S. Perlman & M. Query 15925 (BISH, PTBG, US).

#### Hymenophyllaceae

#### Hymenophyllum obtusum Hook. & Arn.

# *Hymenophyllum obtusum* (Fig. 5), an epiphytic, filmy fern with filamentous rhizomes, previously documented as endemic to O'ahu, Moloka'i, Lāna'i, Maui, and the Big Island of Hawai'i (Palmer 2003) was recently documented in several disjunct areas on the island of Kaua'i, including Kahuama'a Flat, Kōke'e, and Lumaha'i Valley. The authors have also seen a recent photograph of *H. obtusum* taken in Limahuli Valley by Kassandra Jensen, Kupu Conservation Technician. Because of its broad distribution from the Big Island to O'ahu, local botanists believed that it was only a matter of time before this relatively small epiphyte would be documented on Kaua'i. Plants are easily distinguishable from the sympatric *Hymenophyllum lanceolatum* by their ovate to oblong blades (vs. lanceolate), and blades clothed in hairs that branch at the base and distally (vs. hairs unbranched or 1-branched only at base) (Palmer 2003). On Kaua'i, plants were observed growing epiphytically on *Antidesma* and *Metrosideros*.

Material examined. KAUA'I: Kahuama'a Flat, Kōke'e, Metrosideros-Cheirodendron-Dicranopteris montane wet forest, with trees and shrubs of Bobea brevipes, Coprosma kauaense, C. waimeae, Elaeocarpus bifidus, Ilex anomala, Melicope clusiifolia, Myrsine lessertiana, Nestegis sandwicensis, Perrottetia sandwicensis, Polyscias waialealae, P. waimeae, Psychotria greenwelliae, P. hexandra, P. mariniana, Scaevola procera, Syzygium sandwicense, and Xylosma hawaiiense, herbs of Astelia argyrocoma, and ferns of Athyrium microphyllum, Dryopteris fusco-atra, D. glabra, D. unidentata, Diplazium sandwichianum, Doodia kunthiana, Microlepia strigosa, Sadleria pallida, and S. cyatheoides. Fern, rhizome filamentous, long-creeping, epiphytic on Metrosideros, 310 deg. NW aspect, fronds green with brownish tinge, fertile, first time documented on Kaua'i, with H. lanceolatum, 1,260 m elev., 14 Aug 2019, K.R. Wood & S. Walsh 18278 (BISH, PTBG); Lumaha'i Valley, along main drainage, Metrosideros lowland wet forest bordered by steep slopes of Dicranopteris and Diplopterygium matting ferns, 90% closed canopy, with Antidesma platyphyllum var. hillebrandii,

#### New island record



Figure 5. Hymenophyllum obtusum, Kahuama'a Flat, Kōke'e, Kaua'i, 14 Aug 2019, Wood & Walsh 18278 (BISH, PTBG).

Cheirodendron forbesii, Cibotium spp. Diplazium sandwichianum, Dubautia knudsenii, Ilex anomala, Kadua affinis, Melicope feddei, M. wawraeana, Psychotria mariniana, Sadleria spp., and Syzygium sandwicensis. Fern, epiphytic on Antidesma, rhizome creeping, with Hymenophyllum lanceolatum, uncommon on Kaua'i, 512 m elev., 8 Aug 2021, K.R. Wood, S. Heintzman & N. Barca 18762 (BISH, PTBG, US).

#### Rutaceae

#### Melicope nealae (B.C. Stone) T.G. Hartley

Rediscovery

& B.C. Stone

Only two known collections of the Kaua'i single-island endemic *Melicope nealae* have been previously recorded, one made in 1909 by C.N. Forbes in the Kahōluamanu region, east of Wai'alae Canyon, and the other by B.C. Stone in 1960 along a level forested region to the north of Kumuwela, Kōke'e (Stone 1969). In March 2019, a single vegetative plant of *M. nealae* was discovered in the Kahuama'a Flat region of Kōke'e State Park, in quite similar habitat as its previously known range around Kahōluamanu and Kumuwela. Subsequently, the plant has been observed in flower during the months of July through September and with immature fruit from September through December (Fig. 6). Flowers have consistently aborted before fruit-set, with the exception of two fruit initially observed forming on 26 Sep 2019 and closely monitored on 24 Oct 2019 and 22 Nov 2019. Returning on 18 Dec 2019, the fruit were observed prematurely fallen, most likely the result of torrential rains during the previous week. The capsules were empty of seed.



Figure 6. *Melicope nealae*, Kahuama'a Flat, Kōke'e, Kaua'i. A. Low decumbent shrub habit, with Steve Perlman, 21 Sep 2021. B. In flower bud, 21 Nov 2021, *Wood, Walsh & Query 18235* (PTBG). C. Immature fruit with puberulent exocarp, 22 Nov 2019, *Wood, P. Wood & Atwell 18351* (PTBG).

The Plant Extinction Prevention Program has attempted air layers, but without success. Continued attempts to monitor and collect fruit for conservation and propagation are necessary to prevent extinction of the species, as are additional attempts to obtain air layers or other means of vegetative reproduction, and continued searches of the surrounding forests for additional individuals. It should be noted that this rediscovery leaves only one other Kaua'i species of *Melicope* remaining on its presumed extinct list with no wild individuals known, namely *M. macropus* (Hillebr.) T.G. Hartley & B.C. Stone, a megacarp from northwestern Kaua'i.

Material examined. KAUA'I: Kahōluamanu, Sep 1909, Forbes 341K (BISH); Kumuwela, Kōke'e plateau, 3,500 ft. (1,067 m), 12 Apr 1960, B.C. Stone, P.J. Scheuer & F. Werny 3359 (BISH, holotype); Kahuama'a Flat, Metrosideros-Cheirodendron-Dicranopteris montane wet forest with trees and shrubs of Bobea brevipes, Claoxylon sandwicensis, Coprosma kauaense, C. waimeae, Dodonaea viscosa, Elaeocarpus bifidus, Ilex anomala, Kadua affinis, Melicope clusiifolia, Myrsine lessertiana, Nestegis sandwicensis, Perrottetia sandwicensis, Planchonella sandwicensis, Polyscias waialealae, P. waimeae, Psychotria greenwelliae, P. hexandra, P. mariniana, Scaevola procera, Syzygium sandwicensis, Xylosma hawaiiense, Zanthoxylum dipetalum, perennial herbs of Astelia argyrocoma and Peperomia membranacea, and ferns of Athyrium microphyllum, Coniogramme pilosa, Elaphoglossum crassicaule, E. paleaceum, E. wawrae, Deparia marginalis, Diplazium sandwichianum, Doodia kunthiana, Dryopteris fusco-atra, D. glabra, D. unidentata, Microlepia strigosa, Sadleria cyatheoides, and S. pallida. Shrub or small tree, 1 m tall, vegetative, leaf size and pubescence unusual, recommend returning for fertile material, single plant observed, 1,265 m elev., 14 Mar 2019, K.R. Wood & M. Query 18131; loc. cit., stems gray-brown, sprawling, leaf size and pubescence

unusual, with ca. 3–5 small buds (mostly in leaf axils, occasionally ramiflorous), 12 m tall canopy, 60% closed, single plant observed, 2 Jul 2019, *K.R. Wood, S. Walsh & M. Query 18235* (PTBG); *loc. cit.*, 2 small immature fruit fallen after storm with heavy rain, hairs on exocarp, no seeds forming, fruit collected for voucher, only known plant, 18 Dec 2019, *K.R. Wood, P. Wood & R. Atwell 18351* (PTBG).

#### ACKNOWLEDGMENTS

We thank curators and herbarium staff at the National Tropical Botanical Garden (PTBG), the Bernice P. Bishop Museum (BISH), and especially to the L. H. Bailey Hortorium Herbarium for sharing a high-resolution image of the holotype of *Euphorbia remyi* var. *hanaleiensis (i.e., Mann & Brigham s.n.* [CU]). We extend much appreciation to those who accompanied us during field research. For their continued support we thank the Plant Extinction Prevention Program, the Hawaii State Department of Land and Natural Resources, Division of State Parks and Division of Forestry and Wildlife. For reviewing and improving this manuscript we respectfully thank Clyde Imada and Neal Evenhuis.

#### REFERENCES

- Koutnik, D.L. 1987. A taxonomic revision of the Hawaiian species of the genus *Chamaesyce* (Euphorbiaceae). *Allertonia* 4: 331–388.
- Palmer, D. 2003. *Hawai'i's ferns and fern allies*, University of Hawai'i Press, Honolulu. 324 pp.
- Sherff, E.E. 1936. Additions to the genus *Euphorbia* L. and to certain genera of the Compositae. *Botanical Gazette* 97: 580–609.
- Sherff, E.E. 1938. Revision of the Hawaiian species of Euphorbia L. Ann. Missouri Bot. Gard. 25: 1–75.
- Stone, B.C. 1969. The genus Pelea A. Gray (Rutaceae, Evodiinae). A taxonomic monograph (studies in the Hawaiian Rutaceae, 10). Phanerogamarum monographiae tomus III. J. Cramer, Lehre, Germany. 180 pp.
- Wagner, W.L., Herbst, D.R. & Sohmer, S.H. 1999. Manual of the flowering plants of Hawai'i. Revised edition. University of Hawai'i Press, Honolulu. 1,918 pp.
- Wood, K.R. & Wagner, W.L. 2017. Athyrium haleakalae (Athyriaceae), a new rheophytic fern species from East Maui, Hawaiian Islands: with notes on its distribution, ecology, and conservation status. *PhytoKeys* 76: 115–124.

Records of the Hawaii Biological Survey for 2021. Edited by Neal L. Evenhuis. *Bishop Museum Occasional Papers* 142: 35–37 (2022)

# *Iniforis reevei* (Mollusca: Triphoridae), a new marine species record for the Hawaiian Islands<sup>1</sup>

DAN A. POLHEMUS<sup>2</sup>

Hawaii Biological Survey, Department of Natural Sciences, Bishop Museum, 1525 Bernice St., Honolulu, Hawai'i 96817-2704, USA; e-mail: bugman@bishopmuseum.org

PIET A. J. (HANNCO) BAKKER Naturalis Biodiversity Centre, Darwinweg 2, 2333 CR, Leiden, Netherlands; e-mail: hannco.bakker@naturalis.nl

While collecting micromollusks from beach drift at a site east of the Sharks Cove area on the island of O'ahu following a high surf event, the first author recovered a single specimen of a distinctive species of Triphoridae that did not match any currently identified from the Hawaiian Islands. The spindle-shaped, golden-colored shell tapered both basally and distally, with a contrastingly dark coloration on the siphonal canal (Fig. 1), making it immediately distinctive within the local triphorid assemblage.

A photomicrograph of this specimen was sent to the second author, who confirmed that it represented *Iniforis reevei* (Deshayes, 1863), a widespread species with a range extending across the Indo-Pacific region. Based on personal observations of specimens by the second author, we can include within this distribution records from the Red Sea, Reunion, New Caledonia and Taiwan. Specimens are never observed in large numbers, which aligns with the apparent rarity of this triphorid on O'ahu.

# Iniforis reevei Deshayes, 1863 New State Record

*Triphoris reevei* Deshayes, 1863: 101, pl. 21, fig. 25–26. Type-locality: Reunion. *Triforis reevei* Deshayes, 1863: Martens 1880: 282. *Iniforis reevei* (Deshayes, 1863) [sic]: Jousseaume 1898: 71. *Trifora reevei* Deshayes, 1863: Viader 1937: 43. *Iniforis reevei* (Deshayes, 1863): Dekker & Orlin 2000: 24. *Mastonia reevei* (Deshayes, 1863): Chang & Wu 2005: 33, fig. 70. *Triphora reevei* Deshayes, 1863: Jay 2007: 39, fig. 25–27, 54. *Iniforis* sp.: Severns, 2011: 234, pl. 100, fig. 7.

*Iniforis reevei* is a newly confirmed record for the Hawaiian Islands, although it is not the first time that the species has been figured based on a local specimen. Hemmes *et al.* (1997, fig. 62) figured and discussed this species as the unidentified "chocolate siphon triphora" and noted that his group at the University of Hawai'i Hilo had taken 4 specimens at a depth of 15 m off Honaunau, on the leeward coast of Hawai'i island. Subsequently, Severns (2011: 234, pl. 100, fig. 7) figured one of these Honaunau specimens as "*Iniforis* sp." In neither of these previous cases was a species identification provided.

*Iniforis reevei* was originally described from Reunion Island, in the Western Indian Ocean. The holotype specimen could not be located by Jay (2007), who designated a

<sup>1.</sup> Contribution No. 2022-001 to the Hawaii Biological Survey.

Research Affiliate, Hawaii Biological Survey, Bernice Pauahi Bishop Museum, 1525 Bernice St., Honolulu, Hawai'i 96817-2704 USA.



Figure. 1. *Iniforis reevei* Deshayes. Specimen with damaged aperture and partially missing protoconch (brown when intact), from USA, Hawai'i, O'ahu.

neotype, also from Reunion. This neotype, along with additional specimens from Reunion held in the Muséum national d'Histoire naturelle, in Paris, has been examined by the second author as part of a larger study of triphorid holotypes held in that institution (Albano et al. in press), and forms the basis for our determination of the O'ahu specimen.

The opinion as to the generic placement of this species has varied widely among authors over time. It was originally placed in Triphoris (Deshayes, 1863), an invalid subsequent emendation of Triphora Blainville, 1828, then later transferred to Iniforis by Jousseaume (1898). Other authors continued to assign it to Triphora using the unjustified emendations Triforis (Martens, 1880), and Trifora (Viader, 1937), until it was moved back to Iniforis by Dekker & Orlin (2000), then to Mastonia by Chang & Wu (2005). Although Chang & Wu did not provide any justification for their transfer of this species to Mastonia, this assignment is currently adopted in the online World Register of Marine Species, a widely consulted global authority file. Jay (2007), in his review of Triphoridae described from Reunion, placed all the species involved back in their original genera, thus moving *reevei* back into *Triphora*, a genus that has served over time as a polyphyletic dumping ground for a disparate array of taxa. Overall, this species seems to us to fit best in Iniforis, in agreement with the placement by Jousseaume (1896), Dekker & Orlin (2000), and Severns (2011), based on the presence of a hole in the peristome which does not have a connection to the aperture. In Mastonia, by contrast, this sinus has a small canal or slit which connects to the aperture.

Based on current records, it seems likely that *I. reevei* will eventually be shown to occur as small, localized populations throughout the main Hawaiian Islands.

*Material examined.* HAWAIIAN ISLANDS: **O'ahu**: limestone basin E. of Sharks Cove, 21°39'09"N, 158°03'42"W, 1 specimen (6.2 mm, missing protoconch and with aperture damaged): USA, Hawai'i, O'ahu, 23 Feb 2019, in beach drift after high surf event, D.A. Polhemus (in D. A. Polhemus collection, catalog number POL-SHL-2019-0001, to be deposited in the Bishop Museum).

#### REFERENCES

- Albano, P.G., Di Franco, D., Azzarone, M., Bakker, P.A.J. & Sabelli, B. (In press) Revision of the types of Indo-Pacific Triphoridae (Mollusca, Gastropoda) in the Muséum national d'Histoire naturelle, Paris. *Zoosystema*.
- Chang, C.-K. & Wu, W.-L. 2005. The Taiwan mollusks. II. Triphoridae (Mollusca: Mesogastropoda) from Lutao, Taitung. Research Center for Biodiversity, Academia Sinica, Taipei. 116 pp.
- Dekker, H. & Orlin, Z. 2000. Check-list of Red Sea Mollusca. Spirula 47(Supplement): 3– 46.
- **Deshayes**, **G.P.** 1863. *Catalogue des mollusques de l'Ile de la Réunion (Bourbon). Extrait des Notes sur l'Île de la Réunion.* J.B Baillière et Fils, Paris. 140 pp., pls.
- Hemmes, D. E., Jazwinski, S. & Ernst, T. 1997. Triphoridae of Hawaii: Unrecorded and undescribed species. Internet Hawaiian Shell News, June 1997. 15 pp.
- Jay, M. 2007. Triphoridae (Mollusca: Gastropoda) of Reunion Island (Indian Ocean): Types revisited. *Novapex* 7(1): 31–42.
- Jousseaume, F.P. 1898. Triphoridae de la Mer Rouge. *Bulletin de la Société Philomathique de Paris* 1896–1897: 71–77.
- Martens, E. von. 1880. Beiträge zur Meeresfauna der Insel Mauritius und der Seychellen. Mollusken. Verlag der Gutmann'schen Buchhandlung, Otto Enslin, Berlin. 194 pp.
- Severns, M. 2011. Shells of the Hawaiian Islands. Conchbooks, Hackenheim. 564 pp.
- Viader, R. 1937. Revised catalogue of the testaceous Mollusca of Mauritius and its dependencies. *Mauritius Institute Bulletin* 1(2): 1–111.

Records of the Hawaii Biological Survey for 2021. Edited by Neal L. Evenhuis. *Bishop Museum Occasional Papers* 142: 39–48 (2022)

# Angiostrongylus cantonensis in Hawai'i: updated records and distributions of gastropod hosts on Maui, Moloka'i and Lāna'i<sup>1</sup>

LAUREN A. NGUYEN, JAYNEE R. KIM, KELLI L. DELEON

Hawaii Biological Survey, Bishop Museum, 1525 Bernice Street, Honolulu, Hawai'i 96817-2704, USA; emails: lnguyen1@upenn.edu, jaynee@hawaii.edu, kelli.deleon@bishopmuseum.org

TRICIA C. GOULDING

Smithsonian Institution, National Museum of Natural History, P.O. Box 37012, MRC 163, Washington, D.C. 20013, USA; email: tc.goulding@gmail.com

CHRISTOPHER S. HOBBS

Hawaii Biological Survey, Bishop Museum, 1525 Bernice Street, Honolulu, Hawai'i 96817-2704, USA; email: cshobbs13@gmail.com

HANNA A. KULVICKI

University of Vienna, Center for Molecular Biology, Dr. Bohr-Gasse 9, 1030 Vienna, Austria; email: hanna@element-q.com

NORINE W. YEUNG, KENNETH A. HAYES

Hawaii Biological Survey, Bishop Museum, 1525 Bernice Street, Honolulu, Hawai'i 96817-2704, USA; emails: norine@bishopmuseum.org, kenneth.hayes@bishopmuseum.org

Abstract. The Hawaiian Islands are a hotspot for the emerging infectious disease known as neuroangiostrongyliasis, caused by the parasitic nematode *Angiostrongylus cantonensis*. Gastropods are intermediate hosts of this parasite, and this study provides an update to the distributions of non-native gastropod hosts of *A. cantonensis* on the islands of Moloka'i, Lāna'i and Maui. Of the 29 gastropod species screened, *A. cantonensis* was detected in six (*Lissachatina fulica, Paropeas achatinaceum, Parmarion martensi, Cornu aspersum, Ambigolimax* cf. *nyctelius, Laevicaulis alte*), with *L. fulica* and *P. achatinaceum* as new host records for Moloka'i and Lāna'i, respectively. *Ambigolimax* cf. *nyctelius* is tentatively a newly recorded host of *A. cantonensis*. These updated data on the distributions of hosts for *A. cantonensis* contribute to the development of monitoring and effective management actions aimed at reducing the spread of the disease.

Keywords: Parasite, invasive species, snail, nematode, Pacific Islands, rat lungworm

#### **INTRODUCTION**

Angiostrongylus cantonensis, commonly referred to as the rat lungworm (RLW), is a parasitic nematode that causes the disease, eosinophilic meningitis in several groups of vertebrates, including humans (Diaz 2010). Rats are the definitive hosts and snails are intermediate hosts for the parasite, and both hosts are necessary in the life cycle of the parasite. Humans, other mammals, and birds are accidental hosts and can become ill after ingestion of the third-stage larvae, which are primarily found in the intermediate hosts.

<sup>1.</sup> Contribution No. 2022-002 to the Hawaii Biological Survey.

Infection typically occurs from accidental or intentional consumption of raw or undercooked gastropods (Cowie 2013, Kim *et al.* 2014), or less commonly from paratenic hosts such as fish, frogs, and crustaceans, carrying third-stage larvae (Qvarnstrom *et al.* 2007). Originally described from East Asia, *A. cantonensis* probably spread to the Hawaiian Islands via hosts that were unintentionally transported on ships (Kliks & Palumbo 1992) and was first documented in the Hawaiian Islands in 1961 (Horio & Alicata 1961) based on observations in 1960 reported by Ash (1962). Subsequently, the parasite has been reported from all six major Hawaiian Islands (Kim *et al.* 2014). Between 2007 and 2017, 82 cases of RLW were reported (Johnston *et al.* 2019) and an additional 17 more cases from 2017 to 2020 (Hawai'i DOH).

As of 2019, the total number of known snail hosts for *A. cantonensis* in Hawai'i was 22 (Kim *et al.* 2014, Yeung *et al.* 2018, Cowie *et al.* 2019). The development of effective control measures for the parasite and thus reduction of incidences of disease must be predicated on an accurate understanding of the distributions of its hosts, particularly those that carry the infective third stage larvae (Kim *et al.* 2014). As such, continued monitoring and updated survey data for the gastropod hosts of *A. cantonensis* are imperative (Diaz 2010). An increase in the number of reported cases on Maui (Cowie *et al.* 2018) prompted a need for additional surveys on Maui Nui (i.e. Maui, Lāna'i and Moloka'i; excluding Kaho'olawe), and herein we report the results from these surveys and updated information on the distribution of infected RLW intermediate hosts on Maui Nui.

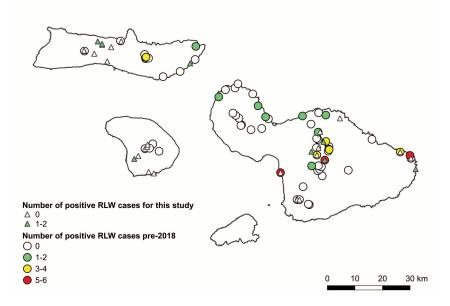
# METHODS

#### **Specimen Collection**

Between November 2018 and June 2019, 23 sites were surveyed for non-native gastropods; ten on Moloka'i, seven on Lāna'i and six on Maui. Sites targeted for surveys were all < 700 m in elevation, since range modeling indicates most snails infected with RLW are restricted to low-mid elevations (Kim *et al.* 2018). Survey protocols followed Cowie *et al.* (2008) for agricultural and horticultural facilities while those conducted outside these facilities (e.g. forest reserves) followed Durkan *et al.* (2013). All non-native snails at each site were collected, euthanized with boiling water (Fukuda *et al.* 2008), fixed and preserved in 95% ethanol and vouchered in the Bishop Museum Malacology collection (BPBM 287093–287105, 287107–287122, 287124, 287126–287130, 287139 –287149, 287158–287162, 287164–287172, 287174, 287176, 287179, 287180, 287182, 287183, 287186–287188, 287222, 287342–287345, 287348, 287350–287358, 287363–287377, 288380, 288381). An additional 15 specimens collected during seven previous surveys by Yeung *et al.* (2018) were also tested (BPBM 284181, 284186, 284189, 284195, 284196, 284213, 284214, 284232, 284237, 286897), bringing the total number of sites analyzed to 30.

# **DNA Extraction and Rat Lungworm Screening**

Total genomic gDNA was extracted from up to eight specimens per species from each site, and these samples were screened for RLW using PCR of the ITS1 locus following Kim *et al.* (2014). All samples that tested positive, and a random sample of 20% of all negatives, were re-tested to verify results. Tissue and gDNA are vouchered in the cryorepository of the Pacific Center for Molecular Biodiversity at the Bishop Museum (PCMB50988, PCMB50989, PCMB53807–PCMB53810, PCMB53812, PCMB53816, PCMB56544–PCMB56933).



**Figure 1.** Map of sites surveyed on Maui Nui for non-native snail hosts of rat lungworm (RLW). Circles are historical data from Kim *et al.* (2014) and Yeung *et al.* (2018), and triangles are data from the present study. Map created in QGIS v. 3.10.

# RESULTS

Surveys of 30 sites across the three islands (Fig. 1) yielded 979 non-native snails representing 29 species, of which 398 specimens were screened (Table 1). One of the 30 sites had previously been surveyed in October 2004 and was revisited in November 2018. Eight of the 30 sites contained snails that tested positive for RLW: three on Moloka'i, one on Lāna'i and four on Maui (Fig. 1). Twelve individuals representing six species (*Lissachatina fulica, Paropeas achatinaceum, Parmarion martensi, Cornu aspersum, Ambigolimax* cf. *nyctelius, Laevicaulis alte*) tested positive for *A. cantonensis*, and all six species except *A.* cf. *nyctelius* were previously reported as hosts of the nematode (Kim *et al.* 2014, Yeung *et al.* 2018). However, *L. fulica* and *P. achatinaceum*, as RLW intermediate hosts, are new island records for Moloka'i and Lāna'i, respectively, and *A.* cf. *nyctelius* is a potentially newly recorded host of *A. cantonensis* and new state record for the occurrence of this species, pending confirmation of the identification. Accounts of the six species that tested positive are provided below.

Achatinidae

Lissachatina fulica (Bowdich, 1822)

# New Island Record for Gastropod Host on Moloka'i

*Lissachatina fulica* was first recorded in Hawai'i in 1936 and is present across the main Hawaiian Islands (Cowie 1998, Gerlach *et al.* 2021). Kim *et al.* (2014) reported 11% of

are given, as well as total number of individuals screened, with the number of individuals that tested positive for A. cantonensis in parentheses. Catalog numbers for each lot (BPBM) are provided next to the number of specimens collected, screened, and individuals that tested positive for A. cantonensis (collected/screened/positive). Table 1. List of all species that were tested for Angiostrongylus cantonensis in this study. Total number of individuals collected for each species with number of sites in parentheses

				Moloka'i			Lāna'i			Maui	
			n = collected		n = screened $n = collected$	n = collected		n = screened $n =$ collected	= collected		n = screened
Family	Genus	Species	(n = sites)	BPBM	(n = positive)	(n = sites)	BPBM	(n = positive) $(n = sites)$	(n = sites)	BPBM	(n = positive)
Achatinidae	Allopeas	clavulinum	23 (3)	287103 (5/4/0) 287120 (6/3/0) 287139 (12/4/0)	11 (0)	11 (3)	287165 (6/3/0) 387270 (2/1/0) 287203 (3/3/0)	(0) 2	8 (1)	287376 (8/6/0)	6 (0)
				287093 (19/5/0) 287100 (7/5/1)							
				287118 (27/5/0) 287126 (12/5/0)			287158 (4/4/0) 287174 (6/5/0)				
Achatinidae	Lissachatina fulica	fulica	(9) 69	287130 (2/2/2) 287140 (2/2/0)	24 (3)	48 (4)	287186 (2/2/0) 287199 (36/5/0)	16(0)	4(1)	287342 (4/4/1)	4 (1)
							287171 (1/1/0) 287193 (2/1/0) 287204 (1/1/0)			287358 (2/1/0)	
Achatinidae	Opeas	hamense	1 (1)	288381 (1/1/0) 287095 (10/5/0)	1 (0)	6 (4)	287211 (2/2/0)	5 (0)	3 (2)	287372 (1/1/0)	2 (0)
				287108 (8/2/0) 287116 (69/5/0) 287128 (80/5/0) 287147 (1/1/0)			287166 (13/5/0) 287172 (5/4/1) 287179 (3/3/0)			284189 (2/2/0) 287353 (3/2/0) 287363 (8/8/0)	
Achatinidae	Paropeas	achatinaceum	170 (7)	287146 (1/1/0) 288380 (1/1/0) 287066 (1/1/0)	20 (0)	32 (5)	287194 (4/3/0) 287205 (7/5/0)	20 (1)	17 (5)	287371 (1/1/0) 287377 (3/3/0)	16(0)
:	-			287109 (1/1/0) 287109 (7/5/0) 287121 (4/4/0)		-		ŝ.	é	284232 (1/1/0)	ŝ
Achatinidae	Subulina	octona	13 (4)	287147 (1/1/0)	11 (0)	1(1)	287180 (1/1/0)	1 (0)	5 (2)	287364 (4/3/0) 287343 (9/5/0)	4 (0)
A minimaridae Derocence	Davocarde	avan	13 (2)	287113 (10/5/0) 287144 (3/3/0)	00.8	W1	0/1/1/0/1282	1.001	74 (3)	287350 (1/1/0) 287354 (14/5/0)	100 11
A 11 11 11	Derocerus	1111	(a) (a)	(0)(C)() ++1107	(o) o	() () -	(011) (01107	(0) 1		(0)()+1)+()+0)	(o) 11
Agriolimacidae Deroceras	Deroceras	rencuanum	(n) n		(0) 0	(0) 0		(0) 0	(i) (i)	(0/1//) 061407	(0)
Ampullaridae	Pomacea	canaliculata	(0) 0		0(0)	(1) [1]	287216(11/2/0)	2 (0)	0(0)		0 (0)
Ariophantidae	Parmarion	martensi	0 (0)		0 (0)	0 (0)	287160 (2/1/0) 287168 (1/1/0) 287187 (21/5/0)	0 (0) 0	13 (1)	287366 (13/5/2)	5 (2)
Assimineidae	Cyclotropis sp.	sp.	15 (1)	287114 (15/5/0)	5 (0)	45 (4)	287200 (21/5/0)	12 (0)	1(1)	287367 (1/1/0)	1 (0)
				287101 (7/3/0) 287101 (7/3/0) 287115 (1/1/0) 287115 (1/1/0) 287119 (2/2/0)			287161 (25/5/0) 287169 (3/3/0)			284181 (13/3/0) 287344 (14/7/0) 287351 (2/2/0)	
Bradybaenidae Bradybaena similaris	Bradybaena	similaris	53 (8)	287127 (2/2/0)	24 (0)	60 (3)	287188 (32/5/0)	13 (0)	34 (4)	287355 (5/5/0)	17 (0)

				Moloka'i			Lāna'i			Maui	
Family	Genus	Species	n = collected (n = sites)	BPBM	n = screened $n = $ collected (n = positive $)$ $(n = $ sites $)$	n = collected (n = sites)	BPBM	n = screened $n = $ collecte (n = positive $)$ $(n = $ sites $)$	n = screened $n =$ collected ( $n =$ positive) ( $n =$ sites)	BPBM	n = screened (n = positive)
				287141 (1/1/0) 287145 (7/5/0)					~		
Chronidae	Kaliella	dol iolum	2 (1)	287102 (2/2/0)	2 (0)	8 (1)	287162 (8/5/0)	5 (0)	0 (0)	(U/6/2/ C16/06	0 (0)
Euconulidae	Kororia	cf. palaensis	0 (0)	287099 (2/2/0)	0 (0)	0 (0)		0 (0)	14 (2)	287369 (8/5/0)	7 (0)
Gastrodontidae Zonitoides	Zonitoides	arboreus	5 (3)	287124 (1/1/0) 287149 (2/2/0)	5 (0)	2 (1)	287198 (2/2/0)	2 (0)	0 (0)	(0) I/ I/ az czac	0 (0)
Helicarionidae	Ovachlamys fulgens	fulgens	0 (0)		0 (0)	0 (0)		0 (0)	11 (2)	28/368 (1/1/0) 287374 (10/5/0) 284196 (4/1/1)	6 (0)
-	ç		Q		ŝ	ŝ		ŝ	í,	284237 (5/1/0) 287345 (2/2/0) 287352 (3/3/0)	
Limacidae	Ambigalimax	Corna aspersum Ambigalimax cf. nvctelius	(0) 0		(0) 0 (0) 0	(0) 0		000	(c) c1 3 (1)	287357 (3/3/1)	3(I) 3(I)
	•		(1)			(-) -					
Philomycidae	Meghimalium bilin ealum	nbilineatum	(0) 0		(0) 0	(0) 0		(0) 0	(1) c	286897 (6/1/0) 286897 (6/1/0) 284214 (4/1/0)	(n) c
Philomycidae	Pallifera	sp.	0 (0)		0 (0)	1(1)	287190 (1/1/0)	1 (0)	12 (3)	287370 (2/2/0)	4 (0)
Physidae		sp.	0 (0)		0 (0)	9 (1)	287202 (9/5/0)	5 (0)	0 (0)		0 (0)
Planorbidae	Planorbella trivolvis	trivolvis	0 (0)	787008 (4/3/0)	0 (0)	5 (1)	287217 (5/4/0) 287183 (1/1/0)	4 (0)	0 (0)		0 (0)
Pristilomatidae Havaiia	Hawaija	minuscula	7(3)	287112 (2/1/0) 287112 (2/1/0)	(0) 5	3(3)	287197 (1/1/0) 2877147 (1/1/0) 287714 (1/1/0)	3 (0)	000		0000
	1					66	(0.1.1.2) . 12 102	6			
Sagaidae	Lacteotuna	seiemna	(n) n		(n) n	(I) 7	287210 (14/3/0)		(n) n		(n) n
Spiraxidae	Euglandina	rosea	0 (0)	287110 (1/1/0)	0 (0) 0	31 (1)	287222 (17/5/0) 287195 (17/5/0)	8(0)	0 (0)		0 (0) 0
Succineidae	Succinea	unicolor	7 (2)	287117 (6/1/0)	2 (0)	18 (2)	287206 (1/1/0)	6 (0)	(0) (0)		0 (0)
Thiaridae	Melanoides	tuberculata	0 (0)		0 (0)	24 (2)	28/207 (11/2/0) 287218 (13/5/0)	10 (0)	0 (0)		0 (0)
Veronicellidae Laevicaulis	Laevicaulis	alte	11 (3)	287097 (7/5/2) 287104 (3/3/1) 287111 (1/1/0)	9 (3)	0(0)		0 (0)	9 (I)	287348 (9/5/0)	5 (0)
toonicalla Vincenta	Vanomioalla	au komeie	13 (A)	287105 (3/3/0) 287122 (1/1/0) 287143 (3/3/0) 287148 (6/5/0)	00 61	00.00	287167 (5/5/0) 287182 (4/4/0) 287196 (11/5/0) 287208 (2/2/0)	00.91	10 (2)	284186 (5/3/0) 287365 (2/2/0) 287373 (12/5/0)	100001
	numper of the		E e e	(0)(0)) 011107	(o) 71	(F) 77	(0.777) 007107		(c) (c)	(0)()(1)) () () () ()	
veruginidae	Udstrocopia servius	Servius	0.00		000	(1) 00	(D/C/CC) +01/07				

(continued)
his study
<i>cantonensis</i> in tl
Angiostrongylus
l for A
vere testec
that v
species
list of all
1.1
Table

individuals (2 individuals from Kaua'i, 3 from O'ahu and 2 from Maui) tested positive for RLW across the six major Hawaiian Islands. Similar levels of infection, 10% (1 of 10), were reported for *L. fulica* on Maui (Yeung *et al.* 2018). In this study 121 *L. fulica* were collected from six sites on Moloka'i (BPBM 287093, 287100, 287118, 287126, 287130, 287140), four sites on Lāna'i (BPBM 287158, 287174, 287186, 287199) and one site on Maui (BPBM 287342). Of these, 44 *L. fulica* were screened for RLW, and 4 (9%; BPBM 287100, 287130, 287342) tested positive. The prevalence of infection differed among islands (Table 1): 13% on Moloka'i (3 of 24), 0% on Lāna'i (0 of 16), and 25% on Maui (1 of 4).

# Paropeas achatinaceum (Pfeiffer, 1846)

# New Island Record for Gastropod Host on Lāna'i

*Paropeas achatinaceum* was first recorded in Hawai'i in 1904 (Cowie 1997) and is now found throughout the main Hawaiian Islands (Hayes *et al.* 2007). Kim *et al.* (2014) reported 4% of individuals (2 from Kaua'i and 1 from Hawai'i) tested positive for RLW across the six major Hawaiian Islands. None of the specimens that were screened by Yeung *et al.* (2018) tested positive. In the current study, 219 *P. achatinaceum* were collected from seven sites on Moloka'i (BPBM 287095, 287108, 287116, 287128, 287142, 287146, 288380) and five sites each on Lāna'i (BPBM 287166, 287172, 287179, 287194, 287205) and Maui (BPBM 284189, 287353, 287363, 287371, 287377). Of these, 56 individuals were screened for RLW with only 1 of 20 (5%; BPBM 287172) from Lāna'i testing positive and 0% from Maui (0 of 16) or Moloka'i (0 of 20).

# Ariophantidae

# Parmarion martensi (Simroth, 1893)

Thirteen *P. martensi* were collected from one site on Maui (BPBM 287366). This species was first recorded on O'ahu in 1996 and has only been observed on the islands of Hawai'i, O'ahu, and Maui (Cowie 1998, Cowie *et al.* 2008, 2018). Kim *et al.* (2014) reported that 68% of individuals from O'ahu and Hawai'i (2 from O'ahu and 11 from Hawai'i) tested positive for *A. cantonensis*, and Yeung *et al.* (2018) reported that 31% of individuals (5 of 16) on Maui tested positive for the parasite. In this study, 40% (2 of 5) tested positive (BPBM 287366).

# Helicidae

# Cornu aspersum (Müller, 1774)

*Cornu aspersum* was first recorded in Hawai'i in 1952 (Cowie 1997) and is now known to be established only on Maui and Hawai'i (Yeung *et al.* 2018). None of the specimens that were screened by Kim *et al.* (2014) tested positive, while Yeung et al. (2018) reported 20% of individuals (2 of 10) as positive for the parasite. For this study, a total of 15 specimens were collected from five sites on Maui (BPBM 284196, 284237, 287345, 287352, 287356), of which 13% (1 of 8) tested positive (BPBM 284196).

# Limacidae

Ambigolimax cf. nyctelius (Bourguignat, 1861)

# Possible New Record of Gastropod Host

The specimens screened for this study were tentatively identified as *Ambigolimax* cf. *nyctelius*, and once confirmed this will make it a new host of rat lungworm and constitute

a new state record for this non-native snail. In this study, three specimens from one site on Maui were collected, and one tested positive (33%; BPBM 287357).

# Veronicellidae

# Laevicaulis alte (Férussac, 1822)

*Laevicaulis alte* was first recorded in the Hawaiian Islands in 1900 (Cowie 1998) but can now be found on six of the largest main Hawaiian Islands, excluding Ni'ihau or Kaho'olawe (Hayes *et al.* 2007, Cowie *et al.* 2008). Kim *et al.* (2014) reported that 30% of individuals (1 from Kaua'i, 4 from O'ahu, 1 from Moloka'i, 3 from Maui and 4 from Hawai'i) tested positive across the six major Hawaiian Islands and Yeung *et al.* (2018) reported that only 22% of individuals (2 of 9) on Maui tested positive for *A. cantonensis*. In the current study, 21% (3 of 14) of individuals screened tested positive for *A. cantonensis* (BPBM 287097, 287104) out of 20 total individuals collected (BPBM 287097, 287104, 287111, 287348). The percentage of individuals found to be infected with *A. cantonensis* varies by island: all 3 individuals that tested positive were from Moloka'i with 33% of individuals (3 of 9) testing positive, and none of the specimens (0 of 5) collected from Maui were found to carry *A. cantonensis*. Although *Laevicaulis alte* is established on Lāna'i, no individuals were found there during the recent surveys.

#### DISCUSSION

The Hawaiian Islands, with their warm, tropical climate, are vulnerable to outbreaks of emerging infectious diseases like eosinophilic meningitis (Diaz 2010, Horio & Alicata 1961). As large numbers of gastropod species continue to be inadvertently transported around the world, it is expected that A. cantonensis will continue to spread to new places along with its intermediate hosts (Lafferty 2009, Iwanowicz et al. 2015). Snails at three new sites on Moloka'i, one on Lāna'i and three on Maui tested positive for A. cantonensis, and while infected Lissachatina fulica and Paropeas achatinaceum have previously been recorded in the Hawaiian Islands, this is the first record for Moloka'i and Lāna'i, respectively. Yeung et al. (2018) first recorded Cornu aspersum as a host, with two specimens from Maui testing positive for the parasite. In this study, an additional C. aspersum specimen from the same site tested positive. There were no instances of snails testing positive from sites on Maui where no snails had tested positive before this study. However, surveys of new sites revealed additional rat lungworm hosts. The detection of the spread geographically and to new hosts was possible only through ongoing and expanded surveys and testing, highlighting the critical need for continued monitoring across the islands. Such data are necessary for accurate estimates of the distribution of this parasite and for understanding its potential impacts.

Surprisingly, although there are several snail species on Lāna'i that are known to carry the parasite on other islands, our current surveys and testing detected *Angiostrongylus cantonensis* in only one of the snails from Lāna'i. Although we have no well-supported explanation for its low prevalence there, it may be because Lāna'i is in the rain shadow of Maui, and receives less rainfall than other islands (Leopold 1948), and may be less suitable for *A. cantonensis*, as the parasite appears to proliferate in wetter, warmer conditions (Kim *et al.* 2018). Environments with higher precipitation facilitate the transfer of the nematode parasite to its hosts better because the wetter conditions support parasite larvae persistence in rat feces, possibly protecting them from desiccation (Kim *et al.* 2018). Alternatively, our limited sampling may affect our

ability to detect the parasite at low thresholds, and additional testing is needed to evaluate the presence/absence and distribution of *A. cantonensis* hosts on Lāna'i. In this study, *Ambigolimax* cf. *nyctelius* is tentatively identified as a new gastropod host of *A. cantonensis* pending confirmation of the identification, increasing the total in the state to 23 known species of snails that serve as intermediate hosts for the parasite. These results should be supported with additional testing to ensure an up-to-date record of gastropod vectors, as it is impossible to determine whether the lack of new species is due to limited spread of the parasite across species or limited testing capability.

As the number of sites containing hosts infected with *A. cantonensis* increases, the probability of eosinophilic meningitis outbreaks also increases. Furthermore, rising global temperatures will increase the availability of suitable habitat, expanding the range in which intermediate hosts and the parasite can thrive (Kim *et al.* 2018). In the Hawaiian Islands, and globally, it is essential to build on our knowledge of non-native molluscs and their distribution to inform proper management of these species, as this information is vital to maintaining public health and functioning ecosystems. Many of the sites containing snails infected with *A. cantonensis* include farms, nurseries, and places with high human traffic, and if food products from these facilities are not sanitized appropriately, accidental hosts (e.g. humans) risk ingesting carriers of *A. cantonensis* and contracting the rat lungworm disease (Qvarnstrom *et al.* 2007).

# ACKNOWLEDGEMENTS

This study was supported by grants from the Hawai'i Community Foundation (via Adam Radford, Maui Invasive Species Council), U.S. Department of Agriculture, Cooperative Agricultural Pest Survey program to NWY and KAH, National Science Foundation grants to NWY, KAH, John Slapcinsky (DEB-165254, 1656231) and to NWY, KAH (DBI-1561774). We thank Glenn Teves, Keahi Bustamente, Jamie Tanino, David Sischo, Rachel Sprague, John Sprague, Jerome Sunio and Lily Evans for assistance with specimen collecting and processing.

# LITERATURE CITED

- Ash, L.R. 1962. The helminth parasites of rats in Hawaii and the description of *Capillaria traverae* sp. n. *Journal of Parasitology* 48(1): 66–68.
- Cowie, R.H. 1997. Catalog and bibliography of the nonindigenous nonmarine snails and slugs of the Hawaiian Islands. *Bishop Museum Occasional Papers* 50: 1–66.
- **Cowie**, **R.H**. 1998. Patterns of introduction of non-indigenous non-marine snails and slugs in the Hawaiian Islands. *Biodiversity and Conservation* **7**: 349–368.
- Cowie, R.H., Hayes, K.A., Tran, C.T. & Meyer, W.M., III. 2008. The horticultural industry as a vector of alien snails and slugs: widespread invasions in Hawaii. *International Journal of Pest Management* 54: 267–276.
- Cowie, R.H. 2013. Pathways for transmission of angiostrongyliasis and the risk of disease associated with them. *Hawaii Journal of Medicine and Public Health* 72(6) (Suppl 2): 70–74.
- Cowie, R.H., Hayes, K.A., Kim, J.R., Bustamente, K.M. & Yeung, N.W. 2018. Parmarion martensi Simroth, 1893 (Gastropoda: Ariophantidae), an intermediate host of Angiostrongylus cantonensis (rat lungworm), on Maui. Bishop Museum Occasional Papers 123: 7–10.

- Cowie, R.H., Rollins, R.L., Medeiros, M.C.I. & Christensen, C.C. 2019. New records of Clausiliidae: *Tauphaedusa tau* (Boettger, 1877) (Gastropoda: Heterobranchia) on O'ahu, Hawaiian Islands, and the first global record of infection of a clausiliid land snail with *Angiostrongylus cantonensis* (Chen, 1935), the rat lungworm. *Bishop Museum Occasional Papers* 126: 11–18.
- Diaz, J.H. 2010. The helminthic eosinophilic meningitides: emerging zoonotic parasitic diseases worldwide. *Tropical Medicine and Health* 38(4): 115–126.
- Durkan, T.H., Yeung, N.W., Meyer, W.M., III, Hayes, K.A. & Cowie, R.H. 2013. Evaluating the efficacy of land snail survey techniques in Hawaii: implications for conservation throughout Pacific. *Biodiversity and Conservation* 22: 3223–3232.
- Fukuda, H., Haga, T. & Tatara, Y. 2008. Niku-nuki: a useful method for anatomical and DNA studies on shell-bearing molluscs. Zoosymposia 1: 15–38.
- Gerlach, J., Barker, G.M., Bick, C.S., Bouchet, P., Brodie, G., Christensen, C.C., Collins, T., Coote, T., Cowie, R.H., Fiedler, G.C., Griffiths, O.L., Vincent Florens, F.B., Hayes, K.A., Kim, J., Meyer, J.-Y., Meyer III, W.M., Richling, I., Slapcinsky, J.D., Winsor, L. & Yeung, N.W. 2021. Negative impacts of invasive predators used as biological control agents against the pest snail *Lissachatina fulica:* the snail *Euglandina 'rosea'* and the flatworm *Platydemus manokwari. Biological Invasions* 23(4): 997–1031.
- Hawai'i Department of Health Disease Outbreak Control Division. Angiostrongyliasis (Rat Lungworm). Available at: https://health.hawaii.gov/docd/disease\_listing/rat-lungworm-angiostrongyliasis/ (Accessed 29 April 2021).
- Hayes, K.A., Tran, C.T. & Cowie, R.H. 2007. New records of alien Mollusca in the Hawaiian Islands: non-marine snails and slugs (Gastropoda) associated with the horticultural trade. *Bishop Museum Occasional Papers* 96: 54–63.
- Hollingsworth, R.G., Kaneta, R., Sullivan, J.J., Bishop, H.S., Qvarnstrom, Y., da Silva, A.J. & Robinson, D.G. 2007. Distribution of *Parmarion* cf. *martensi* (Pulmonata: Helicarionidae), a new semi-slug pest on Hawai'i Island, and its potential as a vector for human angiostrongyliasis. *Pacific Science* 61(4): 457–467.
- Horio, S.R. & Alicata, J.E. 1961. Parasitic meningo-encephalitis in Hawaii. A new parasitic disease of man. *Hawaii Medical Journal* 21(2): 139–140.
- Iwanowicz, D.D., Sanders, L.R., Schill, W.B., Xayavong, M.V., da Silva, A.J., Qvarnstrom, Y. & Smith, T. 2015. Spread of the rat lungworm (*Angiostrongylus cantonensis*) in giant African land snails (*Lissachatina fulica*) in Florida, USA. *Journal of Wildlife Diseases* 51(3): 749–753.
- Johnston, D.I., Dixon, M.C., Elm, J.L., Jr., Calimlim, P.S., Sciulli, R.H. & Park, S.Y. 2019. Review of cases of angiostrongyliasis in Hawaii, 2007–2017. *The American Journal of Tropical Medicine and Hygiene* 101(3): 608–616.
- Kim, J.R., Hayes, K.A., Yeung, N.W. & Cowie, R.W. 2014. Diverse gastropod hosts of *Angiostrongylus cantonensis*, the rat lungworm, globally and with a focus on the Hawaiian Islands. *PLOS ONE* 9(5): e94969.
- Kim, J.R., Wong, T.M., Curry, P.A., Yeung, N.W., Hayes, K.A. & Cowie, R.H. 2018. Modelling the distribution in Hawaii of *Angiostrongylus cantonensis* (rat lungworm) in its gastropod hosts. *Parasitology* 146(1): 42–49. [online; print version 2019] https://doi.org/10.1017/S0031182018001026.

- Kliks, M.M. & Palumbo, N.E. 1992. Eosinophilic meningitis beyond the Pacific Basin: the global dispersal of a peridomestic zoonosis caused by *Angiostrongylus cantonensis*, the nematode lungworm of rats. *Social Science and Medicine* 34(2):199–212.
- Lafferty, K.D. 2009. The ecology of climate change and infectious diseases. *Ecology* **90**(4): 888–900.
- Leopold, L.B. 1948. Diurnal weather patterns on Oahu and Lanai, Hawaii. Pacific Science 2: 81–95.
- Qvarnstrom, Y., Sullivan, J.J., Bishop, H.S., Hollingsworth, R. & Silva, A.J. da 2007. PCR-based detection of *Angiostrongylus cantonensis* in tissue and mucus secretions from molluscan hosts. *Applied and Environmental Microbiology* 73(5): 1415–1419.
- Yeung, N.W., Kim, J.R. & Hayes, K.A. 2018. Rat lungworm (Angiostrongylus cantonensis) in Hawai'i: updated host gastropod records and distributions on Maui. Bishop Museum Occasional Papers 123: 19–24.

Records of the Hawaii Biological Survey for 2021. Edited by Neal L. Evenhuis. *Bishop Museum Occasional Papers* 142: 49–74. (2022)

# Eleven New Records of Lepidoptera in the Hawaiian Islands including corrections to the Hawaiian Terrestrial Arthropod Checklist

KYHL A. AUSTIN<sup>1</sup> & DANIEL RUBINOFF

Department of Plant and Environmental Protection Sciences, University of Hawai'i at Mānoa, Gilmore Hall, 3050 Maile Way, Honolulu, Hawai'i, 96822, USA

Eleven new state records of Lepidoptera are reported for Hawai'i along with 63 new island records of previously introduced species. A complete list of taxonomic changes and corrections to the Lepidoptera checklist in Nishida (2002) is presented (Table 1), including previous corrections by Matsunaga *et al.* (2019). Proposed changes to the establishment status of 32 species are presented alongside. A list of all species of Lepidoptera described from Hawai'i since 2002, as well as all new state records of Lepidoptera published since 2002 is provided (Table 2) to serve as a more complete supplement to Nishida (2002).

Information regarding the formerly known distribution in Hawai'i of species discussed herein is based on Nishida (2002) and subsequent publications (Giffin 2007; Giffin & Rowe 2007; Howarth & Preston 2002a, 2002b, 2006, 2007; Howarth *et al.* 2012; Matsunaga *et al.* 2019; Starr *et al.* 2004, 2006; Starr & Starr 2011, 2012). Identifications were made by the first author except where otherwise noted. Identifications were based on external morphology and genitalia dissections. Specimens were compared with illustrations and figures in the published literature as well as through comparisons with material in the Bernice Pauahi Bishop Museum (BPBM), Hawai'i Department of Agriculture (HDOA), and the University of Hawai'i Insect Museum, University of Hawai'i at Mānoa (UHIM). Voucher specimens and other examined material are deposited in the aforementioned three collections.

# Blastobasidae

#### Blastobasis inana (Butler)

Although originally described from Hawai'i, this species has been collected widely across the Pacific, and is probably not part of the native fauna. Zimmerman (1978) considered it introduced and examined specimens from Hawai'i Island, Lāna'i, and O'ahu. We report it from Kaua'i for the first time. It likely occurs on all the main islands except perhaps Kaho'olawe and Ni'ihau.

*Material examined.* **Kaua'i**:  $2\beta$ , Nā Pali-Kona For[est] Res[erve], Koai'e Valley, nr. Piwa Exclosure Area; 22.1000, -159.6111; 560 m; 12–13 Oct 2021; K.A. Austin; LED bucket trap (UHIM).  $1\beta$ , same as previous except 22.1007, -159.6103; 565 m (UHIM).

#### Cosmopterigidae

#### Asymphorodes dimorpha (Busck)

#### New island record

New island record

Zimmerman (1978) reported this species from almost all the Hawaiian Islands: Ni'ihau, O'ahu, Moloka'i, Maui, Lāna'i, Hawai'i, Nihoa, Necker, Pearl and Hermes, Midway, and

<sup>1.</sup> Corresponding author: kaaustin@hawaii.edu

Kure. He also examined specimens from elsewhere in the Pacific. Curiously though, he did not examine any from Kaua'i (he wrote, "probable, but I have no record."). Nishida (2002) followed Zimmerman (1978) in omitting Kaua'i. We therefore report this species from Kaua'i for the first time.

Material examined. Kaua'i: 13, 19, McBryde Fld. 210; 19 Nov 1992; ex. coffee; V. Chang (HDOA).

# Crambidae

#### Asciodes quietalis (Walker)

The earliest records of this species in Hawai'i are a series of nine specimens reared from Bougainvillea (Nyctaginaceae) on O'ahu in 2017. James Hayden (Florida Department of Agriculture and Consumer Services) provided the initial ID, which was subsequently confirmed by M. Alma Solis (USDA-SEL). A photo of this species from Hawai'i Island was uploaded to iNaturalist in 2021 [link], suggesting this species is also established on that island. Asciodes quietalis was previously only known from Hispaniola and the Galápagos Islands (Landry 2016), but its actual range may be considerably wider because it is easily confused with Asciodes gordialis Guenée.

*Material examined.* **O'ahu**: 5, 4,  $P\bar{a}wa$ 'a; 2 Jun 2017; ex. *Bougainvillea* sp.; J.N. Matsunaga (HDOA).

# *Hellula undulalis* (Fabricius)

This introduced species is a significant pest of Brassicaceae. Nishida (2002) included records of it from all the main islands except Kaho'olawe and Ni'ihau. We report it from Kaho'olawe for the first time.

Material examined. Kahoʻolawe: 3<sup>(2)</sup>, Puʻu Moaʻulanui, 7 Mar 2013. 1<sup>(2)</sup>, Base of Moaʻulaiki; 20.56457, -156.58519; UV bucket trap; 7 iii 2013 (UHIM).

# Herpetogramma licarsisalis (Walker)

This introduced species is a pest of various grasses. Nishida (2002) recorded it from all the main islands except Kaho'olawe and Ni'ihau. We report it from Midway Atoll for the first time.

Material examined. Midway: 29, Sand Isle; 10 May [20]08; J.J. Le Roux, D. Rubinoff (UHIM).

# Herpetogramma sp. A

This species closely resembles Herpetogramma stultalis (Walker), known from South Korea, China, Japan, India, Sri Lanka, Pakistan, Malaysia, Papua New Guinea, Australia, the Democratic Republic of the Congo, and La Réunion (Park et al. 2016). However, subtle differences in the angle of the forewing postmedial line make this identification somewhat suspect (James Hayden, Florida Department of Agriculture and Consumer Services, pers. comm. 2022). The dissected genitalia do not allow recognition below the generic level. We choose to include it as *Herpetogramma* sp. A until a more precise identification can be made via molecular methods.

Material examined. Hawai'i: 13, Ha[wai'i] Vo[lcanoes] Nat[ional] Park, Kahuku Sect[ion], Lower Palm Trail; 771 m; 19.0888, -155.6926; 17-18 Mar 2021; D. Rubinoff, C. Doorenweerd, K. Austin, R. Rubinoff; UV bucket trap. KAA diss. #0688 (UHIM). O'ahu: 13, Round Top For[est] Res[erve], Mānoa Cliff Restoration Area; 21.3381, -157.8110; 560 m; 26-27 Nov 2021; K.A. Austin, K. Faccenda; UVLED light sheet (UHIM).

#### New state record

# New island record

New island record

# New state record

#### Nomophila noctuella (Denis & Schiffermüller) New island records

After some confusion in the earlier literature, Munroe (1973) confirmed that the species of *Nomophila* introduced to Hawai'i is *N. noctuella*, a polyphagous Palearctic and African species. Nishida (2002) reported it from Kaua'i, O'ahu, Moloka'i, Maui, and Hawai'i. We report it from Kaho'olawe, Lāna'i, and Midway Atoll for the first time.

*Material examined.* **Kaho'olawe**:  $1 \circlearrowleft$ , Kaukaukapapa, N20.53539, W156.569323; UV bucket trap; 5 Mar 2013; W. Haines, D. Rubinoff (UHIM). **Lāna'i**:  $1 \updownarrow$ , Munro Trail Head 16–17 May [20]07; WPT #15; Rubinoff, Eiben (UHIM).  $3 \circlearrowright$ ,  $2 \updownarrow$ , Munro Trail; N20°50.549, W156°54.585; wet area bl trap; 16–17 May [20]07; Rubinoff, Eiben (UHIM).  $2 \circlearrowright$ , Kānepu'u Pres[erve]; 2 Jul [20]05; W. Haines (UHIM). **Midway**: 1 individual [sex unknown], Eastern Island; 10 May [20]08; J.J. Le Roux, D. Rubinoff (UHIM).

# Orphanostigma haemorrhoidalis (Guenée) New island record & name change

This species was released in Hawai'i in 1956 to as a biological control agent for *Lantana camara* (Verbenaceae) (Funasaki *et al.* 1988). Nishida (2002) reported it from Kaua'i, O'ahu, Moloka'i, Maui, and Hawai'i. We report it from Lāna'i for the first time.

*Material examined.* Lāna<sup>4</sup>i: 1♂, 6 iii [20]08; 20.87560, -156.97836; P. Schmitz (UHIM). 1♂, Munro Trail; 3 Jul [20]05; W. Haines (UHIM). 2♂, TNC reserve; 20.87464, -156.97533; 548 m; 6 Mar [20]08; P. Schmitz, D. Rubinoff (UHIM).

#### Terastia sp. A

# New island record & name change

This species was first reported in Hawai'i in 1922 from O'ahu as *Terastia meticulosalis* Guenée (Swezey 1923) but has not been reported in the literature since. Zimmerman (1958b) wrote that "there is reason to doubt the species is established in our islands." Nishida (2002) listed it as *Terastia subjectalis* Lederer, presumably following Hampson (1899), who considered the Asian *T. subjectalis* Lederer synonymous with the American *T. meticulosalis* Guenée, but Nishida may have been unaware of Munroe (1995) who had validated both species. Sourakov *et al.* (2015) redescribed, figured, and diagnosed *T. meticulosalis* and *T. subjectalis* in addition to three other species in the genus. The species reported from Hawai'i does not appear to match any of those figured in Sourakov *et al.* (2015). Hawaiian specimens have never been dissected – Zimmerman (1958b) figured an adult and male and female genitalia from Mexican specimens of *T. meticulosalis*. We feel it is best to treat the Hawaiian taxon as *Terastia* sp. A until a more comprehensive revision has been completed. We report it from Maui for the first time.

*Material examined.* **Maui**: 3♂, Makena; 23 Sep 2011; ex. *Erythrina sandwicensis* seed pods; J. Yalemar (HDOA).

# Depressariidae

#### *Ethmia nigroapicella* (Saalmüller)

This introduced species feeds primarily on *Cordia subcordata* (Boraginaceae). Nishida (2002) reported it from Kaua'i, O'ahu, Maui, and Hawai'i. We report it from Moloka'i for the first time. It likely occurs on Lāna'i as well.

*Material examined.* **Moloka'i**: 1♂, Kaunakakai, Moloka'i Shores Apartments; 21.0800, -157.0565; 11 May 2021; 20 m; D. Rubinoff, K. Austin, C. Doorenweerd; hand collected indoors (UHIM).

#### New island record

# Dryadaulidae

# Dryadaula terpsichorella Busck

# New island record

Though described from the Hawaiian Islands and commonly known as the "Hawaiian Dancing Moth," Zimmerman (1978) treated it as an introduced species. It also has been reported from California, Florida, and many islands in the Pacific (Kawahara et al. 2011). Nishida (2002) reported it from O'ahu, Moloka'i, Maui, and Hawai'i. We report it from Kaua'i for the first time. It likely occurs on all the main islands.

Material examined. Kaua'i: 13, Nā Pali-Kona For[est] Res[erve], Koai'e Valley, nr. Piwa Exclosure Area; 22.1000, -159.6111; 560 m; 12-13 Oct 2021; K.A. Austin; LED bucket trap (UHIM).

# Erebidae

#### *Eublemma accedens* (Felder & Rogenhofer) New island record

This species was first collected in the Hawaiian Islands in 1960 (Davis, 1964). It has been reared from flower buds and leaves of Waltheria indica (Malvaceae). Nishida (2002) reported it from Kaua'i, O'ahu, Moloka'i, and Hawai'i; Howarth et al. (2012) reported it from Maui; Starr et al. (2006) reported it from Kaho'olawe. We report it from Lāna'i for the first time.

Material examined. Lāna'i: 13, 6 Mar [20]08; N20.87560°, W156.97836°; P. Schmitz (UHIM).

#### Galtara extensa (Butler)

This species was released in 2013 on Maui and Hawai'i Island to control the noxious weed Senecio madagascariensis (Asteraceae). It has been referred to in the recent literature as Secusio extensa (e.g., Ramadan et al. 2011, Krushelnycky et al. 2018) based on comments made by a collaborating taxonomist pending a revision of Secusio and Galtara (Ramadan et al. 2011). However, as the type species of Secusio (Secusio strigata Walker, 1854) is significantly different from both the type species of Galtara (Galtara purata Walker, 1863) and the species in question, which more closely resemble each other, we believe it is most appropriate to treat the introduced biocontrol species as Galtara extensa (Butler, 1880) pending a published revision of both genera.

# Hypena laceratalis Walker

This species was first introduced to Hawai'i in 1957 to control Lantana camara (Verbenaceae) (Davis & Krauss 1962). Nishida (2002) reported it from Kaua'i, O'ahu, Lāna'i, Maui, and Hawai'i Island. We report it from Kaho'olawe and Moloka'i for the first time.

Material examined. Kaho'olawe: 1♂, 1♀, Base of Moa'ulaiki; 20.56457, -156.58519; UV bucket trap; 7 Mar 2013 (UHIM). 1♂, 1♀, Wiliwili Grove; 6 Mar 2013 (UHIM). Moloka'i: 1♂, 1♀, Kamakou Preserve, Pēpē'ōpae Bog Boardwalk; 21.1183, -156.9041; 1230 m; 11-12 May 2021; K.A. Austin, C. Doorenweerd, D. Rubinoff; UV/LED bucket trap (UHIM).

# Euteliidae

#### *Targalla delatrix* (Guenée)

This species was first recorded in the Hawaiian Islands in 1964 (Beardsley 1979). Nishida (2002) included records from Kaua'i, O'ahu, Moloka'i, Maui, Hawai'i, and Pearl & Hermes Atoll. We report it from Lāna'i for the first time.

Material examined. Lāna'i: 13, Munro Trail; 3 Jul [20]05; W. Haines (UHIM).

# Name change

New island records

New island record

#### Gelechiidae

#### *Mesophleps adustipennis* (Walsingham)

This species has been reared from seeds of the highly invasive *Leucaena leucocephala* (Fabaceae) on O'ahu. It was first collected in the Wai'anae Mountains in 2020 but has since been collected throughout O'ahu. Specimens have also been collected in relatively intact native forest, suggesting that it may be feeding on *Acacia koa* as well. A photograph of an individual near Kalaoa on Hawai'i Island in November 2020 was uploaded to iNaturalist (https://www.inaturalist.org/observations/65455998), suggesting that it may also be established on that island. This species also occurs in the southern United States, Central America, South America, the Caribbean, and the Galápagos Islands, where it feeds on various fruits and seeds of Fabaceae (Li & Sattler 2012). It is the only species of *Mesophleps* in the Western Hemisphere.

*Material examined.* **O'ahu**: 1♂, Nānākuli Forest Reserve, Palikea Ridge Trail; D. Rubinoff, M. San Jose, J.B. Reil, K.A. Austin; 19 Nov 2020 (UHIM). 1♂, Ka'iwi Shoreline; 21.2947, -157.6613; larva coll. 25 Sep 2021, adult ecl. 2 Oct 2021; K.A. Austin, K. Faccenda. HOST: *Leucaena leucocephala* seed pod (UHIM). 2♂, Kuli'ou'ou Forest Reserve, west ridge; 21.3086, -157.7299; 260 m; 1–2 Oct 2021; K.A. Austin, K. Faccenda; LED bucket trap (UHIM). 2♂, same as previous except 21.3135, -157.7296; 410 m; K. A. Austin diss. #0630 (UHIM). 1♂, 'Ewa For[est] Res[erve], Mānana Ridge, inside fenced area; 21.4499, -157.8899; 560 m; 24–25 Nov 2021; K.A. Austin, K. Faccenda; LED bucket trap (UHIM). 1♀, same as previous except 21.4502, -157.8108; 565 m; 26–27 Nov 2021; K.A. Austin, K. Faccenda; LED bucket trap (UHIM). 1♂, same as previous, except 21.3379, -157.8108; 555 m (UHIM).

#### Geometridae

#### Chloroclystis sp. A

This species is superficially similar to some species of Australian *Chloroclystis* such as *C. pyrrholopha* Turner and *C. poliophrica* Turner. Males possess a unique patch of elongated scales along the basal half of the forewing costa. A more precise identification may require molecular methods. Species of *Chloroclystis* are known to feed on a wide variety of plant families (Robinson *et al.* 2010), so predicting its host range in Hawai'i is not possible at present.

*Material examined.* **O'ahu**:  $1^\circ$ ,  $1^\circ$ ,  $1^\circ$ , 'Ewa For[est] Res[erve], Mānana Ridge, inside fenced area; 21.4502, -157.8887; 575 m; 24–25 Nov 2021; K.A. Austin, K. Faccenda; LED bucket trap (UHIM).  $1^\circ$ , same as previous, except 21.4499, -157.8899; 560 m (UHIM).  $1^\circ$ , Pahole N[atural] A[rea] R[eserve], in gulch; 21.5146, -158.1931; 610 m; 18–19 Dec 2021; K.A. Austin, K. Faccenda, H. Szczygieł; LED light trap (UHIM).

#### Cyclophora nanaria (Walker)

This introduced species was first detected in Hawai'i in 1964 (Beardsley 1979). Nishida (2002) reported it from all of the main islands except Kaho'olawe and Ni'ihau. We report it from Kaho'olawe and Midway for the first time.

*Material examined.* Kahoʻolawe: 1, 1, 1, 1, Hakiowa Pt., 5 m, 7 Nov 1979, G.M. Nishida (BPBM). Midway: 1, 3, 3, Sand I[sle], 15 Jul 1983; at light; W.C. Gagné (BPBM).

#### Disclisioprocta stellata (Guenée)

This species was first recorded in the Hawaiian Islands in 1993 (Kumashiro 1998). Nishida (2002) reported it from Kaua'i and Maui, but apparently omitted a record from Hawai'i which was included in the original note (Kumashiro 1998). Tavares *et al.* (1998) mentioned

#### New island records

New island records

New state record

#### New state record

that it was reported from O'ahu as early as 1993, but we cannot find a published record from that island. Therefore, we report it from O'ahu and Laysan for the first time.

*Material examined.* Laysan: 3♂, Cocos Grove; bucket trap; 25 Mar [20]08; C. King (UHIM). O'ahu: 1♀, Hawai'i Kai; 17 Oct [19]93; reared from caterpillar feeding on *Bougainvillea* (HDOA). 2♂, 3♀, Honolulu, Kalihi, 21 Jun 2001, 120 m, reared [from] *Bougainvillea*; F.G. Howarth (BPBM).

#### Pleuroprucha sp. A

This species was identified as "Undetermined genus sp. A" by Matsunaga *et al.* (2019). We identify it here as *Pleuroprucha* sp. A. The earliest records we have examined are from O'ahu in 1997. All species of *Pleuroprucha* are native to the Americas. A more precise identification may require molecular methods pending a taxonomic revision of the genus.

*Material examined.* **Kaua'i:** 1, Kōke'e; 22.1305, -159.6595; 1122 m; 20–22 Jul 2020; D., and R. Rubinoff, C. Doorenweerd (UHIM). **Maui:** 1, Makawao Forest Res[erve] near banana patch; 762 m; NAD83 04 Q 783642 2306658 [20.8383, -156.2745]; UV light trap; 20–21 Jun 2006; W. Haines (UHIM). **O'ahu:** 1, Mānoa Valley, elev. 250 ft [76.2 m]; 23 Oct 1997; reared from marigold flower; pupation time: 7 days; W.D. Perreira (HDOA). 1, Koʻolau Mtns., Wiliwilinui Trail; 6 Jun 2006; UV light trap; J. Eiben, W. Haines (UHIM). 1, Kuliouou Forest Reserve, west ridge; 21.3135, -157.7296; 410 m; 1–2 Oct 2021; K.A. Austin, K. Faccenda; LED bucket trap; K. A. Austin diss. #0628 (UHIM).

#### *Scopula personata* (Prout)

This species was identified as "*Scopula personata*?" by Howarth *et al.* (2012), an identification which we provisionally follow. Confirmation may require molecular methods. The earliest record of this species is from near the Honolulu International Airport in 1976. Howarth *et al.* (2012) reported it from Maui, where they considered it "common." We examined a single specimen from Lāna'i that appears to have been reared, but the host plant is not included on the label. A photo of this species on Hawai'i Island was uploaded to iNaturalist [link], suggesting that it is also established on that island.

*Material examined.* Lāna'i: 1 $\bigcirc$ , Garden of the Gods, N20°32.805, W157°00.094; 15 May [20]07; em[e]rg[e]d 17 May [20]07 (UHIM). O'ahu: 1 $\Im$ , Kuli'ou'ou Forest Reserve, west ridge; 21.3135, -157.7296; 410 m; 1–2 Oct 2021; K.A. Austin, K. Faccenda; LED bucket trap; K. A. Austin diss. #0629 (UHIM). Kaua'i: 1 $\Im$ , Kipu; 29 Jun 1983; J.C.E. Riotte (BPBM).

# Meessiidae

#### Eudarcia sp. A

#### New state record

Larval cases of this species have been collected on rocks and have been confused with cases of the native fancy case caterpillars (Cosmopterigidae: *Hyposmocoma*). This represents the first record of the family Meessiidae in Hawai'i. A more precise identification of this species is not possible until a comprehensive revision of the genus is completed. Though the earliest record we have is from 2006, this species may have been present in the Hawaiian Islands before then and simply overlooked because of its diminutive size. It may be the same species as "Tineidae genus sp. A" in Howarth *et al.* (2012), but we were unable to locate the voucher specimens deposited in the Bishop Museum. The genus has a nearly cosmopolitan distribution.

*Material examined.* **Kaho'olawe**: 2, "Naval" Wiliwili Grove; light trap; 7 Mar 2013 (UHIM). **Kaua'i**: 1,, Nā Pali-Kona For[est] Res[erve], Koai'e Valley, nr. Piwa Exclosure Area; 22.1000, -159.6111; 560 m; 12–13 Oct 2021; K.A. Austin; LED bucket trap; K. A. Austin diss. #0649 (UHIM). 1,, same as previous except 22.1007, -159.6103; 565 m; K. A. Austin diss. #0648 (UHIM). **Maui**:

# New state record

New island records

1 $\bigcirc$ , Auwahi area, makai of Hokano on lava; 25–29 Mar [20]08; em. 28 Apr [20]08; DR08C10B; S. Montgomery, M. Bryce (UHIM). **O'ahu**: 1 $\checkmark$  [abdomen missing], 1 $\bigcirc$ , Ewa, Makaiwa Hills; 1000ft [304.8 m]; 21–22 Nov 2006; under stone (UHIM).

### Momphidae

# Mompha eloisella (Clemens)

Nishida (2002) included "Laverna herellara?" as one of two species of Momphidae in the Hawaiian Terrestrial Arthropod Checklist. We can find no records of this name anywhere in the published literature, as was likely the case for Nishida which is why he may have included a question mark. We believe the most likely origin for this name is a misspelling of *Laverna oenotheraeella* Chambers, 1875 where the "*oenot-*" was somehow omitted. This species is now treated as a synonym of *Mompha eloisella* (Clemens, 1860), which feeds on *Oenothera* spp. (Onagraceae) and may have been under consideration as a biocontrol agent for *Oenothera* on Maui and Hawai'i Island. However, we can find no published references to any releases made of this species in the state. It should be listed as "not established" in the checklist.

# Noctuidae

#### Amyna natalis (Walker)

This species was first collected on O'ahu in 1945 (Zimmerman 1958a); Nishida (2002) included a record from Kaua'i. Howarth *et al.* (2012) reported it from Maui; Giffin & Rowe (2007) reported it from Hawai'i Island. We report it from Lāna'i, Moloka'i, and Nihoa for the first time.

*Material examined.* Lāna'i:  $3 \eth$ , Munro Trail;  $3 \lor$ ii [20]05; W. Haines (UHIM).  $7 \eth$ ,  $3 \heartsuit$ , TNC reserve; N20.87464, W156.97533; 548 m; 6 Mar [20]08; P. Schmitz, D. Rubinoff (UHIM). **Moloka'i:**  $1 \heartsuit$ , TNC Barracks, Kamakou Pres[erve]; 18 May [20]04 (UHIM). **Nihoa**:  $1 \heartsuit$ , Upper Miller's Gulch; UV bucket trap; 23.06223, -161.92557; 7–8 Jun 2015; J. Sprague (UHIM).  $1 \eth$ , UV bucket trap; 23.05973, -161.92343; 4–5 Jun 2015; J. Sprague (UHIM).

# Argyrogramma verruca (Fabricius)

This is a broadly distributed species in the Americas, recorded from Canada to Argentina. It is somewhat polyphagous and is sometimes considered a minor pest of various garden crops in its native range (Lafontaine & Poole 1991). Photographs of this species have been uploaded to iNaturalist from near Waimea [link] and Waikoloa Village [link] on Hawai'i Island, suggesting that it has been established on the island for a while.

*Material examined.* **Hawai'i**: 1♂, Ocean View, Maile Drive; 560 m; 19.0744, -155.7585; 17–19 Mar 2021; D. Rubinoff, C. Doorenweerd, K. Austin, R. Rubinoff, MV light (UHIM). **O'ahu**: 1♂, Moanalua Valley; Dec 1999; W.D. Perreira (HDOA).

# Callopistria floridensis (Guenée)

Beardsley (1979) first reported the presence of this genus in Hawai'i, but simply listed it as "*Callopistria* sp." Later he identified specimens in the UHIM as *Callopistria floridensis* (Guenée) as evidenced by a handwritten note. Riotte (1991) listed the species in Hawai'i as *Callopistria meridionalis* Collenette from material in the BPBM identified by F. Howarth and P. Maddison. Someone (perhaps Riotte) then appears to have changed Beardsley's label to "*Callopistria* sp. nr. *floridensis*" with a separate label referencing the specimens in the BPBM identified as *C. meridionalis*. Nishida (2002) listed it as

# Name correction

New state record

# New island records

# Name change

*Callopistria maillardi* Guenée, presumably following Holloway (1989) in treating *C. meridionalis* as a synonym of *C. maillardi*. However, Beardsley was correct. The species present in Hawai'i is the North American *C. floridensis* (Guenée) as evidenced by the absence of the "three to five enlarged spatulate setae" on the node of the antennae which are present in *C. maillardi* and other Pacific species (Holloway 1983). Neither *C. maillardi* nor *C. meridionalis* (if treated as a distinct species) are currently recorded from Hawai'i. The "*Callopistria* sp. of Mau *et al.* 1990" mentioned by Nishida (2002) may be *C. floridensis*, but we have not been able to find this reference.

# *Elaphria nucicolora* (Guenée)

Nishida (2002) reported this species from all the main islands except Ni'ihau and Moloka'i. He also reported it from Laysan. We report it from Moloka'i for the first time.

*Material examined.* **Moloka'i**: 2♂, Kamakou Preserve, Waikolu Valley Lookout; 21.1295, -156. 9209; 1095 m; 12–13 May 2021; K.A. Austin, C. Doorenweerd, D. Rubinoff; UV/LED bucket trap (UHIM).

#### *Feltia subterranea* (Fabricius)

Prestes (2014) reported this recently introduced species from Hawai'i Island, Lāna'i, and Maui. We report it from Moloka'i and O'ahu for the first time. This species has also been photographed in Kapa'a on Kaua'i [link], suggesting that this species is established on that island as well.

*Material examined.* **Moloka'i:** 3, 1, Kamakou Preserve, Waikolu Valley Lookout; 21.1295, -156. 9209; 1095 m; 12–13 May 2021; K.A. Austin, C. Doorenweerd, D. Rubinoff; UV/LED bucket trap (UHIM). **O'ahu**: 1 $\bigcirc$ , Wai'anae Kai For[est] Res[erve], Mt. Ka'ala, past south end of bog boardwalk; 1180 m; 10–11 iv 2021; 21.5029, -158.1482; K.A. Austin, M. San Jose; K. Faccenda; UV bucket trap (UHIM). 1 $\bigcirc$ , Mokulā'ia For[est] Res[erve], West Makaleha restoration area; 21.5201, -158.1734; 840 m; 15–16 May 2021; K.A. Austin, M. San Jose; LED bucket trap (UHIM).

# *Leucania loreyimima* Rungs

This introduced species was first recorded in Hawai'i in 1975 as *Leucania loreyi* (Duponchel) (Beardsley 1979). Peter Maddison reidentified it as *L. loreyimima* Rungs as reported by Riotte (1991). Nishida (2002) included records from Midway, Kaua'i, O'ahu, and Hawai'i Island. Howarth *et al.* (2012) reported it from Maui. We report it from Nihoa for the first time.

*Material examined.* Nihoa:  $3^{\circ}$ , UV bucket trap; 23.05973, -161.92343; 4–5 Jun 2015; J. Sprague (UHIM).  $2^{\circ}$ ,  $1^{\circ}$ , same as previous except 23.06082, -161.92748; 6–7 Jun 2015 (UHIM).  $2^{\circ}$ ,  $1^{\circ}$ , Upper Miller's Gulch; UV bucket trap; 23.06223, -161.92557; 7–8 Jun 2015; J. Sprague (UHIM).  $5^{\circ}$ ,  $1^{\circ}$ , West Central Plateau; UV bucket trap; 23.06152, -161.92237; 6–7 Jun 2015; J. Sprague (UHIM).

# Leucania striata Leech

This introduced species was first recorded in Hawai'i in 1969 (Beardsley 1979). Nishida (2002) included records from Kaua'i, O'ahu, and Maui. We report it from Hawai'i Island and Lāna'i for the first time.

*Material examined.* **Hawai'i**: 1♂, Ha[wai'i] Vo[Icanoes] Nat[ional] Park, Kahuku Sect[ion], along border of Kau Forest Reserve; 1050 m; 19.1112, -155.6758; 18–19 Mar 2021; D. Rubinoff, C. Doorenweerd, K. Austin, R. Rubinoff; UV bucket trap (UHIM). Lāna'i: 1♂, Munro Trail; 3 Jul [20]05; W. Haines (UHIM).

# New island record

#### New island records

#### New island record

New island records

#### Mouralia tinctoides (Guenée)

This species is listed as "adventive, not established?" in Nishida (2002), where it was reported from a single specimen from Kaua'i collected in 1982 (Riotte 1991). We report it from O'ahu for the first time and consider it likely established in the state based on the presence of the host plant (*Tradescantia* spp., Commelinaceae) in both cultivated and natural settings.

*Material examined.* **O'ahu**: 1♂, Koʻolau Mtns., Waʻahila Ridge; 360 m; 21.3084, -157.7958; UV light trap; 9 Jan 2010; W. Haines (UHIM).

#### Mythimna unipuncta (Haworth)

This introduced species is among the most abundant and common moths in the Hawaiian Islands. It was first reported in Hawai'i by Butler (1880). Nishida included records from Kaua'i, O'ahu, Moloka'i, Lāna'i, Maui, Hawai'i Island, Midway, Lisianski, and Laysan. We report it from Kaho'olawe and Nihoa for the first time. It likely occurs on Ni'ihau and most, if not all, of the Northwestern Hawaiian Islands.

*Material examined.* Kaho'olawe: 5, 2, Keālialalo; N20.53992, W156.63897; UV bucket trap; 5 Mar 2013. W. Haines, D. Rubinoff (UHIM). 3, planted *Erythrina* grove nr. Luamakika; N20.55715, W156.57303; UV bucket trap; 6 Mar 2013; W. Haines, D. Rubinoff (UHIM). 3, 4, Base of Moa'ulaiki; 20.56457, -156.58519; UV bucket trap; 7 Mar 2013 (UHIM). Nihoa: 1, 1, UV bucket trap; 23.06082, -161.92748; 6–7 Jun 2015; J. Sprague (UHIM). 1, Upper Miller's Gulch; UV bucket trap; 23.06223, -161.92557; 7-8 Jun 2015; J. Sprague (UHIM).

#### Peridroma saucia (Hübner)

In Hawai'i this species has been repeatedly misidentified as *Lycophotia porphyrea* (Denis & Schiffermüller, 1775) (e.g., Riotte, 1991; Nishida 2002; Giffin 2007; Howarth *et al.* 2012). This likely stems from the fact that Zimmerman (1958a) listed it as *Peridroma porphyrea* (Denis & Schiffermüller, 1775). Zimmerman also incorrectly stated that "*Noctua porphyrea*" was the type species of *Peridroma* when in fact it is the type species of *Lycophotia* Hübner. He also erroneously included *Agrotis saucia* Hübner, 1808 as a synonym.

Riotte (1991), who was the first to treat the Hawaiian noctuoid fauna after Zimmerman, appears to have recognized this discrepancy and attempted to remedy it by changing the combination to a correct one, *Lycophotia porphyrea* (Denis & Schiffermüller, 1775), not recognizing that this species and the species present in Hawai'i are not the same. What should have been done is the exact opposite: correct the specific epithet to that of the type species of *Peridroma* Hübner. This is what Zimmerman intended when treating both the introduced species and the native Hawaiian ones as congenerics. This would have created the correct and already widely used combination *Peridroma saucia* (Hübner, 1808).

This introduced species is among the most common Lepidoptera in Hawai'i. It was first reported from Hawai'i by Meyrick (1899), but likely had been present for some years before. Nishida (2002) included records from Kaua'i, O'ahu, Moloka'i, Kaho'olawe, Maui, Hawai'i, and Laysan. We report it from Lāna'i for the first time. It likely also occurs on Ni'ihau and many of the Northwestern Hawaiian Islands.

*Material examined.* Lāna'i: 1♀, Kānepu'u Reserve, near outplanting; 18–19 Sep [20]09; D. Rubinoff, C. King, W. Haines (UHIM). 1♂, Munro Trail; N20°50.549, W156°54.585; wet area bl trap; 16–17 May [20]07; Rubinoff, Eiben (UHIM).

# New island record & name correction

# New island records

New island record & new status

New state record

# Papilionidae

Battus philenor (Linnaeus)

A single adult was photographed by Kevin Konishi in the Sand Island area in early 2019 and reported to Janis Matsunaga. HDOA Plant Quarantine staff were able to capture the individual shortly thereafter as it was nectaring on landscaped *Pseuderanthemum carruthersii* (Acanthaceae) flowers. No additional specimens have been reported since, but because its host plant (*Aristolochia* spp., Aristolochiaceae) is naturalized in Hawai'i (Wagner *et al.* 1999), establishment may be possible. *Battus philenor* is native to the continental United States and Mexico. Identification was provided by Paul Goldstein (USDA-SEL).

*Material examined.* **O'ahu**: 1, Sand Island; 1 Feb 2019; ex. at large; coll. C. Kishimoto (HDOA).

# Pyralidae

# *Corcyra cephalonica* (Stainton)

Nishida (2002) only included records from O'ahu for this introduced species. We report it from Maui and Moloka'i for the first time.

*Material examined.* **Maui:** 1 $\bigcirc$ , Haiku; Dec 1919; O.H. Swezey; ex. peanuts (HDOA). 1 $\bigcirc$ , Pā'ia; 22 May [19]35; O.H. Swezey; ex. jar of prepared steer feed (HDOA). **Moloka'i:** 1 $\bigcirc$ , Kaunakakai; 15 Feb [19]29; O.H. Swezey; in house (HDOA).

# Hypsopygia mauritialis (Boisduval)

Nishida (2002) included records from Ni'ihau, Kaua'i, and O'ahu for this species. We report it from Hawai'i Island for the first time.

*Material examined.* **Hawai'i**: 4♂, 1♀, Hilo; 22 Oct 1974; in old *Polistes* nest; S. Matayoshi (HDOA). 1♂, Kūka'iau Ranch; Sep 1955; ex. *Myrica faya*; C.J. Davis (HDOA).

# Trachylepidia fructicassiella Ragonot

This species has been intercepted twice on the U.S. mainland from outbound O'ahu residents. M. Alma Solis (USDA-SEL) provided the identification of those records, but no field records on O'ahu were recorded at the time. We reared this species in good numbers from pods of *Cassia bakeriana* (Fabaceae) on the campus of the University of Hawai'i at Mānoa. M. Alma Solis subsequently confirmed our identification. It has not been recorded elsewhere on O'ahu to date, but is likely widely established based on the popularity of the host plant in landscaping. There is one iNaturalist observation of a larva from 2019 (https://www.inaturalist.org/observations/37776400), suggesting that it has been established for at least two years. *Trachylepidia fructicassiella* occurs in India, Pakistan, and Sri Lanka, where it is believed to be native, as well as in Central America and the Caribbean, where it has been introduced. It is frequently intercepted at U.S. ports of entry but is not believed to be established in the continental United States (Solis 2006).

*Material examined.* **O'ahu**: 133, 59, UH Mānoa Campus, SE corner of Hamilton Library; 21.3003, -157.8158; pods coll[ected] 30 Nov 2021; adult ecl. 1–16 Dec 2021; K. Faccenda (all UHIM except 23, 29 sent to HDOA).

# Sphingidae

# *Hippotion rosetta* (Swinhoe)

Nishida (2002) listed a junior synonym of this species, *Hippotion depictum* Dupont, 1941, as having been intercepted in quarantine and not established in Hawai'i. It was first col-

New status

# New state record

# New island record

New island records

lected in Hawai'i in 1998 from O'ahu and Kaua'i (Kumashiro *et al.* 2002). Howarth *et al.* (2012) reported it from Maui. Having examined more recent material from O'ahu and seen photographs from across the state, we have sufficient evidence to consider it permanently established across the main Hawaiian Islands.

#### *Psilogramma increta* (Walker)

This species was first collected in Hawai'i in 1977 on O'ahu, where it was misidentified as *P. menephron* (Cramer, 1780) (Higa 1981). Nishida (2002) included records from Kaua'i under this misidentification. Matsunaga *et al.* (2019) reported that the species in Hawai'i is actually *P. increta* (Walker, 1865). We report it here from Lāna'i, Maui, and Hawai'i Island for the first time. It likely occurs on Moloka'i as well, but we have not seen specimens of it from that island.

*Material examined.* Lāna<sup>4</sup>: 3, [no locality given] WPT 15; 6 Mar 2008 (UHIM). Hawai<sup>4</sup>: 1 $\bigcirc$ , Papaikou; 26 Jan 2015; ex. at large near *Dracaena* farm; M. Akiyama (HDOA). Maui: 3, Makawao Forest Res[erve], Waiohiwi Gulch; 2500 ft [762 m]; UV light trap; 17 Jan 2005; W. Haines (UHIM). 1 $\Im$ , same as previous except 16 Jan 2005 (UHIM). 1 $\Im$ , Makawao Forest Res[erve], Kahakapao; 3200 ft [975 m]; UV light trap; 17 Jan 2005; W. Haines (UHIM). 1 $\Im$ , Makawao Forest Res[erve] near banana patch; 762 m; NAD83 04 Q 783642 2306658 [20.8383, -156.2745]; UV light trap; 20–21 Jul 2006; W. Haines (UHIM).

# Tineidae

#### *Erechthias pelotricha* (Meyrick)

This species was described from Rapa Island but has been recorded in French Polynesia as well as Fiji. Clarke (1971) reared adults from dead wood of *Pandanus tectorius* (Pandanaceae). We suspect that it may also feed on dead wood of *Freycinetia arborea* (Pandanaceae) in Hawai'i based on the proximity of these plants to the localities where it has been collected so far in the central and southern Ko'olau Range where *Pandanus tectorius* is much less common.

*Material examined.* **O'ahu**:  $1^{\circ}$ , Round Top; elev. 900 ft [274 m]; 16 Aug 2006; W.D. Perreira (HDOA).  $1^{\circ}_{\circ}$ , Pu'u 'Ualaka'a; elev. 900 ft [274 m]; 25 May 2006; W. D. Perreira (HDOA).  $1^{\circ}_{\circ}$ , same as previous except 29 Apr 2006 (HDOA).  $1^{\circ}_{\circ}_{\circ}$ , Ko'olau Mtns., Wa'ahila Ridge; 360 m; 21.3084, - 157.7958; UV light trap; 9 Jan 2010; W. Haines (UHIM).  $1^{\circ}_{\circ}_{\circ}$ , 4 $^{\circ}_{\circ}$ , Tantalus Restoration Area; 8 Dec 2013; A. Prestes, L. Leblanc (UHIM).  $1^{\circ}_{\circ}_{\circ}$ , Kuli'ou'ou Forest Reserve, west ridge; 21.3126, -157. 7300; 390 m; 1–2 Oct 2021; K.A. Austin, K. Faccenda; UVLED light sheet; K. A. Austin diss. #0634 (UHIM).  $2^{\circ}_{\circ}_{\circ}$ , same as previous, except 21.3135, -157.7296; 410 m; LED bucket trap (UHIM).

#### Erechthias simulans (Butler)

Nishida (2002) included records from Kaua'i, O'ahu, and Hawai'i Island for this introduced species. Howarth *et al.* (2012) reported it from Maui. We report records from Lāna'i and Moloka'i for the first time.

*Material examined.* Lāna'i:  $3^\circ$ ,  $4^\circ$ , Munro Trail; N20°50.549, W156°54.585; wet area bl trap; 16-17 May [20]07; Rubinoff, Eiben.  $2^\circ$ , Munro Trail Head 16–17 May [20]07; WPT #15; Rubinoff, Eiben (UHIM). **Moloka'i**:  $1^\circ$ , TNC Barracks; Kamakou Pres[erve]; 18 May [20]04 (UHIM).

#### Monopis crocicapitella (Clemens)

Nishida (2002) included records of this species from O'ahu, Moloka'i, Lāna'i, and Hawai'i Island. We report it from Kaua'i and Maui for the first time, although the specimens are over a century old.

#### New island records

New island records

#### New island records

# New state record

*Material examined.* Kaua'i: 13, Kōke'e; 29 Aug 1921; Swezey (HDOA). 19, same as previous except 26 Aug 1921 (HDOA). Maui: 1 specimen, sex undetermined, Kula; 26 Jan [19]10 (HDOA).

# *Monopis meliorella* (Walker)

Nishida (2002) included records of this introduced species from Necker, Nihoa, Kaua'i, O'ahu, Moloka'i, and Gardner Pinnacles. Howarth et al. (2012) reported it from Maui; Giffin & Rowe (2007) reported it from Hawai'i Island; and we report it from Lāna'i for the first time.

Material examined. Lāna'i: 13, Munro Trail; 16–17 May [20]07; WPT #16, "wet area;" Rubinoff, Eiben (UHIM). 1∂, Kānepu'u Reserve, near outplanting; 18–19 Sep [20]09; D. Rubinoff, C. King, W. Haines (UHIM).

#### *Monopis longella* (Walker)

Butler (1881) first recorded this introduced species in Hawai'i as Blabophanes longella (Walker, 1863) and said it was "unquestionably distinct" from *B. monachella*. Despite this, Meyrick (1894) synonymized the two, with Zimmerman (1978) following this treatment. Huang et al. (2011) removed Monopis longella from synonymy with Monopis monachella and diagnosed the two species. Based on the presence of a dark stain within the large white patch on costal margin of forewing of all Hawaiian specimens examined by us, Monopis *longella* (Walker, 1863) is the correct name for the species in the Hawaiian Islands.

Nishida (2002) included records from Kaua'i, O'ahu, Lāna'i, and Hawai'i Island. We report it from Maui for the first time. It likely occurs on all the main islands.

Material examined. Maui: 1∂, 1♀, Makawao Forest Res[erve], Waiohiwi Gulch; 2500 ft [762 m]; UV light trap; 17 Jan 2005; W. Haines (UHIM). 13, Makawao Forest Res[erve] near banana patch; 762 m; NAD83 04 Q 783642 2306658 [20.8383, -156.2745]; UV light trap; 20-21 Jun 2006; W. Haines (UHIM).

# **Opogona sacchari** (Bojer)

Nishida (2002) included records from O'ahu and Hawai'i Island for this introduced species. We report it from Kaua'i and Maui for the first time. It is undoubtedly more widespread, feeding in a wide array of substrates from rotting wood to pineapple (Vorsino et al. 2005).

Material examined. Kaua'i: 19, Nā Pali-Kona For[est] Res[erve], Koai'e Valley, nr. Piwa Exclosure Area; 22.1007, -159.6103; 565 m; 12-13 Oct 2021; K.A. Austin; LED bucket trap (UHIM). **Maui**: 13, 19, Kihei; 4 Apr [19]90; ex. palm; J. Tavares. 29, Makawao Forest Res[erve] near banana patch; 762 m; NAD83 04 Q 783642 2306658 [20.8383, -156.2745]; UV light trap; 19 Jun 2006; W. Haines (UHIM). 12, same as previous, except 18 Jun 2006 (UHIM). 12, Hali'i Maile, south of Haleakalā Hwy, in sugar cane fields; UV light trap; 1 Jun [20]05; C. King (UHIM).

# **Opogona purpuriella** Swezey

Nishida (2002) reported this species from Kaua'i, O'ahu, Moloka'i, and Hawai'i Island. We report it from Maui for the first time, even though the specimens are nearly a century old. *Material examined.* **Maui**: 2<sup>O</sup><sub>+</sub>, Olinda; Apr 1932; O. Bryant (HDOA).

#### Trichophaga mormopis Meyrick

Nishida (2002) included records from O'ahu and Maui for this introduced species. We report it from Kaua'i for the first time.

Material examined. Kaua'i: 2<sup>o</sup>, [no locality given]; Jun 1963; ex. orchid media; S. Au (HDOA).

#### New island records

New island record

New island record

# New island record

New island record & name change

#### Tortricidae

#### Acleris zimmermani (Clarke)

This species was first introduced to Hawai'i in 1964 on Maui to control non-native Rubus (Davis & Kraus 1965). It was then released on Kaua'i in 1965 and Hawai'i Island in 1966 (Zimmerman 1978). We report it from O'ahu for the first time. We can find no published records of intentional releases on O'ahu. It has been collected only in the vicinity of Ka'ala.

*Material examined.* **O'ahu**: 23, 19, Ka'ala N[atural] A[rea] R[eserve], fenceline near FAA "twin towers;" 1200 m; N21.50866, W158.14838; UV light trap; 25 Feb 2012; W. Haines, A. Prestes (UHIM). 13, Wai'anae Kai For[est] Res[erve], Mt. Ka'ala, near south end of bog boardwalk; 1200 m; 21.5033, -158.1478; 10-11 Apr 2021; K.A. Austin, M. San Jose; K. Faccenda; UV bucket trap (UHIM). 12, Mt. Ka'ala shelter; 1220 m; 21.5082, -158.1441; 10-11 Apr 2021; K.A. Austin, M. San Jose; K. Faccenda; UV light sheet (UHIM). 13, 29, Wai'anae Kai For[est] Res[erve], Ka'ala Trail; 21.5027, -158.1505; 1050 m; 4-5 Sep 2021; K.A. Austin, K. Faccenda; LED bucket trap (UHIM).

#### *Crocidosema lantana* Busck

This species was introduced to Hawai'i in 1902 by Koebele for the biological control of Lantana camara (Zimmerman 1978). Nishida (2002) included records from Kaua'i, O'ahu, Moloka'i, Maui, and Hawai'i. We report it from Kaho'olawe and Lāna'i for the first time.

Material examined. Kaho'olawe: 19, planted Erythrina grove nr. Luamakika; N20.55715, W156.57303; UV bucket trap; 6 Mar 2013; W. Haines, D. Rubinoff (UHIM). Lāna'i: 13, Kānepu'u Reserve, near outplanting; 18–19 Sep [20]09; D. Rubinoff, C. King, W. Haines (UHIM).

#### *Cryptophlebia illepida* (Butler)

It is unclear if this species in endemic, indigenous, or introduced in Hawai'i. It has not been collected outside of the state. Zimmerman (1978) treated it as probably introduced. Nishida (2002) listed it as adventive and occurring on Maui, O'ahu, Moloka'i, Lāna'i, Maui, and Hawai'i Island. We report it from Kaho'olawe for the first time.

Material examined. Kaho'olawe: 23, [no specific locality], ex. old native plant matter; 6 Mar 2013 (UHIM).

#### *Episimus unguiculus* Clarke

This species was introduced to Hawai'i from Brazil in 1954 to control Schinus tere*binthifolia* (Anacardiaceae), at which time it was undescribed (Zimmerman 1978). Zimmerman (1978) described it as *Episimus utilis*, now considered a junior synonym of Episimus unguiculus Clarke, 1951 (Razowski & Brown 2008). Nishida (2002) reported it as occurring on Kaua'i, O'ahu, Moloka'i, Maui, and Hawai'i Island. We report it from Lāna'i for the first time.

Material examined. Lāna'i: 23, 6 iii [20]08; N20.87464, W156.97533; P. Schmitz. 23, Kānepu'u Reserve, near outplanting; 18–19 Sep [20]09; D. Rubinoff, C. King, W. Haines (UHIM).

#### *Eucosmogastra poetica* (Meyrick)

A single specimen of this species was reared from the critically endangered native tree Flueggea neowawraea (Phyllanthaceae) by the O'ahu Army Natural Resource Program (OANRP) staff at the NIKE greenhouse in the northern Waianae Mountains near Pahole Natural Area Reserve. Although the specimen is missing a locality label, Karl Magnacca (OANRP) provided us with the locality data and year. It is unclear whether or not it is established in that area, but further surveys should be conducted as it is near one of the only places Flueggea neowawraea still occurs naturally on O'ahu.

# New island record

New state record

New island records

#### New island record & name change

#### New island record & name change

*Material examined.* **O'ahu**: 1∂, [NIKE greenhouse]; coll[ected] as caterpillar 10 Nov [2015] on *Flueggea neowawraea*; pupated 22 Nov [2015], em[erged] 22 Dec [2015] (UHIM).

#### *Lorita scarificata* (Meyrick)

This species was first recorded from Hawai'i in 1974 (Beardsley 1979). Nishida (2002) reported it from Kaua'i and O'ahu. We report it from Kaho'olawe and Midway Atoll for the first time.

*Material examined.* **Kaho'olawe**: 1  $\overset{\circ}{\sim}$ , [no specific locality], ex. old native plant matter; 6 Mar 2013 (UHIM). **Midway**: 2  $\overset{\circ}{\sim}$ , 2  $\overset{\circ}{\sim}$ , Sand Isle; 10 May [20]08; J.J. Le Roux, D. Rubinoff (UHIM).

#### Platynota stultana Walsingham

*Platynota stultana* was first collected in Hawai'i in 1985 but has only been reported from O'ahu (Miller & Hodges 1995) and Maui (Howarth *et al.* 2012). We report it from Hawai'i Island, Kaho'olawe, Kaua'i, and Lāna'i for the first time. It likely occurs on Moloka'i as well, but we have not examined any specimens from that island to date. It has been reared from a wide variety of both native and introduced plant species in Hawai'i (Austin & Rubinoff, in prep.).

*Material examined.* Hawai'i: 1, 0.5 mi W of Kamuela; dry scrub; 22 Apr [20]03; Rubinoff, Nogues (UHIM). Kaho'olawe: 1, [no specific locality], ex. old native plant matter; 6 Mar 2013 (UHIM). Kaua'i: 1, Nā Pali-Kona For[est] Res[erve], Koai'e Valley, nr. Piwa Exclosure Area; 22.0982, -159.6115; 550 m; 12–13 Oct 2021; K.A. Austin; UVLED light sheet (UHIM). Lāna'i: 1, Munro Trail Head; 16–17 May [20]07; WPT #15; Rubinoff, Eiben (UHIM).

# ACKNOWLEDGMENTS

We thank Keith Arakaki, Jim Boone, Neal Evenhuis, and Jeremy Frank (all BPBM) for accommodating visits to examine material under their care. We thank Janis Matsunaga (HDOA) for bringing several of these new state records to our attention and for accommodating visits to examine material under her care.

This study was supported, in part, by USDA Farm Bill project #3.0490: "Diagnostic Tools to Identify Exotic Tortricidae that Threaten U.S. Agriculture." Additional funding was provided by The College of Tropical Agriculture and Human Resources (CTAHR), University of Hawai'i at Mānoa; and USDA Cooperative State Research, Education and Extension (CSREES), Grant/Award Number: HAW00942-H.

#### REFERENCES

- d'Abrera, B. 1986. Sphingidae Mundi: Hawk moths of the world. Classey Ltd., Faringdon, UK. 256 pp.
- Beardsley, J.W. 1979. New immigrant insects in Hawai'i: 1962 through 1976. Proceedings of the Hawaiian Entomological Society 23: 35–44.
- Bridges, C.A. 1994. Catalogue of the family-group, genus-group and species-group names of the Riodinidae & Lycaenidae (Lepidoptera) of the world. Bridges, Urbana, Illinois. 798 pp.
- Brown, R.L. 1979. The valid generic and tribal names for the codling moth, *Cydia pomonella* (Olethruetinae: Tortricidae). *Annals of the Entomological Society of America* 72: 565– 567.
- **Butler**, A.G. 1880. On two small consignments of Lepidoptera from the Hawaiian Islands. *The Entomologist's Monthly Magazine* **17**: 6–9.

New island records

New island records

- Butler, A.G. 1881. On a collection of nocturnal Lepidoptera from the Hawaiian Islands. Annals and Magazine of Natural History (5) 7(41): 392–408.
- Clarke, J.F.G. 1971. The Lepidoptera of Rapa Island. *Smithsonian Contributions to Zoology* 56, 282 pp.
- Conant, P., Garcia, J.N., Johnson, M.T., Nagamine, W.T., Hirayama, C.K., Markin, G.P. & Hill, R.L. 2013. Releases of natural enemies in Hawai'i since 1980 for classical biological control of weeds, pp. 230–246. In: Wu, Y., Johnson, T., Sing, S., Raghu, S., Wheeler, G., Pratt, P., Warner, K., Center, T., Goolsby, J. & Reardo, R. (Eds.), Proceedings of the XIII International Symposium on Biological Control of Weeds, Waikoloa (Hawai'i USA), September 2011. Forest Health Technology Enterprise Team, Morgantown, West Virginia,
- Culliney, T.W., Nagamine, W.T. & Teramoto, K.K. 2003. Introductions for Biological Control in Hawai'i 1997–2001 Proceedings of the Hawaiian Entomological Society 36: 145–153.
- Davis, C.J. 1964. Eublemma anachoresis (Wallengren)? Proceedings of the Hawaiian Entomological Society 18(3): 341.
- Davis, C.J. & Krauss, N.L.H. 1962. Recent developments in the biological control of weed pests in Hawai'i. Proceedings of the Hawaiian Entomological Society 18(1): 65–67.
- Doorenweerd, C., Austin, K.A. & Rubinoff, D. 2021. First confirmed record of leaf mining in the fruitworm moths (Carposinidae): A new species feeding on an endemic Hawaiian *Clermontia* (Campanulaceae). *Proceedings of the Hawaiian Entomological Society* 53: 11–19.
- Dugdale, J.S. 1990. Reassessment of *Ctenopseustis* Meyrick and *Planotortrix* Dugdale with descriptions of two new genera (Lepidoptera: Tortricidae). *New Zealand Journal of Zoology* 17: 437–465.
- Ferguson, D.C. 1972. Bombycoidea, Saturniidae (part). Fascicle 20.2B, pp. 154–275. In: Dominick, R.B., Ferguson, D.C., Franclemont, J.G., Hodges, R.W., Munroe, E.G. (Eds.), *The moths of America north of Mexico*. The Wedge Entomological Research Foundation, Washington, D.C.
- Ferguson, D.C. 2008. Geometroidea, Geometridae, Ennominae (part: Abaxini, Cassymini, Macariini). Fascicle 17.2. *In*: Hodges, R.W., Brown, R.L., Davis, D.R., Lafontaine, J.D., Powell, J.A., Solis, M.A. (Eds.), *The moths of America north of Mexico*. The Wedge Entomological Research Foundation, Washington, D.C. 430 pp.
- Freeman, T. N. 1958. The Archipinae of North America (Lepidoptera: Tortricidae). The Canadian Entomologist, Supplement 7 (Vol. 90), 89 pp.
- Funasaki, G.Y., Lai, P.Y., Nakahara, L.M., Beardsley, J.W. & Ota, A.K. 1988. A review of biological control introductions in Hawai'i: 1890 to 1985. *Proceedings of the Hawaiian Entomological Society* 28: 105–160.
- Gielis, C. 2006. Review of the Neotropical species of the family Pterophoridae, part I: Ochyroticinae, Deuterocopinae, Pterophorinae (Platyptiliini, Exelastini, Oxyptilini) (Lepidoptera). Zoologische Mededelingen 80: 1–290.
- Giffin, J.G. 2007. A comparison of moth diversity at Kilauea (1911–1912) and Upper Waiakea Forest Reserve (1998–2000), Island of Hawai'i. *Proceedings of the Hawaiian Entomological Society* **39**: 15–26.
- Giffin, J.G. & Rowe, R.M. 2007. Survey of Hawai'i Volcanoes National Park Kahuku Unit, Hawai'i. Prepared for the USGS Pacific Island Ecosystems Research Center. 14 pp. + Appendix.

- Gilligan, T.M., Brown, J.W. & Baixeras, J. 2020. Immigrant Tortricidae: Holarctic versus introduced species in North America. *Insects* 11(594): 1–59. http://doi: 10.3390/insects11090594
- Hacker, H., Ronkay, L. & Hreblay, M. 2002. Noctuidae Europaeae Volume 4: Hadeninae I. Entomological Press, Sorø, Denmark. 419 pp.
- Hampson, G.F. 1899. A revision of the moths of the subfamily Pyraustinae and family Pyralidae. *Proceedings of the Zoological Society of London* 67(1): 172–291.
- Heikkilä, M., Mutanen, M., Kekkonen, M. & Kaila, L. 2014. Morphology reinforces proposed molecular phylogenetic affinities: a revised classification for Gelechioidea (Lepidoptera). *Cladistics* 30: 563–589.
- Higa, S. 1981. Psilogramma menephron. Proceedings of the Hawaiian Entomological Society 23(3): 310.
- Hodges, R.W. 1998. The Gelechioidea, pp. 131–158. *In*: Kristensen, N.P. (Ed.), *Lepidoptera: Moths and butterflies*. Handbook of Zoology/Handbuch der Zoologie 35, vol. 1. Springer, Berlin.
- Holloway, J.D. 1983. The Biogeography of the Macrolepidoptera of South-Eastern Polynesia. *GeoJournal* 7(6): 517–525.
- Holloway, J.D. 1989. The Moths of Borneo: family Noctuidae, trifine subfamilies: Noctuinae, Heliothinae, Hadeninae, Acronictinae, Amphipyrinae, Agaristinae. *Malayan Nature Journal* 42: 57–226.
- Holloway, J.D. 2005. The Moths of Borneo: family Noctuidae, subfamily Catocalinae. Malayan Nature Journal 58: 1–529.
- Howarth, F.G. & Preston, D.J. 2002a. Baseline survey of arthropods (insects and relatives) of Kahului Airport environs, Maui, Hawai'i. Prepared for Edward K. Noda & Associates, Inc. and for the State of Hawaii, Department of Transportation, Airports Division Contribution No. 2001-009 to the Hawai'i Biological Survey. 94 pp.
- Howarth, F.G. & Preston, D.J. 2002b. Kahului Airport Arthropod Baseline Survey. Final report submitted to E.K. Noda & Assoc., Inc. Honolulu. 91 pp.
- Howarth, F.G. & Preston, D.J. 2006. Monitoring for Arthropods (insects and relatives) occurring within the Kahului Airport environs, Maui, Hawai'i. Final Report submitted to Edward K. Noda & Associates, Inc. and to the State of Hawai'i, Department of Transportation, Airports Division. Contribution No. 2006-007 to the Hawaiian Biological Survey. 90 pp.
- Howarth, F.G. & Preston, D.J. 2007. Monitoring for Arthropods (insects and relatives) occurring within the Kahului Airport environs, Maui, Hawai'i, Phase II. Final Report submitted to Edward K. Noda & Associates, Inc. and State of Hawai'i, Department of Transportation, Airports Division. Contribution No. 2007-013 to the Hawaiian Biological Survey. 112 pp.
- Howarth, F.G. & Preston, D.J., Pyle, R. 2012. Surveying for Terrestrial Arthropods (Insects and Relatives) Occurring within the Kahului Airport Environs, Maui, Hawai'i: Synthesis Report. Final Report submitted to EKNA Services Inc. and State of Hawai'i, Department of Transportation, Airports Division. *Bishop Museum Technical Report* 58, 215 pp.
- Huang, G.H., Chen, L.S., Hirowatari, T., Nasu, Y. & Wang, M. 2011. A revision of the Monopis monachella species complex (Lepidoptera: Tineidae) from China. Zoological Journal of the Linnean Society 63(1): 1–14.

- Ireson, J.E., Gourlay, A.H., Sagliocco, J.-L., Holloway, R.J., Chatterton, W.S. & Corkrey, R. 2013. Host testing, establishment and biology of the gorse soft shoot moth, *Agonopterix umbellana* (Fabricius) (Lepidoptera: Oecophoridae), a potential biological control agent for gorse, *Ulex europaeus* L. (Fabaceae), in Australia. *Biological Control* 67(3): 451–461.
- Kawahara, A.Y., Nishida, K. & Rubinoff, D. 2011. Behavior of the Hawaiian Dancing Moth, *Dryadaula terpsichorella* (Tineidae: Dryadaulinae). *Journal of the Lepidopterists' Society* 65: 133–135.
- Kawahara, A.Y. & Rubinoff, D. 2012. Three new species of fancy case caterpillars from threatened forests of Hawaii (Lepidoptera, Cosmopterigidae, *Hyposmocoma*). ZooKeys 170: 1–20.
- Kobayashi, S., Johns, C.A., Lopez-Vaamonde, C., Doorenweerd, C., Kawakita, A., Ohshima, I., Lees, D.C., Hanabergh, S. & Kawahara, A.Y. 2018. Hawaiian *Philodoria* (Lepidoptera, Gracillariidae, Ornixolinae) leaf mining moths on *Myrsine* (Primulaceae): two new species and biological data. *ZooKeys* 773: 109–141.
- Kobayashi, S., Johns, C.A. & Kawahara, A.Y. 2021. Revision of the Hawaiian endemic leaf-mining moth genus *Philodoria* Walsingham (Lepidoptera: Gracillariidae): its conservation status, host plants and descriptions of thirteen new species. *Zootaxa* 4944: 1–175.
- Koçak, A.Ö. & Kemal, M. 2007. A replacement name for a Hawaiian moth (Tortricidae, Lepidoptera). Centre for Entomological Studies Miscellaneous Papers 105: 3–4.
- Koster, J.C. & Sinev, S.Y. 2003. Momphidae, Batrachedridae, Stathmopodidae, Agonoxenidae, Cosmopterigidae, Chrysopeleiidae. *In*: Huemer, P., Karsholt, O., Lyneborg, L. (Eds.) Microlepidoptera of Europe. Vol. 5. Apollo Books, Stenstrup, Denmark. 387 pp.
- Kumashiro, B.R. 1998. New Hawaii state, island, and host records. Diclisioprocta [sic] stellata. Proceedings of the Hawaiian Entomological Society 33(1): 3–5.
- Kumashiro, B.R., Heu, R.A., Nishida, G.M. & Beardsley, J.W. 2002. New state records of immigrant insects in the Hawaiian Islands for the year 1999. *Proceedings of the Hawaiian Entomological Society* 35: 171–182.
- Lafontaine, J.D. & Poole, R.W. 1991. Noctuoidea, Noctuidae (part), Plusiinae. Fascicle 25.1. *In*: Hodges, R.W., Davis, D.R., Dominick, T., Ferguson, D.C., Franclemont, J.G., Munroe, E.G., Powell, J.A. (Eds.), *The moths of America north of Mexico*. The Wedge Entomological Research Foundation, Washington, D.C. 182 pp.
- Lamas, G. 1995. A critical review of J.Y. Miller's checklist of the Neotropical Castniidae (Lepidoptera). *Revista Peruana De Entomologia* 37: 73-87.
- Landry, B. 2016. Taxonomic revision of the Spilomelinae (Lepidoptera, Pyralidae s. l.) of the Galápagos Islands, Ecuador. *Revue Suisse de Zoologie* 123(2): 315–399.
- László, G.M., Ronkay, G. & Ronkay, L. 2015. Contribution to the knowledge on the Palaearctic and Oriental taxa of the *Meganola* s.l. (Lepidoptera, Noctuoidea, Nolidae, Nolinae) generic complex with descriptions of 4 new genera and 11 new species. *Zootaxa* 4052(2): 251–296.
- Mally, R., Hayden, J.E., Neinhuis, C., Jordal, B.H. & Nuss, M. 2019. The phylogenetic systematics of Spilomelinae and Pyraustinae (Lepidoptera: Pyraloidea: Crambidae) inferred from DNA and morphology. *Arthropod Systematics & Phylogeny* 77(1): 141– 204.
- Matsunaga, J.N., Howarth, F.G. & Kumashiro, B.R. 2019. New state records and additions to the alien terrestrial arthropod fauna in the Hawaiian Islands. *Proceedings of the Hawaiian Entomological Society* 51: 1–71.

- Medeiros, M.J. 2009. A revision of the endemic Hawaiian genus *Thyrocopa* (Lepidoptera: Xyloryctidae: Xyloryctinae). *Zootaxa* **2202**: 1–47.
- Medeiros, M.J. & Adamski, D. 2012. Three new species of Hawaiian moths from Kaho'olawe Island (Lepidoptera: Crambidae & Coleophoridae). Zootaxa 3341: 59–63.
- Medeiros, M.J., Bianchi, G.L., Taschetta, L.R. & Oboyski, P.T. 2016. A review of Polynesian *Carposina* Herrich-Schäffer (Lepidoptera: Carposinidae), with descriptions of four new species. *Zoological Journal of the Linnean Society* 177(1): 135–146.
- Medeiros, M.J., Davis, D.R., Howarth, F.G. & Gillespie, R. 2009. Evolution of cave living in Hawaiian *Schrankia* (Lepidoptera: Noctuidae) with description of a remarkable new cave species. *Zoological Journal of the Linnean Society* 156(1): 114–139.
- Medeiros, M.J., Haines, W.P., Carleton, M.A. & Rubinoff, D. 2017. Small survivors: unexpected endemic diversity of *Hyposmocoma* (Lepidoptera: Cosmopterigidae) moths on Kaho'olawe, a degraded Hawaiian island. *Zoological Journal of the Linnean Society* 180(3): 570–592.
- Medeiros, M.J. & Howarth, F.G. 2017. Two new endemic cave-living moths from Hawai'i Island: a new species of *Pseudoschrankia* (Erebidae), and a new species of *Mestolobes* (Crambidae). *Zootaxa* 4276(3): 435-440.
- Medeiros, M.J., Kirkpatrick, J., Elliott, C.H., Prestes, A., Eiben, J. & Rubinoff, D. 2019. Two new day-flying species of *Agrotis* Ochsenheimer (Lepidoptera: Noctuidae) from the alpine summit of the Mauna Kea Volcano. *Zootaxa* 4545(2): 277–285.
- Meyrick E. 1899. Macrolepidoptera, pp. 123–275. In: Sharp, D. (ed.). Fauna Hawaiiensis, or the Zoology of the Sandwich (Hawaiian) Isles. Vol 1(2). Cambridge University Press, Cambridge.
- Meyrick, E. 1894. On a collection of Lepidoptera from Upper Burma. *Transactions of the Entomological Society of London* **1894**: 1–30.
- Miller, S.E. & Hodges, R.W. 1995. *Platynota stultana*, the omnivorous leaf-roller, established in the Hawaiian Islands (Lepidoptera: Tortricidae). *Bishop Museum Occasional Papers*. 42: 36–39.
- Munroe, E.G. 1973. A supposedly cosmopolitan insect: the celery webworm and allies, genus Nomophila Hübner (Lepidoptera: Pyralidae: Pyraustinae). The Canadian Entomologist 105: 177–216.
- Munroe, E.G. 1995. Crambidae, pp. 34–79. In: Heppner, J.B. (ed.). Atlas of Neotropical Lepidoptera. Checklist: Part 2. Hyblaeoidea - Pyraloidea - Tortricoidea. Association for Tropical Lepidoptera, Scientific Publishers, Gainesville, Florida..
- Nakahara, L.M., Burkhart, R.M. & Funasaki, G.Y. 1992. Review and status of biological control of *Clidemia* in Hawai'i. In: Stone, C.P., Smith, S.W., Tunison, J.T. (Eds). Alien plant invasion in native ecosystems of Hawai'i: management and research. Cooperative National Park Resources Studies Unit, University of Hawai'i at Mānoa, University of Hawai'i Press. 887 pp.
- Nishida, G.M. 2002. Hawaiian Terrestrial Arthropod Checklist: Fourth Edition. Hawai'i Biological Survey, *Bishop Museum Technical Report* 22, 313 pp.
- Nuss, M., Landry, B., Mally, R., Vegliante, F., Tränkner, A., Bauer, F., Hayden, J., Segerer, A., Schouten, R., Li, H., Trofimova, T., Solis, M.A., De Prins, J. & Speidel, W. 2003–2022. Global Information System on Pyraloidea. Available from: http://www.pyraloidea.org (accessed 12 November 2021).

- **Obraztsov**, N. 1945. Versuch einer systematischen Übersicht der europäischen Eucosmini -Gattungen (Lepidoptera, Tortricidae). Zeitschrift der Wiener Entomologischen Gesellschaft **30**: 21–22.
- Parsons, M.S, Scoble, M.J., Honey, M.R., Pitkin, L.M. & Pitkin, B.R. 1999. The Catalogue. In: Scoble M.J. (Ed.) Geometrid moths of the world: a catalogue (Lepidoptera: Geometridae) Collingwood, Australia. CSIRO Publishing. 1,016 pp.
- Prestes, A.S. 2014. A new exotic noctuid for the Hawaiian archipelago: *Feltia subterranea* (Fabricius) (Lepidoptera: Noctuidae: Noctuinae). *Journal of the Lepidopterists' Society* 68(3): 220–221.
- Razowski, J. 1987. The genera of Tortricidae (Lepidoptera). Part 1. Palaearctic Chlidanotinae and Tortricinae. Acta Zoologica Cracoviensia 30: 141–355.
- Razowski, J. & Brown, J.W. 2008. New species, new combinations, and new synonymies in Neotropical *Episimus* Walsingham, 1892 (Lepidoptera: Tortricidae: Olethreutinae). *Acta Zoologica Cracoviensia* 51B: 83–144.
- Regier, J.C., Mitter, C., Davis, D.R., Harrison, T.L., Sohn, J.-C., Cummings, M.P., Zwick, A., & Mitter, K.T. 2015. A molecular phylogeny and revised classification for the oldest ditrysian moth lineages (Lepidoptera: Tineoidea), with implications for ancestral feeding habits of the mega-diverse *Ditrysia. Systematic Entomology* 40: 409–432.
- Riotte, J.C.E. 1991. Reassessment of the Noctuoidea of the Hawaiian Islands. *Bishop Museum Occasional Papers* **31**: 139-151.
- Robinson, G.S. & Nielsen, E.S. 1993. Tineid genera of Australia (Lepidoptera). Monographs on Australian Lepidoptera 2. CSIRO Publishing, Melbourne. 344 pp.
- Robinson, G.S., Ackery, P.R., Kitching, I.J., Beccaloni, G.W. & Hernández, L.M. 2010. HOSTS - A Database of the World's Lepidopteran Hostplants. Natural History Museum, London. Available from: http://www.nhm.ac.uk/hosts. (Accessed 17 February 2022).
- Shaffer, J.C. & Munroe, E. 2003. Crambidae of Aldabra Atoll (Lepidoptera: Pyraloidea). Tropical Lepidoptera Research 14(1-2): 1–110.
- Rubinoff, D. & Haines, W.P. 2006. *Hyposmocoma molluscivora* Description. *Science* **311**: 1377.
- Schmitz, P. & Rubinoff, D. 2008. Three new species of *Hyposmocoma* (Lepidoptera, Cosmopterigidae) from the Hawaiian Islands, USA based on morphological and molecular evidence. *Zootaxa* 1821: 49–58.
- Schmitz, P. & Rubinoff, D. 2009. New species of *Hyposmocoma* (Lepidoptera, Cosmopterigidae) from the remote Northwestern Hawaiian Islands of Laysan, Necker and Nihoa. *Zootaxa* 2272: 37–53.
- Schmitz, P. & Rubinoff, D. 2011a. Ecologically and morphologically remarkable new cosmet moth species of the genus *Hyposmocoma* (Lepidoptera: Cosmopterigidae) endemic to the Hawaiian Islands with reference to the spectacular diversity of larval cases. *Annals of the Entomological Society of America* 104: 1–15.
- Schmitz, P. & Rubinoff, D. 2011b. The Hawaiian amphibious caterpillar guild: New species of *Hyposmocoma* (Lepidoptera: Cosmopterigidae) confirm distinct aquatic invasions and complex speciation patterns. *Zoological Journal of the Linnean Society* 162: 15–42.
- Solis, M.A. 2006. Key to selected Pyraloidea larvae intercepted at US ports of entry: Revision of Pyraloidea in "Keys to some frequently intercepted lepidopterous larvae" by D.M. Weisman 1986. Proceedings of the Entomological Society of Washington 101(3): 1–58.

- Sourakov, A., Plotkin, D., Kawahara, A.Y., Xiao, L., Hallwachs, W. & Janzen, D. 2015. On the taxonomy of the erythrina moths *Agathodes* and *Terastia* (Crambidae: Spilomelinae): Two different patterns of haplotype divergence and a new species of *Terastia*. *Tropical Lepidoptera Research*. 25(2): 80–97.
- Starr, F. & Starr, K. 2011. New arthropod records from Maui Nui. Bishop Museum Occasional Papers 109: 35–42.
- Starr, F. & Starr, K. 2012. New arthropod records from Maui, Moloka'i, and Lāna'i. Bishop Museum Occasional Papers 112: 39–42.
- Starr, F., Starr, K. & Loope, L. 2006. New arthropod records from Kaho'olawe. Bishop Museum Occasional Papers 88: 47–53.
- Starr, F., Starr, K. & Loope, L.L. 2004. New arthropod records for Kaho'olawe. Bishop Museum Occasional Papers 79: 50–54.
- Swezey, O.H. 1923. The Erythrina twig-borer (Terastia meticulosalis) in Hawaii (Pyralidae, Lepidoptera). Proceedings of the Hawaiian Entomological Society 5(2): 297–298.
- Tavares, J., Hensley, D., Deputy, J., Tsuda, D. & Hara, A. 1998. Bougainvillea looper. Insect Pests. Cooperative Extension Service, College of Tropical Agriculture and Human Resources, University of Hawai'i at Mānoa. CTAHR publication IP-2. 1 p.
- Nieukerken, E.J. van, Kaila, L., Kitching, I.J., Kristensen, N.P., Lees, D.C., Minet, J., Mitter, C., Mutanen, M., Regier, J.C., Simonsen, T.J., Wahlberg, N., Yen, S.-H., Zahiri, R., Adamski, D., Baixeras, J., Bartsch, D., Bengtsson, B.Å., Brown, J.W., Bucheli, S.R., Davis, D.R., De Prins, J., De Prins, W., Epstein, M.E., Gentili-Poole, P., Gielis, C., Hättenschwiler, P., Hausmann, A., Holloway, J.D., Kallies, A., Karsholt, O., Kawahara, A.Y., Koster, S. (J.C.), Kozlov, M.V., Lafontaine, J.D., Lamas, G., Landry, J.-F., Lee, S., Nuss, M., Park, K.-T., Penz, C., Rota, J., Schintlmeister, A., Schmidt, B.C., Sohn, J.-C., Solis, M.A., Tarmann, G.M., Warren, A.D., Weller, S., Yakovlev, R.V., Zolotuhin, V.V. & Zwick, A. 2011. Order Lepidoptera Linnaeus, 1758. In: Zhang, Z.-Q. (Ed.), Animal biodiversity: An outline of higher-level classification and survey of taxonomic richness. *Zootaxa* 3148: 212–221.
- Vorsino, A.E., Taniguchi, G.Y. & Wright, M.G. 2005. Opogona sacchari (Lepidoptera: Tineidae), a new pest of pineapple in Hawaii. Proceedings of the Hawaiian Entomological Society 37: 97-98.
- Wagner, W.L., Herbst, D.R. & Sohmer, S.H. 1999. Manual of the flowering plants of Hawai'i. Revised edition. University of Hawai'i Press/Bishop Museum Press, Honolulu. 1,919 pp.
- Zahiri, R., Kitching, I.J., Lafontaine, J.D., Mutanen, M., Kaila, L., Holloway, J.D. & Wahlberg, N. 2011. A new molecular phylogeny offers hope for a stable family level classification of the Noctuoidea (Lepidoptera). *Zoologica Scripta* 40: 158–173.
- Zahiri, R., Lafontaine, J.D., Holloway, J.D., Kitching, I.J., Schmidt, B.C., Kaila, L. & Wahlberg, N. 2013. Major lineages of Nolidae (Lepidoptera, Noctuoidea) elucidated by molecular phylogenetics. *Cladistics* 29: 337–359.
- Zilli, A. & Hogenes, W. 2002. An annotated list of the fruit-piercing moth genus *Eudocima* Billberg, 1820 (*sensu* Poole) with descriptions of four new species (Lepidoptera: Noctuidae: Catocalinae). *Quadrifina* 5: 153–207.
- Zimmerman, E.C. 1958a. Macrolepidoptera. Insects of Hawaii 7, 542 pp.
- Zimmerman, E.C. 1958b. Pyraloidea. Insects of Hawaii 8, 456 pp.
- Zimmerman, E.C. 1978. Microlepidoptera. Insects of Hawaii 9, 1,903 pp.

(2002)
Nishida
checklist of
pidoptera c
s to the Le
change
nt status
establishment status
ic and
. Taxonomic and
e 1.
ble

Family in Nishida 2002*	Name in Nishida 2002*	Current family	Current name/status	Notes/Source	Status in Nishida 2002*	Proposed status Notes/Source	Notes/Source
Acrolepiidae		Glyphipterigidae	Acrolepiinae	van Nieukerken <i>et al</i> ., 2011			
Agonoxenidae		Elachistidae	Agonoxeninae	van Nieukerken <i>et al</i> ., 2011			
Arctiidae		Erebidae	Arctiinae	van Nieukerken <i>et al</i> ., 2011			
Arctiidae	Utetheisa pulchelloides	Erebidae	Utetheisa pulchelloides		advNE?	advNE	8
Carposinidae	Carposina bullata				purNE?	purNE	Conant et al ., (2013)
Castniidae	Castnia licus	Castniidae		Lamas, 1995	advNE?	advNE	8
Coleophoridae	Coleophora parthenica				purNE?	purNE	Conant et al ., (2013)
Coleophoridae d	Pigritia uuku <sup>d</sup>	Blastobasidae	Pigritia uuku	van Nieukerken <i>et al</i> ., 2011		adv?d	
Cosmopterigidae	Pyroderces badia	Cosmopterigidae	Anatrachyntis badia	Koster & Sinev, 2003	adv		
Cos mopteri gi dae	Pyroderces rileyi	Cosmopterigidae	Anatrachyntis nleyi	Koster & Sinev, 2003	adv		
Crambidae	Ategumia adipalis				pur	purNE	8
Crambidae	Ategumia ebulealis			,	pur	err	Nakahara <i>et al</i> ., (1992)
Crambidae	Ategumia matutinalis				purNE?	pur	Nakahana <i>et al</i> ., (1992)
Crambidae	Blaphala homoesomella	Pyralidae	Baphala homoeosomella	q	burgua		
Crambidae	Diaphania bivitralis	Crambidae	Glyphodes bivitralis	Nuss et al., 2003-2022	dua		
Crambidae	Hyperectis dioctias	Crambidae	Hydrin's dioctias	Mally <i>et al</i> ., 2019	adv	adv?	Zimmerman (1958b)
Crambidae	Pleuroptya aurantiacalis	Crambidae	Patania balteata	Nuss et al., 2018	dua		
Crambidae	Pyrausta perelegans	Crambidae	Glyphodes perelegans	Nuss et al., 2003-2022	pur		
Crambidae	Salbia haemorrhoidalis	Crambidae	Orphanostigma haemorrhoidalis	Shaffer & Munroe, 2003	pur		
Crambidae	Synclita obliteralis	Crambidae	Elophila obliteralis 9	Nuss et al., 2003-2022	adv		
Crambidae	Terastia subjectalis	Crambidae	Terastia sp.	See comments in text	adv		
Crambidae	Uresiphita polygonalis virescens	Crambidae	Uresiphita gilvata	Nuss et al., 2003-2022	end?	adv	Mally et al., 2019
Erebidae	Secusio extensa <sup>e</sup>	Erebidae	Galtara extensa	See comments in text	pure		
3elechiidae	Anarsia lineatella				advNE?	advNE	8
Gelechiidae	Autosticha	Autostichidae	Autosticha 9	van Nieukerken <i>et al</i> ., 2011	adv		
Gelechiidae	Stoeberhinus testaceus	Autostichidae	Stoeberhinus testaceus	Hodges, 1998	adv		
Geometridae	Anacamptodes fragilaria	Geometridae	Iridopsis fragilaria	Parsons et al., 1999	adv		
Geometridae	Macaria abydata	Geometridae	Psamatodes abydata	Ferguson, 2008	adv		
Heli odi nidae	Schreckensteinia	Schreckensteiniidae	1	van Nieukerken <i>et al</i> ., 2011			
Hesperii dae	Catochrysops cnejus	Lycaenidae	Euchrysops cnejus	Bridges, 1994 b	purNE		
-ycaenidae	Cyanophrys amyntor			,	purNE?	purNE	8
-ycaenidae	Thecla sp. nr. polybetes	Lycaenidae	Parthasius sp. nr. polibetes	Bridges, 1994 b	purNE?	purNE	a
-ymantriidae		Erebidae	Lymantriinae	van Nieukerken <i>et al</i> ., 2011			
-yonetiidae	Bedellia	Bedelliidae	Bedellia	van Nieukerken <i>et al</i> ., 2011			
-yonetiidae	Bucculatrix	Bucculatricidae	Bucculatrix	van Nieukerken <i>et al</i> ., 2011			
Momphidae	Lavema herellara ?	Momphidae	Mompha eloisella	See comments in text	dua		
Aomphidae	Mompha trithalama				purNE?	pur	Conant et al ., (2013)
Voctuidae	Achaea	Erebidae	Achaea 9	Zahiri et al., 2011			
Voctuidae	Anomis	Erebidae	Anomis 9	Zahiri et al., 2011			
Voctuidae	Anomis vulpicolor	Erebidae	Gonitis vulpicolor	Holloway, 2005	end		
Voctuidae	Antiblemma	Erebidae	Antiblemma 9	Zahiri et al 2011			

Family in Nishida 2002*	Name in Nishida 2002*	Current family	Current name/status	Notes/Source	Status in Nishida 2002*	Proposed status Notes/Source	Notes/S ource
Noctuidae	Bocana	Erebidae	Bocana 9	Zahiri et al., 2011			
Noctuidae	Callopistria maillardi	Noctuidae	Callopistria floridensis	See comments in text	adv		
Noctuidae	Diastema tigris		,		pur	purNE	Conant et al., (2013)
Noctuidae	Discestra trifolii	Noctuidae	Anarta trifolii 9	Matsunaga et al., 2019	adv	advNE	Riotte (1991)
Noctuidae	Earias	Nolidae	Earias	Zahiri et al., 2013			
Noctuidae	Eublemma	Erebidae	Eublemma a	Zahiri et al., 2011			
Noctuidae	Eudocima	Erebidae	Eudocima a	Zahiri et al., 2011			
Noctuidae	Eudocima fullonia	Erebidae	Eudocima phalonia	Zilli & Hogenes, 2002	adv		
Noctuidae	Grapholitha molesta	Tortricidae	Grapholita molesta	q	dua		
Noctuidae	Hypena	Erebidae	Hypena 9	Zahiri et al., 2011			
Noctuidae	Hypocala	Erebidae	Hypocala 9	Zahiri et al., 2011			
Noctuidae	Lycophotia porphyrea	Noctuidae	Peridroma saucia	See comments in text	adv	еп	See comments in text
Noctuidae	Melipotis	Erebidae	Melipotis 9	Zahiri et al., 2011			
Noctuidae	Mouralia tinctoides				advNE?	adv	See comments in text
Noctuidae	Ophiusa	Erebidae	Ophiusa 9	Zahiri et al., 2011			
Noctuidae	Pandesma	Erebidae	Pandesma 9	Zahiri et al., 2011			
Noctui dae	Penicillaria	Euteliidae	Penicillaria	Zahiri <i>et al.</i> , 2011			
Voctui dae	Pericyma cruegeri	Erebidae	Pericyma cruegeri		adv	advNE	Riotte (1991) a
Voctui dae	Polydesma	Erebidae	Polydesma 9	Zahiri et al., 2011		,	
Voctui dae	Pseudaletia	Noctuidae	Mythimna	Hacker <i>et al</i> ., 2002			ı
Voctui dae	P seudos chrankia	Erebidae	P seudos chrankia	Zahiri et al., 2011		,	
Voctui dae	Rhynchopalpus brunellus	Nolidae	Meganola brunellus	László et al., 2015	pur		ı
Noctui dae	Schrankia	Erebidae	Schrankia 9	Zahiri et al., 2011			
Voctui dae	Schrankia arrhecta	Erebidae	junior syn. of Schrankia altivolans	Medeiros et al., 2009	end		
Voctui dae	Schrankia oxygramma	Erebidae	junior syn. of Schrankia altivolans	Medeiros et al., 2009	end	,	
Voctui dae	Schrankia sarothrura	Erebidae	junior syn. of Schrankia altivolans	Medeiros et al., 2009	end		ı
Voctui dae	Schrankia simplex	Erebidae	junior syn. of Schrankia altivolans	Medeiros et al., 2009	end	,	
Voctui dae	Simplicia	Erebidae	Simplicia 9	Zahiri et al., 2011			
Voctui dae	Stictoptera	Euteliidae	Stictoptera	Zahiri <i>et al.</i> , 2011			
Voctui dae	Targala	Euteliidae	Targalla	Zahiri <i>et al.</i> , 2011			
Voctui dae	Trichoclea edwardsi	Noctuidae	Anarta edwardsii 9	Matsunaga et al., 2019	adv	advNE	Riotte (1991)
Voctui dae	Trichoclea postica	Noctuidae	Anarta decepta 9	Matsunaga et al., 2019	adv		
<b>Decophoridae</b>	Agonopterix uli cetella	Depressariidae	Agonopterix umbellana	Ireson <i>et al</i> ., 2013	purNE?	pur	Conant et al ., (2013)
Oecophoridae	Ethmia	Depressariidae	Ethmia	Heik kilä <i>et al</i> ., 2014			
Oecophoridae	Ptochoryctis tsugensis	Xyloryctidae	Metathrinca tsugensis	Hodges, 1998	qua		
<b>Decophoridae</b>	Thyrocopa	Xyloryctidae	Thyrocopa	Medeiros, 2009			
Oecophoridae	Thyrocopa adumbrata	Xyloryctidae	junior syn. of Thyrocopa alterna	Medeiros, 2009	end		
Oecophoridae	Thyrocopa argentea	Xyloryctidae	junior syn. of Thyrocopa indecora	Medeiros, 2009	end		
Oecophoridae	Thyrocopa criminosa	Xyloryctidae	junior syn. of Thyrocopa usitata	Medeiros, 2009	end	,	
Oecophoridae	Thyrocopa depressariella	Xyloryctidae	junior syn. of Thyrocopa abusa	Medeiros, 2009	end		
Oecophoridae	Thyrocopa fraudulentella	Xyloryctidae	junior syn. of Thyrocopa abusa	Medeiros, 2009	end		

Family in Nishida 2002*	Name in Nishida 2002*	Current family	Current name/status	Notes/Source	Status in Nishida 2002*	Proposed status	Notes/Source
Oecophoridae	Thyrocopa inemis	Xyloryctidae	junior syn. of <i>Thyrocopa alterna</i>	Medeiros, 2009	end		
Oecophoridae	Thyrocopa ingeminata	Xyloryctidae	junior syn. of Thyrocopa abusa	Medeiros, 2009	end		
Oecophoridae	Thyrocopa librodes	Xyloryctidae	junior syn. of Thyrocopa usitata	Medeiros, 2009	end		
<b>Decophoridae</b>	Thyrocopa mediomaculata	Xyloryctidae	junior syn. of Thyrocopa apatela	Medeiros, 2009	end		
<b>Decophoridae</b>	Thyrocopa nubifer	Xyloryctidae	junior syn. of Thyrocopa abusa	Medeiros, 2009	end		
<b>Decophoridae</b>	Thyrocopa pallida	Xyloryctidae	junior syn. of Thyrocopa abusa	Medeiros, 2009	end		
<b>Decophoridae</b>	Thyrocopa phycidiformis	Xyloryctidae	junior syn. of Thyrocopa brevipalpis	Medeiros, 2009	end		
<b>Decophoridae</b>	Thyrocopa pulverulenta	Xyloryctidae	junior syn. of Thyrocopa epicapna	Medeiros, 2009	end		
<b>Decophoridae</b>	Thyrocopa sucosa	Xyloryctidae	junior syn. of Thyrocopa usitata	Medeiros, 2009	end		
<b>Decophoridae</b>	Thyrocopa tessellatella	Xyloryctidae	junior syn. of Thyrocopa indecora	Medeiros, 2009	end		
Olethreutidae		Tortricidae	Olethreutinae	Obraztsov, 1945			
Pieridae	Colias ponteri	Pieridae	Colias ponteni	q	dub		
<sup>&gt;</sup> terophoridae	Platyptilia lantanadactyla	Pterophoridae	Lantanophaga pusillidactyla	Gielis, 2006	pur	0	Gielis 2006
<sup>&gt;</sup> yralidae	Corcyra cephalonica	Pyralidae	Aphomia cephalonica 9	Nuss et al., 2003-2022	adv		
<sup>o</sup> yralidae	Ectomyelois ceratoniae	Pyralidae	Apomyelois ceratoniae <sup>a</sup>	Nuss et al., 2003-2022	adv		
byralidae	Melitara prodenialis				pur	purNE	Conant et al., (2013)
<sup>o</sup> yralidae	Pempelia genistella				purNE?	purNE	Conant et al ., (2013)
Saturniidae	Samia cecropia	Saturniidae	Hyalophora cecropia	Ferguson, 1972	qua		
Saturniidae	Samia euryalus	Saturniidae	Hyalophora euryalus	Ferguson, 1972	advNE		
Saturniidae	Telea polyphemus	Saturniidae	Antheraea polyphemus	Ferguson, 1972	advNE		
Sesiidae	Melittia oedipus				NE	pur	Culliney et al., (2003)
Sesiidae	Pennisetia marginata				pur	purNE	Conant et al ., (2013)
Sphingidae	Deilephila nerii	Sphingidae	Daphnis nerii 9	Matsunaga et al., 2019	adv		
Sphingidae	Hippotion boemaviae				qua	err	Kumashiro et al., (2002)
Sphingidae	Hippotion rosetta				dua	adv	Kumashiro et al., (2002)
Sphingidae	Hyles wilsoni perkinsi	Sphingidae	Hyles perkinsi	d'Abrera, 1986	end		
Sphingidae	Psilogramma menephron	Sphingidae	Psilogramma increta 9	Matsunaga <i>et al</i> ., 2019	adv		Matsunaga et al., 2019
Symmocidae	Oecia	Autostichidae	Oecia	van Nieukerken et al., 2011	adv		
Tineidae	Argyresthia	Argyresthiidae	Argyresthia	van Nieukerken et al., 2011			
Tineidae	Choropleca advena	Dryadaulidae	Dryadaula advena	Regier <i>et al.</i> , 2015	adv		
Tineidae	Decadarchis flavistriata	Tineidae	Erechthias flavistriata	Robinson & Nielsen, 1993	adv		
Tineidae	Decadarchis kemi	Tineidae	Erechthias kemi	Robinson & Nielsen, 1993	adv		
Tineidae	Decadarchis penicillata	Tineidae	Erechthias penicillata	Robinson & Nielsen, 1993	adv		
Tineidae	Dryadaula terpsichorella	Dry adaul idae	Dryadaula terpsichorella	Regier <i>et al.</i> , 2015	adv		
Tineidae	Monopis monachella	Tineidae	Monopis longella	See comments in text	adv		
Tortricidae	Bradleylla	Tortricidae	Nuritamburia	Koçak & Kemal, 2007			
Tortricidae	Cacoecia rosaceana	Tortricidae	Choristoneura rosaceana	Freeman, 1958	qua		
Fortricidae	Crocidosema leprara				end?	end	Zimmeman (1978)
Tortricidae	Crocidosema marcidella				end?	end	Zimmeman (1978)
Tortricidae	Crocidosema plebejana				adv?	err	Zimmeman (1978)
Tortricidae	Croesia zimmemani	Tortricidae	Acleris zimmermani	Razowski, 1987	pur		

Table 1. Taxonomic and establishment status changes to the Lepidoptera checklist of Nishida (2002) (continued)

(continued)
(2002)
f Nishida
checklist of Nishida
Lepidoptera
to the I
changes
status
establishment status
and
Taxonomic
Table 1.

Episimus utilis Tortricidae Episimus unguiculus F			
	Razowski & Brown, 2008 pur		
Tortricidae Laspey <i>resia splendana</i> Tortricidae C <i>ydia splendana</i> Brown, 1979	Brown, 1979 qua		
Tortricidae Laspeyresia ulicetana Tortricidae Cydia ulicetana Brown, 1979	own, 1979 purNE?	purNE	8
ortricidae Tortrix excessana Tortricidae Planotortrix excessana Dugdale, 1990	ugdale, 1990 qua		
ortricidae <sup>r</sup> Crocidosema blackbumii <sup>r</sup> Tortricidae Crocidosema blackbumii Zimmerman, 1978	mmerman, 1978 ť	end	Zimmerman (1978)
Yponomeutidae Prays Praydidae Prays van Nieukerken e	van Nieukerken <i>et al</i> ., 2011 -	,	

nawall of the years

<sup>b</sup> Incorrect spelling and/or family listing in Nishida (2002)

e Platyptilia lantanadactyla is a junior synonym of Lantarophaga pusillidactyla. Both species are listed in Nishida (2002), it should be omitted in future checklists unless synonyms are included. See Gielis (2006).

d Not listed in Nishida (2002). First reported from Hawaii in Medeiros & Adamski 2011.

Not listed in Nishida (2002). First reported from Hawaii in Matsunaga et al. 2019.

\* Not listed in Nishida (2002). Zmmeman (1978) diagnoses it as being distinct from C. plebejana.
# Updated taxonomy noted in Matsunaga et al.. 2019

Family	Genus	Species	Authorship	Status	Distribution	Reference
Autostichidae	undet. gen. nr. Autosticha	sp. A		adv	Ма	see references/comments in Matsunaga et al., 2019
Blastobasidae	Pigritia	uuku	Medeiros & Adamski, 2012	end?	Kh	Medeiros & Adamski, 2012
Carposinidae	Carposina	gagneorum	Medeiros & Oboyski, 2016	end	Mo	Medeiros et al., 2016
Carposinidae	Carposina	hahaiella	Doorenweerd, Austin, & Rubinoff, 2021	end	Ka	Doorenweerd et al., 2021
Carposinidae	Carposina	urbanae	Medeiros & Oboyski, 2016	end	Ka	Medeiros et al., 2016
Choreutidae	Choreutis	sp. A		adv	Ha, Ka, Ma, Oa	see references/comments in Matsunaga et al., 2019
Cosmopterigidae	Hyposmocoma	anoai	Medeiros, Haines & Rubinoff, 2017	end	Kh	Medeiros et al., 2017
Cosmopterigidae		aumakuawai	Schmitz & Rubinoff, 2011b	end	Ka	Schmitz & Rubinoff, 2011b
Cosmopterigidae	Hvposmocoma	carnivora	Schmitz & Rubinoff, 2011a	end	На	Schmitz & Rubinoff, 2011a
Cosmopterigidae	Hyposmocoma	eepawai	Schmitz & Rubinoff, 2011b	end	Ka	Schmitz & Rubinoff, 2011b
		ekemamao	Schmitz & Rubinoff, 2009	end	Lv	Schmitz & Rubinoff, 2009
Cosmopterigidae	Hyposmocoma	eliai	Schmitz & Rubinoff, 2011a	end	Ka	Schmitz & Rubinoff. 2011a
Cosmopterigidae		hooilo	Medeiros, Haines & Rubinoff, 2017	end	Kh	Medeiros et al., 2017
Cosmopterigidae		ipohapuu	Kawahara & Rubinoff, 2012	end	На	Kawahara & Rubinoff, 2012
Cosmopterigidae	21	ipowainui	Schmitz & Rubinoff, 2011b	end	Ka	Schmitz & Rubinoff. 2011b
Cosmopterigidae	21	keheieo	Schmitz & Rubinoff 2011b	end	Ma	Schmitz & Rubinoff 2011b
Cosmopterigidae		kahamanoa	Schmitz & Rubinoff, 2011b	end	Ωa	Schmitz & Rubinoff, 2011b
Cosmopterigidae		kaikuono	Schmitz & Rubinoff, 2008	end	Mo	Schmitz & Rubinoff, 2008
Cosmopterigidae		kamakou	Schmitz & Rubinoff, 2011b	end	Mo	Schmitz & Rubinoff, 2000
			Medeiros, Haines & Rubinoff, 2017			Medeiros et al., 2017
Cosmopterigidae		kamaula		end	Kh	
		kanaloa	Medeiros, Haines & Rubinoff, 2017	end	Kh	Medeiros et al., 2017
	Hyposmocoma	kapakai	Schmitz & Rubinoff, 2008	end	Oa	Schmitz & Rubinoff, 2008
Cosmopterigidae		kaupo	Schmitz & Rubinoff, 2008	end	Ma	Schmitz & Rubinoff, 2008
Cosmopterigidae		kawaikoi	Schmitz & Rubinoff, 2011b	end	Ka	Schmitz & Rubinoff, 2011b
Cosmopterigidae		kikokolu	Schmitz & Rubinoff, 2009	end	Na	Schmitz & Rubinoff, 2009
Cosmopterigidae		laysanensis	Schmitz & Rubinoff, 2009	end	Ly	Schmitz & Rubinoff, 2009
	Hyposmocoma	mahoepo	Medeiros, Haines & Rubinoff, 2017	end	Kh	Medeiros et al., 2017
Cosmopterigidae	Hyposmocoma	makawao	Kawahara & Rubinoff, 2012	end	Ma	Kawahara & Rubinoff, 2012
Cosmopterigidae		menehune	Schmitz & Rubinoff, 2009	end	Na	Schmitz & Rubinoff, 2009
Cosmopterigidae	Hyposmocoma	mokumana	Schmitz & Rubinoff, 2009	end	Ne	Schmitz & Rubinoff, 2009
Cosmopterigidae	Hyposmocoma	molluscivora	Rubinoff & Haines, 2006	end	Ma, Mo	Rubinoff & Haines, 2006
Cosmopterigidae	Hyposmocoma	moopalikea	Schmitz & Rubinoff, 2011b	end	Ma	Schmitz & Rubinoff, 2011b
Cosmopterigidae	Hyposmocoma	nihoa	Schmitz & Rubinoff, 2009	end	Na	Schmitz & Rubinoff, 2009
Cosmopterigidae	Hyposmocoma	nohomaalewa	Schmitz & Rubinoff, 2011a	end	Ka	Schmitz & Rubinoff, 2011a
Cosmopterigidae		nohomeha	Medeiros, Haines & Rubinoff, 2017	end	Kh	Medeiros et al., 2017
Cosmopterigidae	Hvposmocoma	oolea	Medeiros, Haines & Rubinoff, 2017	end	Kh	Medeiros et al., 2017
Cosmopterigidae		opuulaau	Schmitz & Rubinoff, 2011a	end	Ма	Schmitz & Rubinoff. 2011a
Cosmopterigidae		opuumaloo	Schmitz & Rubinoff, 2009	end	Ne	Schmitz & Rubinoff, 2009
Cosmopterigidae	21	pahanalo	Medeiros, Haines & Rubinoff, 2017	end	Kh	Medeiros et al 2017
Cosmopterigidae	21	papahanau	Schmitz & Rubinoff 2009	end	Na	Schmitz & Bubinoff 2009
Cosmopterigidae		papaiili	Schmitz & Rubinoff, 2011a	end	Ma	Schmitz & Rubinoff, 2011a
Cosmopterigidae	21	pukoa	Schmitz & Rubinoff, 2011a	end	Ма	Schmitz & Rubinoff, 2011a
Cosmopterigidae		punua pupumoehewa	Schmitz & Rubinoff 2011a	end	Ma	Schmitz & Rubinoff 2011a
Cosmopterigidae		tantala	Kawahara & Rubinoff, 2012	end	Oa	Kawahara & Rubinoff, 2012
	Hyposmocoma	uhauiole	Schmitz & Rubinoff, 2011b	end	Ka	Schmitz & Rubinoff, 2011b
		waauhi	Medeiros, Haines & Rubinoff, 2017	end	Kh	Medeiros et al., 2017
		waauni wahikanake			Kn Ln	
Cosmopterigidae			Schmitz & Rubinoff, 2011a	end		Schmitz & Rubinoff, 2011a
Cosmopterigidae		waihohonu	Schmitz & Rubinoff, 2011b	end	Ma	Schmitz & Rubinoff, 2011b
Cosmopterigidae		waikamoi	Schmitz & Rubinoff, 2011a	end	Ma	Schmitz & Rubinoff, 2011a
Cosmopterigidae		wailua	Schmitz & Rubinoff, 2011b	end	Ka	Schmitz & Rubinoff, 2011b
Cosmopterigidae Crambidae	Ithome Asciodes	lassula quietalis	Hodges, 1962 (Walker, 1859)	adv adv	Oa Oa	see references/comments in Matsunaga et al., 2019
Crambidae	Diaphania	nitidalis	(Stoll, 1781)	adv		see references/comments in Matsunaga et al 2019
Crambidae	Herpetogramma	sp. A	()	adv	Ha Qa	g ,
Crambidae	Mestolobes	olali	Medeiros & Howarth, 2017	end	На	Medeiros & Howarth, 2017
Crambidae	Orthomecyna	keoniae	Medeiros & Adamski, 2012	end	Kh	Medeiros & Adamski, 2012
Crambidae	Tamsica	kawikae	Medeiros & Adamski, 2012 Medeiros & Adamski, 2012	end	Kh	Medeiros & Adamski, 2012 Medeiros & Adamski, 2012
Erebidae	Galtara	kawikae extensa	(Butler, 1880)	end pur	Kn Ha. Ln. Ma	see references/comments in Matsunaga et al., 2019
Erebidae	Gaitara Oraesia	extensa excavata	(Butler, 1880) (Butler, 1878)	pur adv	Ha, Ln, Ma Ka, Ma, Oa	see references/comments in Matsunaga et al., 2019 see references/comments in Matsunaga et al., 2019
Erebidae Frebidae	Oraesia Pseudoschrankia	excavata nohoana		adv end	Ka, Ma, Oa Ha	
Erebidae Frebidae			Medeiros & Howarth, 2017			Medeiros & Howarth, 2017
Erebidae Gelechiidae	Schrankia Mesophleps	howarthi adustipennis	Davis & Medeiros, 2009	end	Ha, Ma Qa	Medeiros et al., 2009
			(Walsingham, 1897)	adv		
Geometridae	Chloroclystis	sp. A		adv	Oa	
Geometridae	Pleuroprucha	sp. A		adv	Ka, Ma, Oa	
Geometridae	Scopula	personata	(Prout, 1913)	adv		see references/comments in Matsunaga et al., 2019
Geometridae	undet. gen.	sp. A		adv	Oa	identified here as Pleuroprucha sp. A; see Matsunaga et al., 2019
Gracillariidae	Caloptilia	coruscans	(Walsingham, 1907)	adv	Ha	see references/comments in Matsunaga et al., 2019
Gracillariidae	Philodoria	alakaiensis	Kobayashi, Johns & Kawahara, 2021	end	Ka	Kobayashi et al., 2021
Gracillariidae	Philodoria	funkae	Kobayashi, Johns & Kawahara, 2021	end	Ka	Kobayashi et al., 2021
Gracillariidae	Philodoria	haelaauensis	Kobayashi, Johns & Kawahara, 2021	end	Ma, Mo	Kobayashi et al., 2021
	Philodoria	hesperomanniella	Kobayashi, Johns & Kawahara, 2021	end	Ma, Oa	Kobayashi et al., 2021
Gracillariidae	Philodoria	kauaulaensis	Kobayashi, Johns & Kawahara, 2018	end	Ma	Kobayashi et al., 2018
Gracillariidae Gracillariidae	1 modolia			end	На	Kobayashi et al., 2021
	Philodoria	keaensis	Kobayashi, Johns & Kawahara, 2021	enu	i ia	
Gracillariidae		keaensis keahii	Kobayashi, Johns & Kawahara, 2021 Kobayashi, Johns & Kawahara, 2021	end	Ма	Kobayashi et al., 2021
Gracillariidae Gracillariidae	Philodoria					

Family	Genus	Species	Authorship	Status	Distribution	Reference
Gracillariidae	Philodoria	lama	Kobayashi, Johns & Kawahara, 2021	end	Ln, Ma, Oa	Kobayashi et al. , 2021
Gracillariidae	Philodoria	limahuliensis	Kobayashi, Johns & Kawahara, 2021	end	Ka	Kobayashi et al., 2021
Gracillariidae	Philodoria	napaliensis	Kobayashi, Johns & Kawahara, 2021	end	Ka	Kobayashi et al., 2021
Gracillariidae	Philodoria	obamaorum	Kobayashi, Johns & Kawahara, 2021	end	Ha	Kobayashi et al., 2021
Gracillariidae	Philodoria	opuhe	Kobayashi, Johns & Kawahara, 2021	end	Oa	Kobayashi et al. , 2021
Gracillariidae	Philodoria	platyphylliella	Kobayashi, Johns & Kawahara, 2021	end	Ma	Kobayashi et al., 2021
Gracillariidae	Phyllocnistis	citrella	Stainton, 1856	adv	Ha, Ka, Ma, Mo, Oa	see references/comments in Matsunaga et al., 2019
Limacodidae	Dama	pallivitta	(Moore, 1877)	adv	Ka, Ha, Ma, Oa	see references/comments in Matsunaga et al., 2019
Lycaenidae	Zizina	otis	(Fabricius, 1787)	adv	Ha, Ka, Oa	see references/comments in Matsunaga et al., 2019
Meessiidae	Eudarcia	sp. A		adv	Ka, Kh, Ma, Oa	
Noctuidae	Agrotis	helela	Medeiros, 2019	end	Ha	Medeiros et al., 2019
Noctuidae	Agrotis	kuamauna	Medeiros & Kirkpatrick, 2019	end	На	Medeiros et al., 2019
Noctuidae	- Argyrogramma	verruca	(Fabricius, 1794)	adv	Ha, Oa	
Noctuidae	Ctenoplusia	albostriata	(Bremer & Grey, 1853)	adv	Ma, Oa	see references/comments in Matsunaga et al., 2019
Noctuidae	Feltia	subterranea	(Fabricus, 1794)	adv	Ha, Ln, Ma,Mo, Oa	see references/comments in Matsunaga et al., 2019
Papilionidae	Battus	philenor	(Linneaus, 1771)	advNE	? Oa	
Pieridae	Abaeis	nicippe	(Cramer, 1779)	adv	Ha, Ka, Kh, Ma, Mo, Oa	see references/comments in Matsunaga et al., 2019
Pieridae	Phoebis	agarithe	(Boisduval, 1836)	adv	Ka, Ma, Oa	see references/comments in Matsunaga et al., 2019
Pyralidae	Loryma	cf. recusata	(Walker, 1863)	adv	Ha, Ma	see references/comments in Matsunaga et al., 2019
Pyralidae	Trachylepidia	fructicassiella	Ragonot, 1887	adv	Oa	
Sphingidae	Hippotion	rosetta	(Swinhoe, 1892)	adv	Ha, Ka, Ma, Oa	see references/comments in Matsunaga et al., 2019
Tineidae	Erechthias	pelotricha	(Meyrick, 1926)	adv	Oa	
Tineidae	undet. gen.	sp. A		adv	Ka, Kh, Ma, Oa	possibly the same as Eudarcia sp. A identified here; see Howarth & Preston, 2002
Tortricidae	Eucosmogastra	poetica	(Meyrick, 1909)	advNE	? Oa	
Xyloryctidae	Thyrocopa	apikia	Medeiros, 2009	end	Mo	Medeiros, 2009
Xyloryctidae	Thyrocopa	elikapekae	Medeiros, 2009	end	Ka	Medeiros, 2009
Xyloryctidae	Thyrocopa	kanaloa	Medeiros, 2009	end	Kh	Medeiros, 2009
Xyloryctidae	Thyrocopa	kea	Medeiros, 2009	end	Ka	Medeiros, 2009
Xyloryctidae	Thyrocopa	kokeensis	Medeiros, 2009	end	Ka	Medeiros, 2009
Xyloryctidae	Thyrocopa	neckerensis	Medeiros, 2009	end	Ne	Medeiros, 2009
Xyloryctidae	Thyrocopa	nihoa	Medeiros, 2009	end	Na	Medeiros, 2009

Table 2. Additions to the Lepidoptera checklist of Nishida (2002) (continued)

Island distribution: Ha=Hawaii, Ka=Kauai, Kh-Kahoolawe, Ln=Lanai, Ly=Laysan, Ma=Maui, Mo=Molokai, Ne=Necker, Na=Nahoa, Oa=Oahu

Records of the Hawaii Biological Survey for 2021. Edited by Neal L. Evenhuis. *Bishop Museum Occasional Papers* 142: 75–87. (2022)

lsid:zoobank.org:pub:38EA4820-865E-4FD0-9FA5-E4BFB39CE961

# The *Scaptomyza cyrtandrae* species group, with the description of a new species (Diptera: Drosophilidae)

BEN BURGUNDER, AUGUSTO SANTOS RAMPASSO, AND PATRICK O'GRADY<sup>1</sup> Department of Entomology, Cornell University, 129 Garden Avenue, Comstock, Room 3140, Ithaca, New York 14853, USA

Abstract. The genus *Scaptomyza* includes over 270 species, about half of which are endemic to the Hawaiian Islands. These species show similar levels of host plant specificity and single island endemism as their sister group, the Hawaiian *Drosophila*, although they display less dimorphism in secondary sexual characters. Instead, *Scaptomyza* species possess diverse characters associated with the male terminalia, even between closely related species. Here we use dissections of male terminalia between two closely related taxa found living on the undersides of leaves of native *Cyrtandra* species to erect the *Scaptomyza cyrtandrae* group and describe one new species, *Scaptomyza neocyrtandrae* Burgunder, Rampasso, and O'Grady, from the island of Maui.

Key words: Elmomyza, Hawaiian Islands, description, Drosophilidae, taxonomy

# **INTRODUCTION**

The genus *Scaptomyza* was erected by Hardy (1849) for *Scaptomyza graminum* and contains a total of 273 described species, 148 of which are endemic to the Hawaiian Islands (Rampasso & O'Grady 2022). Currently, twenty-one subgenera are placed within *Scaptomyza* (O'Grady *et al.* 2010), including several endemic Hawaiian groups formerly considered to be genera (*Grimshawomyia* and *Titanochaeta*) or subgenera (*Engiscaptomyza*) of *Drosophila*, but synonymized with *Scaptomyza* on the basis of male terminalia characters (O'Grady *et al.* 2003). In addition, Magnacca & O'Grady (2008) transferred eight *Drosophila* species to various subgenera of *Scaptomyza* on the basis of male terminal morphology. Nine *Scaptomyza* subgenera are either completely endemic to the Hawaiian archipelago (*Alloscaptomyza*, *Elmomyza*, *Engiscaptomyza*, *Exalloscaptomyza*, *Grimshawomyia*, *Tantalia*, and *Titanochaeta*) or contain species which are endemic to this island chain (*Bunostoma* and *Rosenwaldia*). The remaining 125 described species of *Scaptomyza* are placed in eleven subgenera and are found elsewhere in the world (O'Grady *et al.* 2010; Rampasso & O'Grady 2022; Wheeler 1981, 1986).

Throckmorton (1966) referred to all members of the genus *Scaptomyza* as "scaptoids" and considered the Hawaiian and mainland taxa to be monophyletic. O'Grady & DeSalle (2008) used a molecular phylogeny to examine the evolutionary and biogeographic history of this group. Their study supported all members of the genus *Scaptomyza* as the monophyletic sister group to the endemic Hawaiian *Drosophila*, which has been corroborated by several recent studies (Finet *et al.* 2021; Katoh *et al.* 2017; Lapoint *et al.* 2013; Russo *et al.* 2013; Suvorov *et al.* 2021; Yassin 2013) and reviewed in O'Grady & DeSalle (2018a, b). The mainland taxa were derived from a Hawaiian ancestor that left Hawaii and subsequently diversified within the past ~10 million years. The Hawaiian *Scaptomyza* have underdone significant radiation, particularly within the past 5 million

<sup>1.</sup> Corresponding author: ogrady@cornell.edu

years, as more high islands with suitable rainforest habitat have emerged in the archipelago (Lapoint *et al.* 2013).

The Hawaiian endemic subgenus *Elmomyza* is the largest group in *Scaptomyza*, with 85 described species (Bächli 2021; O'Grady *et al.* 2010; Rampasso & O'Grady 2022). Based on undescribed material present in the entomology collection at the Bernice Pauahi Bishop Museum, University of Hawai'i, Manoa, and in the Cornell University Insect Collection, the actual number of species in this subgenus may be nearly double the current number (O'Grady & Rampasso, pers. observ.). While additional taxonomic work focusing on the subgenus *Elmomyza* is necessary, this clade can be divided further into groups of closely related species on the basis of external morphology and ecological associations. For example, there are several clades distributed throughout the high islands that are associated with the same plant genera (Magnacca *et al.* 2008), suggesting the ancestor of these clades may have adapted to a host plant in the past and radiated on plants with similar chemistries, similar to the evolutionary pattern observed in the Hawaiian *Drosophila* (O'Grady *et al.* 2011).

Phylogenetic relationships within the genus *Scaptomyza* are poorly understood (reviewed in O'Grady & DeSalle 2018b). Lapoint *et al.* (2013) produced a phylogeny of 63 *Scaptomyza* species, representing 13 of the 21 established genera, using a dataset of ~5,000 molecular characters. Several Hawaiian subgenera (*Alloscaptomyza, Bunostoma, Engiscaptomyza, Grimshawomyia, Rosenwaldia, Tantalia, and Titanochaeta*) were recovered as monophyletic. Interestingly, the largest subgenus, *Elmomyza, was paraphyletic with respect to the subgenera Rosenwaldia and Tantalia.* Sampling within *Elmomyza included 25 described and 5 putative new species, accounting for about 30% of the known species diversity in this subgenus. The phylogeny sampled both <i>S. cyrtandrae* and *S. neocyrtandrae* and suggested that they were sister taxa with weak support (<50% bootstrap, 96% posterior probability). Clearly, additional taxon sampling and an expanded number of molecular characters will need to be analyzed before we have a more resolved understanding of evolutionary relationships within and between *Scaptomyza* subgenera.

Here we describe a new species of *Scaptomyza*, *S. neocyrtandrae* Burgunder *et al.*, and erect the *cyrtandrae* species group within subgenus *Elmomyza*, based on a combination of ecological associations, morphological characters, and phylogenetic relationships.

#### MATERIAL AND METHODS

# Collections

Specimens were either aspirated directly from leaves of *Cyrtandra* spp. or swept from vegetation. This species is endemic to the island of Maui and has been collected in the Waikamoi Forest Preserve on East Maui, roughly at 4,000 ft. in elevation. Collection numbers are preceded with an O (O'Grady Collections), an L (Lapoint Collections) or an M (Magnacca Collections). Six-digit barcodes refer to O'Grady Lab Accession numbers. Museum abbreviations follow Evenhuis (2021).

# Species Descriptions and Imaging

Hardy (1965) described *Scaptomyza cyrtandrae* based on individuals collected in the Napau Crater, Hawai'i, in July 1956. Through the following decades, additional collections of morphologically similar individuals from the hirsute leaves of *Cyrtandra* spp. (Gesneriaceae) were made on the Big Island of Hawai'i and on Maui. Upon examination of the male terminalia of specimens sampled on each island, it became evident that they were two distinct entities, and the population collected on Maui was an undescribed species.




Fig. 1: Habitus of *Scaptomyza cyrtandrae* Hardy, 1965 in left lateral (A) and dorsal (B) views. Scale bar = 1 mm. Photo: A.S. Rampasso.

All material was sorted to species and individuals within each of the two *cyrtandrae* group species were verified as conspecific prior to dissection and description. Measurements and indices follow Hardy *et al.* (2001), whereas all morphological characters follow recent nomenclatural revisions (Cumming & Wood 2009, 2017; Rampasso & O'Grady 2021; Rice *et al.* 2019). The holotype and allotype are housed in the Bernice Pauahi Bishop Museum. Paratypes are present in the Cornell University Insect Collection and the University of Hawai'i at Manoa Insect Museum.

We used different individuals for the habitus and terminalia imaging. Although paratypes of *S. neocyrtandrae* were dissected, no holotypes were dissected. The habitus of two ethanol-preserved male individuals belonging to *Scaptomyza cyrtandrae* (Fig. 1) and two males of *Scaptomyza neocyrtandrae* sp. nov. (Fig. 2) were imaged. Material was held in position using white aquarium sand, then covered in ethanol prior to being imaged at different depths of focus in under a Nikon SMZ1500 stereomicroscope equipped with an Excelis HD Microscope Camera with an 11.6-in AU-600-HDS monitor. One male of each species was imaged in left lateral view, and the other, in dorsal view. Sets of 69–87 photos were taken with 15–20× magnification and the software CombineZP was used to stack the photos into all-in-focus composites, following Vilela & Prieto (2018)

One ethanol-preserved male specimen of *Scaptomyza cyrtandrae* (Figs. 3 and 4) and another of *Scaptomyza neocyrtandrae* sp. nov. (Fig. 5) were dissected and subsequently pointed. The technique of terminalia dissection is based on Wheeler & Kambysellis (1966), Kaneshiro (1969) and Bächli *et al.* (2004). The sclerites were disarticulated in depression slides filled with 70% ethanol, using a pair of entomological pins, and terminalia slides were prepared using Euparal as the mounting medium.

Slides were stored at room temperature and imaged under a Macroscopic Solutions Macropod Pro and Canon EOS 6D DSLR camera body using EF 70–200 mm zoom lens with  $50 \times$  Mitutoyo objective lens in at least three positions (posterior, oblique posterior, and left lateral views). For each view, a set of 147–462 photos were taken in different depths of focus and stacked using Zerene Stacking Software Version 1.04 (Zerene Systems, LLC 2014). Since the male terminalia of *S. cyrtandrae* was heavily sclerotized and has multiple overlapping sclerites, initially the surstylus was disarticulated from the epandrium, and then the hypandrium and associated sclerites were disarticulated from the epandrium as well and imaged following the same methodology. The resulting all-infocus composites were edited on Adobe Photoshop 2021 to remove the background and correct color and white balance. The analyzed terminalia and the remaining of the abdomens were stored in microvials filled with glycerol and attached by the stopper to the pins of the dissected specimens.

# Scaptomyza cyrtandrae Hardy, 1965

(Figs. 1, 3, 4)

Scaptomyza cyrtandrae Hardy, 1965: 673.

**Diagnosis.** *Scaptomyza cyrtandrae* is characterized by having four rows of acrostichal setae, a yellow body and two pairs of dorsocentral setae. It differs from its closest sibling species, *S. neocyrtandrae* Burgunder, Rampasso & O'Grady, by characters of the male terminalia (Fig. 3).


Distribution. Hawaiian Islands: Hawai'i.

**Ecology.** This species is associated with native *Cyrtandra* as both feeding and breeding sites (Hardy 1965).

**Measurements.** N=23: TL=0.6 mm (0.6); WL=1.5 mm (1.5); TL/WL=0.4 (0.4); CI=2.65 (2.6-2.7); 4V=1.75 (1.5-2.0); 5X=1.6 (1.4-1.8); 4C=0.9 (0.8-1.0); M=0.55 (0.5-0.6). N=19: TL =0.6 mm; WL=1.4 mm; TL/WL=0.4; CI=2.3; 4V=1.8; 5X=1.8; 4C=0.9; M=0.5.

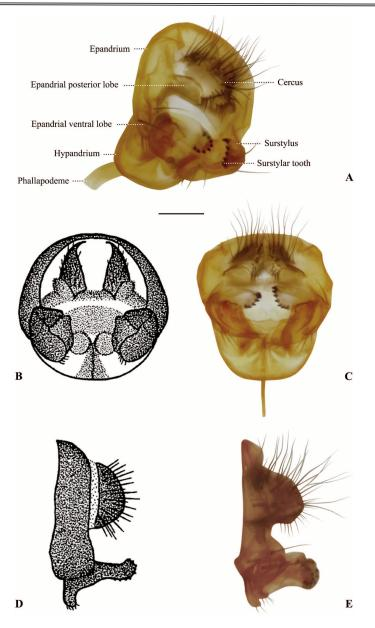
**Types.** The holotype male and allotype female are deposited in the BPBM. **Hawai'i:** Napau Crater, 2,900 ft [884 m], Jul 1956, D.E. Hardy.

Material Examined. Hardy (1965) reported this species from a number of localities on the Big Island of Hawaii. Additional material, present in the BPBM, UHM, and CUIC collections has been examined. Hawaii: Crater Road, Kilauea, Hawaii, 3,300 ft [1,005 m], Jun 1918, W.M. Giffard; Upper Ola'a Forest, 4,000 ft [1219 m], Aug 1952, D.E. Hardy, W.C. Mitchell; Upper Ola'a Forest, 4,000 ft [1,219 m], Jul



**Fig. 2**: Habitus of *Scaptomyza neocyrtandrae* Burgunder, Rampasso and O'Grady, sp. nov. in left lateral (**A**) and dorsal (**B**) views. Scale bar = 1 mm. Photo: A.S. Rampasso.

1953, D.E. Hardy, W.C. Mitchell; Upper Ola'a Forest, 4,000 ft [1,219 m], Jul 1956, D.E. Hardy, W.C. Mitchell; Hawaii Volcanoes National Park, Thurston Lava Tube, on leaves of Cyrtandra, Aug 1957, John W. Beardsley; Hawaii Volcanoes National Park, Thurston Lava Tube, on leaves of Cyrtandra, Apr 1962, H.A. Bess; Hawaii Volcanoes National Park, Thurston Lava Tube, on leaves of Cyrtandra, Dec 1962, John W. Beardsley; Stainback Highway, near Kulani Prison Camp, 25 mi [40.5 km] from Hilo, 7-8 Feb 1999, O49.C, 200341, P.M. O'Grady, S.L. Montgomery; Hawaii Volcanoes National Park, Kīpuka Kī, 9 Sep 2000, O99.8, 200177, P.M. O'Grady, D. Foote; Hawaii Volcanoes National Park, Ola'a Forest, 20 Oct 2000, O112.4, 200342, P.M. O'Grady; Hawaii Volcanoes National Park, Thurston Lava Tube, aspirated from Cvrtandra, 7 Jul 2004, O249.1, 201465, P.M. O'Grady, C.D. Specht, M. Gianullo; Hawaii Volcanoes National Park, Mauna Ulu, 11 Aug 2005, 313.I, 201201, P.M. O'Grady, G.M. Bennett; Stainback Highway, Tom's Trail, 3,200 ft [975 m], 1 Oct 2006, L3.6, 202313, R.T. Lapoint, G.M. Bennett, K.N. Magnacca; Stainback Highway, Kīpuka 3,600 ft [ 1,096 m], on Cyrtandra platyphylla, 1 Oct 2006, M06-1088, 202583, K.N. Magnacca; Tree Planting Road 4,100 ft [1,250 m], sweeping vegetation, 3 Oct 2006, M06-1109, 202586, K.N. Magnacca; Hawaii Volcanoes National Park, Ola'a Forest, Trail 1, 3,800 ft [1158 m], sweeping vegetation, 3 Oct 2006, M06-1115, 202588, K.N. Magnacca; Pu'u Huluhulu Crater 3,400 ft [1036 m], on Cyrtandra platyphylla, 4 Oct 2006, M06-1121, 202590, K.N.



**Fig. 3**. Male terminalia of *Scaptomyza cyrtandrae* Hardy, 1965 imaged in the present study in oblique posterior (**A**), posterior (**C**), and left lateral (**E**) views, in comparison to the drawings from the original species description in Hardy (1965) in posterior (**B**) and left lateral (**D**) views. Scale bar = 0.1 mm. Photo: A.S. Rampasso.

Magnacca; Hawaii Volcanoes National Park, Mauna Ulu, 9 Jan 2009, O512.2, P.M. O'Grady, G.M. Bennett, D. Crowser, E. Young, S. Bridgers; Hawaii Volcanoes National Park, Thurston Lava Tube, 9 Jan 2009, O513.1, P.M. O'Grady, G.M. Bennett, D. Crowser, E. Young, S. Bridgers.

#### Scaptomyza neocyrtandrae Burgunder, Rampasso & O'Grady, sp. nov.

(Figs. 2, 5)

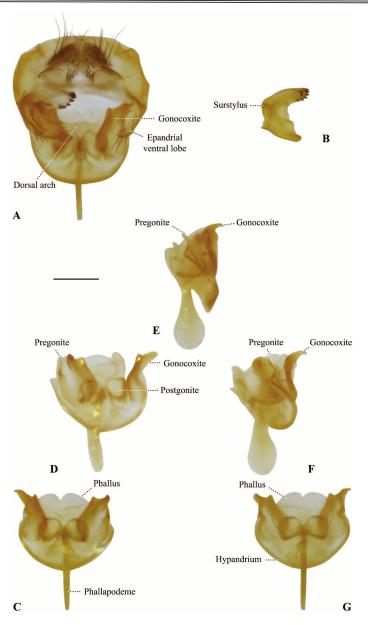
lsid:zoobank.org:act:223B8B21-4381-4FA9-9A19-EC60107AD887

**Diagnosis.** This species fits in the complex characterized by having four rows of acrostichal setae, a yellow body and two pairs of dorsocentral setae. It differs from its closest sibling species, *S. cyrtandrae*, by having distinctly different male terminalia (Fig. 3).

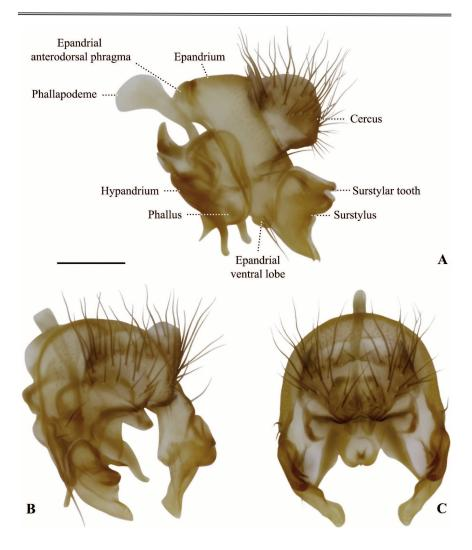
Description. Male. Head. Pedicel and first flagellomere yellow-brown. Arista with two dorsal and no ventral branches in addition to terminal fork. Terminal fork deep, about 1/2-2/3 as long as basal segment of arista. Two small inner branches present at base of arista. Vertex, ocellar triangle and from brown. Anterior reclinate inserted posterolaterally to proclinate and short, about 1/4-1/5 length of proclinate. Proclinate orbital about 3/4 length of posterior reclinate. Ocellar and vertical setae strong, as least as long as posterior reclinate. Gena yellow to yellow-brown. Vibrissae strong. Subvibrissal setae minute, less than 1/5 length of vibrissae. Face, mouthparts and palps yellow to yellow-brown. Palps with three long subapical setae, longest on ventromedial surface, remaining palpal setae subequal, inserted on dorsolateral and dorsomedial surfaces. Shorter palpal setae 2/3 length of ventromedial seta. Thorax. Scutum with central yellow stripe roughly defined by medial pair of acrostichal setae. Remainder of scutum diffusely light brown; light brown coloration interrupted at transverse suture, on anterior margin of postpronotum, and along margin with pleurae. Scutellum is uniform light brown. Two pairs of dorsocentral setae present. Acrostichal setae in 4 regular rows when counted between anterior dorsocentral setae. Basal scutellar setae parallel; apical scutellar setae cruciate. Pleura light yellow. One postpronotal seta present. Anterior katepisternal seta approximately 3/4 length of posterior katepisternal seta. Legs. Pale yellow to white. Wings. Hyaline without distinct pattern. Abdomen. Light yellow, tinged with light brown on dorsal margin. Male terminalia. Epandrium microtrichose, with an anterodorsal phragma and neither posterior nor ventral lobes. Cercus rounded in lateral view, connected to epandrium by membranous tissue, setose in the dorsal and in the posteroventral regions. Surstylus strongly developed, with three posterior projections. The dorsal projection is digitate and bears a single surstylar tooth at the apex; the medial is broadened, whereas the ventral projection is apically narrowed in lateral view. Hypandrium shorter than epandrium. Phallus expanded and somewhat rectangular shaped in lateral view, with a narrowed projection on the posterodorsal region. Phallapodeme is about the same length as the phallus, laterally flattened and the anterior portion is expanded.

Female fits with the male in all characters except coloration. Frons light brown on anterior margin. Fronto-orbital plates, vertex, gena, and posterior margin of frons dark brown. Median yellow stripe and yellow areas on postpronotum, pleural margin and transverse suture reduced; remainder of scutum dark brown. Pleura with distinct yellow-brown tinges. Abdomen dark brown dorsally, with diffuse yellow white coloration on lateral margin. Measurements. N=1 $\bigcirc$ , TL=0.53 mm; WL=1.66 mm; TL/WL=0.32; CI=2.43; 4V=1.73; 5X=1.60; 4C=0.93; M=0.53. N=1 $\bigcirc$ , TL=0.56; WL=1.44; TL/WL=0.39; CI=2.25; 4V=1.50; 5X=2.0; 4C=1.0; M=0.50.

Distribution. Hawaiian Islands: Maui.



**Fig. 4**. Male terminalia of *Scaptomyza cyrtandrae* Hardy, 1965 in posterior view, with the left surstylus disarticulated (**A**), disarticulated left lateral surstylus in anterior view, and hypandrium and associated sclerites in posterior (**C**), oblique posterior (**D**), left lateral (**E**), oblique anterior (**F**), and anterior (**G**) views. Scale bar = 0.1 mm. Photo: A.S. Rampasso.



**Fig. 5.** Male terminalia of *Scaptomyza neocyrtandrae* Burgunder, Rampasso and O'Grady sp. nov. in left lateral (A), oblique posterior (B), and posterior (C) views. Scale bar = 0.1 mm. Photo: A.S. Rampasso.

**Ecology.** This species is associated with native *Cyrtandra* spp. as both feeding and breeding sites.

**Types.** The holotype male and allotype female are deposited in BPBM. **Maui:** Waikamoi Forest Reserve, Carson Trail, 3,600 ft [1097 m], 6 Aug 2005, O305.2, 205635, P.M. O'Grady, G.M. Bennett. **Material Examined.** The following paratypes are placed in the BPBM, UHM, and CUIC collections.

**Maui:** 23, 39, Waikamoi Forest Preserve, Heed Trail, 3,600 ft [1097 m], 4 Aug 2005, O301.G, 201368, P.M. O'Grady, G.M. Bennett, C. Hayashi, J.E. Gatesy; 53, 99, same collection as holotype and allotype; 23, 19, Waikamoi Forest Preserve, Heed Trail, 3,600 ft [1,097 m], 31 Jul 2007, O389, 200798, P.M. O'Grady, K. N. Magnacca, R.T. Lapoint, G.M. Bennett; 33, 19, Waikamoi Forest Reserve, Carson Trail, 3,600 ft [1,097 m], 6 Aug 2007, O406.8, P.M. O'Grady, K.N. Magnacca, R.T. Lapoint, G.M. Bennett; 13, Waikamoi Forest Reserve, Haiku Uka Flume Road, 31 Jul 2007, KNM07-0494, K.N. Magnacca.

**Etymology.** Named for its close relationship with *S. cyrtandrae*.

### DISCUSSION

*Scaptomyza cyrtandrae* and *S. neocyrtandrae* are associated with the plant genus *Cyrtandra*, a member of the African violet family (Gesneriaceae). This is a large, complex plant group endemic to the Hawaiian Islands, leading Wagner *et al.* (1999) to describe it as being characterized by "kaleidoscopic polymorphism" within a single small geographic area and rampant hybridization among species. Species numbers in the group have ranged from around 30 in the early revisions (Clarke 1883; Rock 1917, 1918, 1919a,b) to over 250 in St. John's work (*e.g.*, St. John & Takeuchi 1988). Wagner *et al.* (1999) recognized a total of 53 endemic species in six sections, and proposed 4-6 independent colonization events for the Hawaiian flora. However, recent phylogenetic studies (Clark *et al.* 2009; Cronk *et al.* 2005; Kleinkopf *et al.* 2019) suggest that the Hawaiian taxa are the sister clade to the rest of the Pacific species, and was the result of a single ancestral colonization event. Some recent work on endemic *Cyrtandra* suggest that the island of Hawaii was colonized multiple times and that *C. platyphylla* populations on the islands of Hawaii and Maui are quite distinct (Johnson *et al.* 2019).

The two species treated here are pale yellow and can be found on the hirsute undersides of *Cyrtandra* leaves as adults, larvae and pupae. Hardy (1965) reported the larvae of *S. cyrtandrae* were "rather sluggish and apparently feed on exudate from the hairs on the undersides of the leaves. The larvae appress their mouthparts closely to the hairs of the leaf and remain in one position for long periods of time." Both *S. cyrtandrae* and *S. neocyrtandrae* have been recorded from *C. platyphylla* (section *Crotonocalyces*) from Hawai'i and Maui, respectively. Additional research will be necessary to determine whether other *Scaptomyza* species are present, either within the section *Crotonocalyces*, or across the genus as a whole.

# **ACKNOWLEDGEMENTS**

We thank Dr. Jason Dombroskie for allowing access to the Cornell University Insect Collection imaging equipment and Loren Donovan Jones for setting up the camera. We also thank Dr. Neal Evenhuis and an anonymous reviewer for their helpful comments on this manuscript. This paper was supported by NSF Grant 2030129 to PMO.

## REFERENCES

- Bächli, G. 2021. Taxodros: The database of *Drosophila* taxonomy. Available from: https://www.taxodros.uzh.ch/ (Accessed 1 May 2022)
- Clark, J.R., Wagner, W.L. & Roalson, E.H. 2009. Patterns of diversification and ancestral range reconstruction in the southeast asian-pacific angiosperm lineage *Cyrtandra* (Gesneriaceae). *Molecular Phylogenetics and Evolution* **53**: 982–994. https://doi.org/10.1016/j.ympev.2009.092

- Clarke, C.B. 1883. Cyrtandreae (Gesnaracearum tribus). *Monographiae Phanerogamarum* **5**: 1–303.
- Cronk, Q.C.B., Kiehn, M., Wagner, W.L. & Smith, J.F. 2005. Evolution of Cyrtandra (Gesneriaceae) in the Pacific Ocean: The origin of a supertramp clade. American Journal of Botany 92: 1017–1024. https://doi.org/10.3732/ajb.92.6.1017
- Cumming, J.M. & Wood, D.M. 2009. Chapter 2. Adult morphology and terminology, pp. 9–50. *In*: Brown, B.V., Borkent, B.V., Cumming, J.M., Wood, D.M., Woodley, N.E. & Zumbado, M.A. (Eds.), *Manual of Central American Diptera*. Volume 1. NRC Research Press, Ottawa, Ontario, Canada.
- Cumming, J.M. & Wood, D.M. 2017. Adult morphology and terminology, pp. 89–113. *In*: Kirk-Spriggs, A.H. & Sinclair, B.J. (Eds.), *Manual of Afrotropical Diptera*. Volume 1. Introductory chapters and keys to Diptera families. Suricata 4. South African National Biodiversity Institute, Pretoria.
- **Evenhuis, N.L.** 2021. The insect and spider collections of the world website. Available from: http://hbs.bishopmuseum.org/codens/ (Accessed 21 September 2021)
- Finet, C., Kassner, V.A., Carvalho, A.B., Chung, H., Day, J.P., Day, S., Delaney, E.K., De Ré, F.C., Dufour, H.D., Dupim, E., Izumitani, H.F., Gautério, T.B., Justen, J., Katoh, T., Kopp, A., Koshikawa, S., Longdon, B., Loreto, E.L., Nunes, M.D.S., Raja, K.K.B., Rebeiz, M., Ritchie, M.G., Saakyan, G., Sneddon, T., Teramoto, M., Tyukmaeva, V., Vanderlinde, T., Wey, E.E., Werner, T., Williams, T.M., Robe, L.J., Toda, M.J. & Marlétaz, F. 2021 DrosoPhyla: Resources for drosophilid phylogeny and systematics. *Genome Biology and Evolution* 13. https://doi.org/10.1093/gbe/evab179
- Hardy, D.E. 1965. Diptera: Cyclorrhapha II, Series Schizophora, Section Acalypteratae I. Family Drosophilidae. Insects of Hawaii. Hardy, D.E. (Ed.). University of Hawaii Press, Honolulu. 814 pp.
- Hardy, D.E., Kaneshiro, K.Y., Val, F.C. & O'Grady, P.M. 2001. Review of the *halea-kalae* species group of Hawaiian *Drosophila* (Diptera: Drosophilidae). *Bishop Museum Bulletin in Entomology* 9, viii + 88 pp.
- Hardy, J. 1849. Note on remedies for the turnip-fly amongst the ancients, and on the turnip-fly of New Holland, with notice of a new genus and species of Diptera. *History of the Berwickshire Naturalist's Club* 2: 359–362.
- Katoh, T., Izumitani, H.F., Yamashita, S. & Watada, M. 2017. Multiple origins of Hawaiian drosophilids: phylogeography of *Scaptomyza* Hardy (Diptera: Drosophilidae). *Entomological Science* 20: 33–44. https://doi.org/https://doi.org/10.1111/ens.12222
- Kleinkopf, J.A., Roberts, W.R., Wagner, W.L. & Roalson, E.H. 2019. Diversification of Hawaiian *Cyrtandra* (Gesneriaceae) under the influence of incomplete lineage sorting and hybridization. *Journal of Systematics and Evolution* 57: 561–578. https://doi.org/10.1111/jse.12519
- Lapoint, R.T., O'Grady, P.M. & Whiteman, N.K. 2013. Diversification and dispersal of the Hawaiian Drosophilidae: the evolution of *Scaptomyza*. *Molecular Phylogenetics and Evolution* 69: 95–108.
- Magnacca, K.N., Foote, D. & O'Grady, P.M. 2008. A review of the endemic Hawaiian Drosophilidae and their host plants. *Zootaxa* 1728: 1–58.

- Magnacca, K.N. & O'Grady, P.M. 2008. New combinations in Hawaiian Drosophila and Scaptomyza (Diptera: Drosophilidae). Zootaxa 1926: 53–60. https://www.mapress.com/zootaxa/2008/f/z01926p060f.pdf
- O'Grady, P., Bonacum, J., DeSalle, R. & Val, F. do 2003. The placement of *Engiscaptomyza*, *Grimshawomyia*, and *Titanochaeta*, three clades of endemic Hawaiian Drosophilidae (Diptera). *Zootaxa* **159**: 1–16.
- O'Grady, P.M. & DeSalle, R. 2008. Out of Hawaii: The origin and biogeography of the genus *Scaptomyza* (Diptera: Drosophilidae). *Biology Letters* 4(2). https://doi.org/10.1098/rsbl.2007.0575
- O'Grady, P. & DeSalle, R. 2018a. Hawaiian *Drosophila* as an evolutionary model clade: days of future past. *Bioessays* 40: 1700246. https://doi.org/ 10.1002/bies.201700246
- O'Grady, P.M. & DeSalle, R. 2018b. Phylogeny of the Genus *Drosophila*. *Genetics* 209: 1–25.

https://doi.org/10.1534/genetics.117.300583

- O'Grady, P.M., Lapoint, R.T., Bonacum, J., Lasola, J., Owen, E., Wu, Y. & DeSalle, R. 2011. Phylogenetic and ecological relationships of the Hawaiian *Drosophila* inferred by mitochondrial DNA analysis. *Molecular Phylogenetics and Evolution* 58. https://doi.org/10.1016/j.ympev.2010.11.022
- O'Grady, P.M., Magnacca, K.N. & Lapoint, R.T. 2010. Taxonomic relationships within the endemic Hawaiian Drosophilidae (Insecta : Diptera). *Bishop Museum Occasional Papers* **34**: 1–34.
- Rampasso, A.S. & O'Grady, P.M. 2022. Distribution and taxonomy of endemic and introduced Drosophilidae in Hawaii. *Zootaxa* 5106: 1–80.
- Rampasso, A.S. & O'Grady, P.M. 2022. Standardized terminology and visual atlas of the external morphology and terminalia for the genus *Scaptomyza* (Diptera: Drosophilidae). *Fly* 16: 37-61.

https://doi.org/10.1080/19336934.2021.1969220

- Rice, G., David, J.R., Kamimura, Y., Masly, J.P., Mcgregor, A.P., Nagy, O., Noselli, S., Nunes, M.D.S., O'Grady, P., Sánchez-Herrero, E., Siegal, M.L., Toda, M.J., Rebeiz, M., Courtier-Orgogozo, V. & Yassin, A. 2019. A standardized nomenclature and atlas of the male terminalia of *Drosophila melanogaster*. *Fly* 13: 51–64. https://doi.org/10.1080/19336934.2019.1653733
- Rock, J.F. 1917. Revision of the Hawaiian species of the genus *Cyrtandra*, section Cylindrocalyces Hillebr. *American Journal of Botany* **4**: 229–239.
- Rock, J.F. 1918. Cyrtandreae Hawaiiensis, section Crotonocalyces Hillebr. *American Journal of Botany* 5: 259–277.
- Rock, J.F. 1919a. Cyrtandreae Hawaiiensis, sections Microcalyces Hillebr. *American Journal of Botany* 6: 203–213.
- Rock, J.F. 1919b. Cyrtandreae Hawaiiensis, sections Schizocalyces Hillebr. and Chaetocalyces Hillebr. *American Journal of Botany* 6: 1–22.
- Russo, C.A.M., Mello, B., Frazão, A. & Voloch, C.M. 2013. Phylogenetic analysis and a time tree for a large drosophilid data set (Diptera: Drosophilidae). *Zoological Journal of the Linnean Society* 169: 765–775. https://doi.org/10.1111/zoj12062

- St. John, H. & Takeuchi, W. 1988. Enlargement of Oahu Cyrtandra (Gesneriaceae). Phytologia 65: 207–215.
- Suvorov, A., Kim, B.Y., Wang, J., Armstrong, E.E., Peede, D., D'Agostino, E.R.R., Price, D.K., Wadell, P., Lang, M., Courtier-Orgogozo, V., David, J.R., Petrov, D., Matute, D.R., Schrider, D.R. & Comeault, A.A. 2021. Widespread introgression across a phylogeny of 155 *Drosophila* genomes. *bioRxiv*, 2020.12.14.422758. https://doi.org/10.1101/2020.12.14.422758
- **Throckmorton, L.H.** 1966. The relationships of the endemic Hawaiian Drosophilidae. *University of Texas Publications* 6615, 335–396.
- Vilela, C.R. & Prieto, D. 2018. A new Costa Rican species of *Drosophila* visiting inflorescences of the hemi-epiphytic climber *Monstera lentii* (Araceae). *Revista Brasileira de Entomologia* 62: 225–231.
- Wagner, W.L., Herbst, D.R. & Sohmer, S.H. 1999. Manual of the flowering plants of Hawai'i. Vols. 1 and 2. Revised edition. University of Hawai'i Press and Bishop Museum Press, Honolulu.
- Wheeler, M.R. 1981. The Drosophilidae: a taxonomic overview. *The Genetics and Biology of Drosophila* **3a**: 1–97.
- Wheeler, M.R. 1986 Additions to the catalog of the world's Drosophilidae. *The Genetics and Biology of Drosophila* **3e**: 395–409.
- Yassin, A. 2013. Phylogenetic classification of the Drosophilidae Rondani (Diptera): the role of morphology in the postgenomic era. *Systematic Entomology* 38: 349–364. https://doi.org/10.1111/j.1365-3113.2012.00665.x